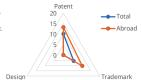


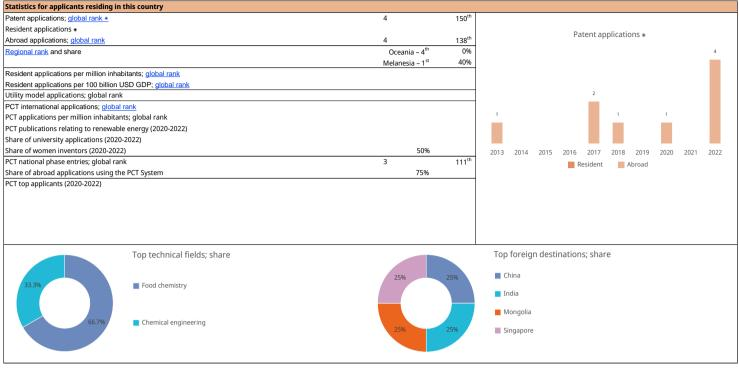
Fiji

Rankings are delineated on a scale of 0 to 100, designating first place as 100, last place as 0, and 50 indicating the midpoint.



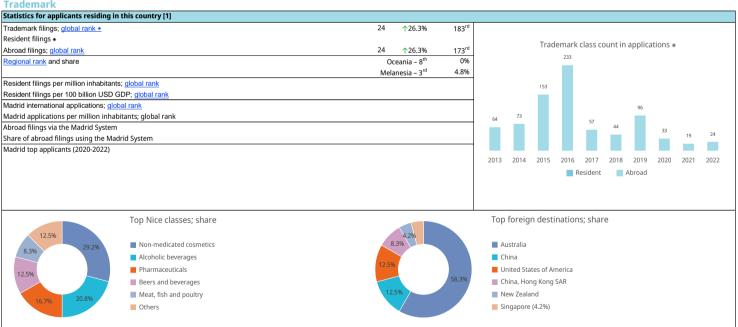
▶ WIPO IP Statistics Data Center





| Statistics for the IP office | | |
|--|---|--|
| Total applications; global rank * | Country of origin of non-resident applications; share | |
| Resident; share | | |
| Non-resident; share | | |
| Patent Grants | | |
| Patents in force; global rank | | |
| National IP office - applications per examiner | | |
| National IP office - grant delay in months | | |

Trademark



| Statistics for the IP office [1] | | | |
|--|--|--|--|
| Total filings; global rank * | Country of origin of non-resident filings; share | | |
| Resident; share | | | |
| Non-resident; share | | | |
| Number of Classes Specified in Trademark Registrations | | | |
| Trademarks in force; global rank | | | |
| National IP office - applications per examiner | | | |
| National IP office - registration delay in days | | | |

Industrial design

| illustrial design | | | |
|--|---|-------------------|---|
| Statistics for applicants residing in this country [2] | | | |
| Designs in applications; global rank * | | | |
| Resident filings * | | | Design count in applications * |
| Abroad filings; global rank | 0 | 146 th | Design count in applications * |
| Regional rank and share | | | |
| | | | |
| Resident filings per million inhabitants; global rank | | | |
| Resident filings per 100 billion USD GDP; global rank | | | |
| Hague international filings; global rank | | | |
| Abroad filings via the Hague System | | | |
| Share of abroad filings using the Hague System | | | |
| Hague top applicants (2020-2022) | | | |
| | | | |
| | | | 2013 2014 2015 2016 2017 2018 2019 2020 2021 2022 |
| | | | Resident Abroad |
| | | | |
| | | | |
| Top Locarno classes; share | | | Top foreign destinations; share |
| 100 2000110 0000009 511010 | | | |
| | | | |
| | | | |
| | | | |
| | | | |
| | | | |
| | | | |
| | | | |
| | | | |
| | | | |
| Statistics for the IP office [2] | | | |
| statistics for the Ir office [Z] | | | |

| Resident; share |
|--|
| Non-resident; share |
| Number of Designs in Industrial Design Registrations |
| Industrial designs in force; global rank |
| National IP office - applications per examiner |
| National IP office - registration delay in days |

Country of origin of non-resident filings; share

Geographical indications

Total filings; global rank *

| Geographical indications in force by product category | Geographical indications in force by legal means | | |
|---|--|--|--|
| | | | |
| | | | |
| | | | |
| | | | |
| | | | |
| | | | |

Plant variety

| Titule variety | | | | |
|---|------------------------|--|--|--|
| Plant variety applications filed by applicants residing in this country | Plant variety in force | | | |
| Resident | National | | | |
| Abroad | | | | |
| Regional | | | | |
| | | | | |

Note

- (1) For trademarks, filings refer to the number of classes specified in applications.
- (2) For industrial designs, filings refer to number of designs contained in applications.
- (3) Statistics are produced regardless of whether the home office of the applicants supplied statistics or not. An asterisk symbol indicates that the home IP office did not supply statistics.
- (4) Statistics relating to "technical fields" are extracted from the Patstat database and are based on the publication date.
- (5) The indicator "resident applications per million population" is available for countries with a polulation greater than one million. The "indicator per GDP" is available for countries whose total GDP exceeds 10 billion US Dollar.
- (6) Shares of the top foreign destinations are based on absolute count of applications, that is, one application filed at a regional office is counted as one application niled at the European Union Intellectual Property Office or the Patent Office of the Cooperation Council for the Arab States of the Gulf is multiplied by the corresponding number of member states. One application filed at the European Patent Office or the African Regional Intellectual Property Organization is counted as one application abroad if the applicant does not reside in a respective member state, or as one resident application and one application abroad if the applicant resides in a respective member state.
- (8) Percentage with a plus or minus symbol indicates the percentage change from the previous year.
- (9) Both national and regional data are used to establish the list of countries relating to non-resident filings.

Source: WIPO statistics database; last updated: 12/2023