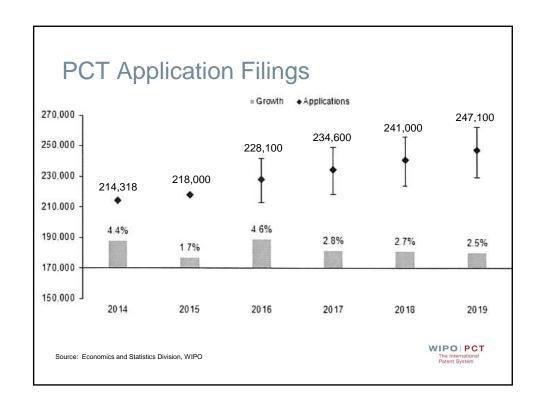
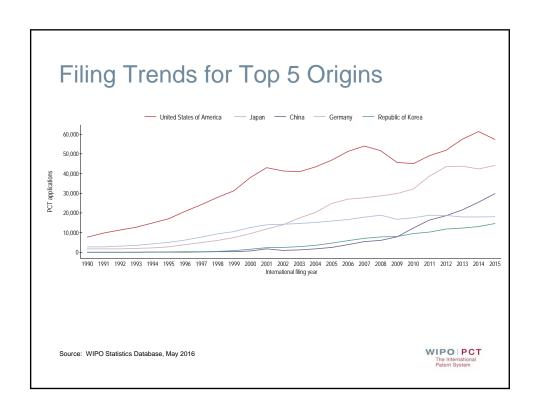


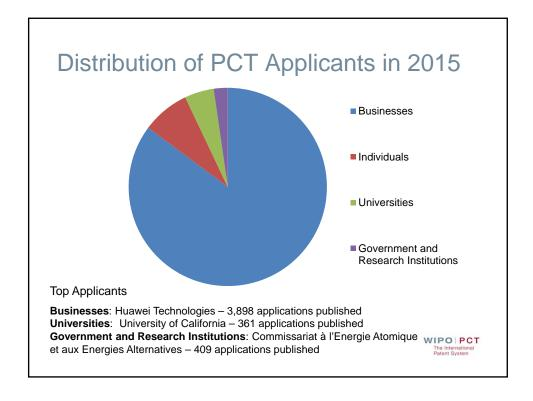
Outline

- PCT Application Filings
- PCT National Phase Entries
- Receiving Offices
- International Authorities

WIPO | PCT
The International
Patent System







Main Fields of Technology in 2015

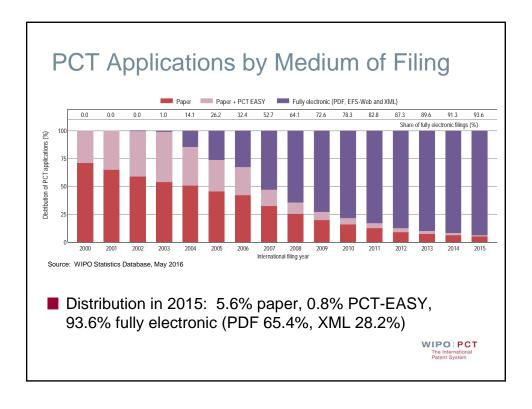
- Main Fields of Technology by Percentage of Total
 - Computer Technology
 - ___
 - Digital Communication
- 16,385 applications (8.2%) 16,047 applications (8.0%)
- Electrical Machinery
- 14,612 applications (7.3%)

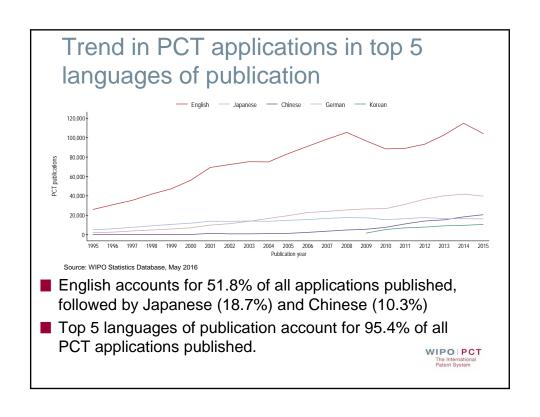
- Largest increases:
 - Other consumer goods: +9.6%
 - Textile and paper machines: +5.0%
 - Other special machines:
 - +4.2%

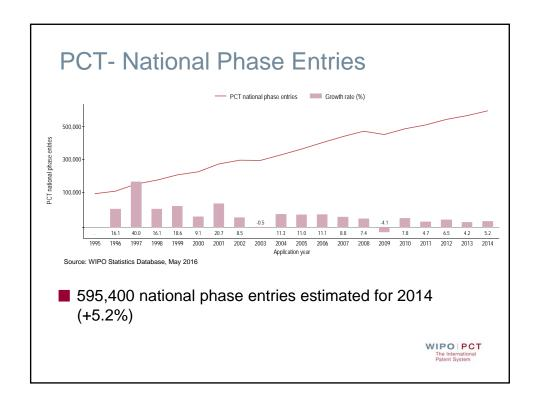
Source: WIPO Statistics Database, May 2016

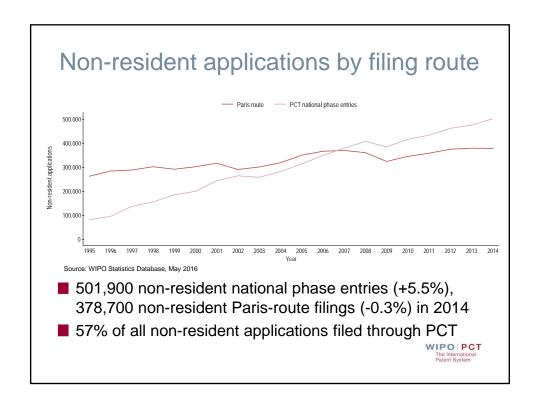
- Largest decreases:
 - Microstructural and nanotechnology: -13.3%
 - Telecommunications:
 - -10.8%
 - Semiconductors: -10.6%

WIPO | PCT
The International
Patent System

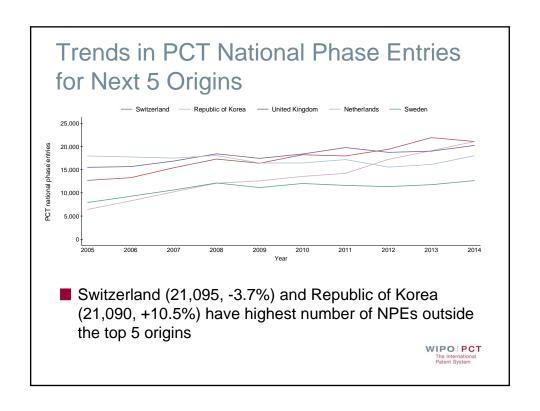


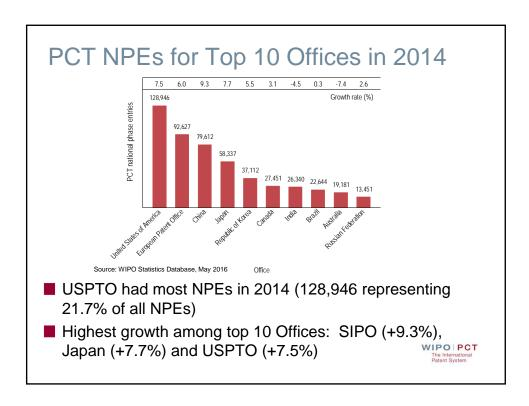


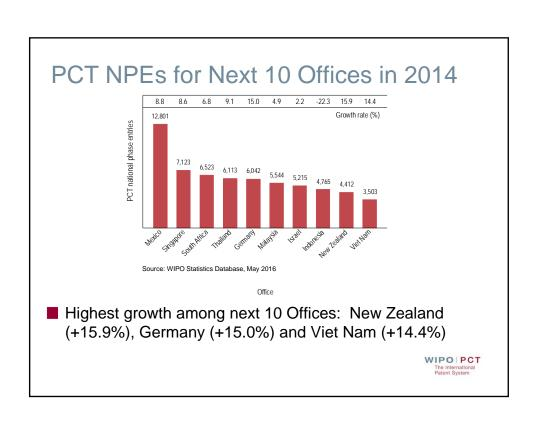


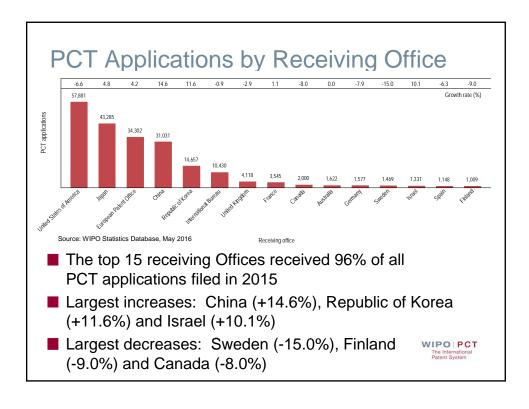


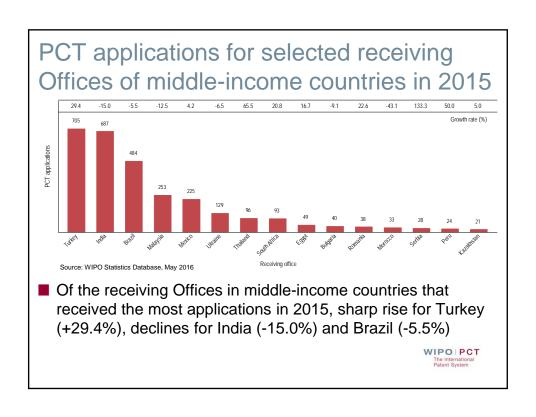
Trends in PCT National Phase Entries for Top 5 Origins — United States of America — Japan — Germany — France — China 150,000100,000100,000100,0002

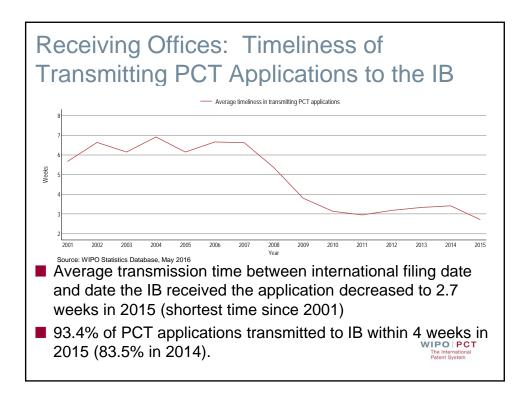







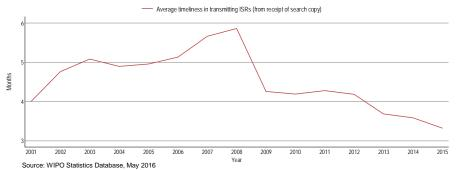








Average Timeliness in transmitting ISRs to the IB from Date of Receipt of Search Copy



- Average timeliness in transmitting ISRs to the IB was 3.3 months shortest time since 2001
- 76.3% of PCT applications transmitted to IB within 3 months from date of receipt of search copy (67% in 2014)
- 79.8% of all ISRs issued within 16 months of priority The International date (77.7% in 2014)

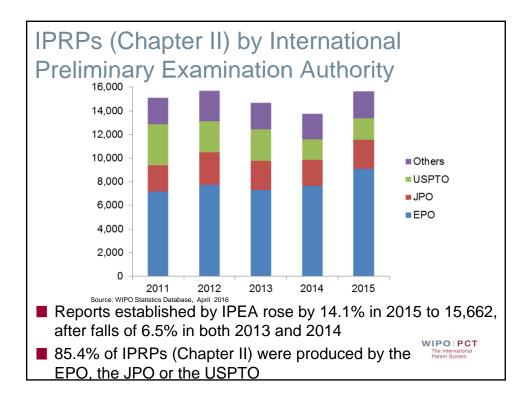
Distribution of Supplementary International Search Requests

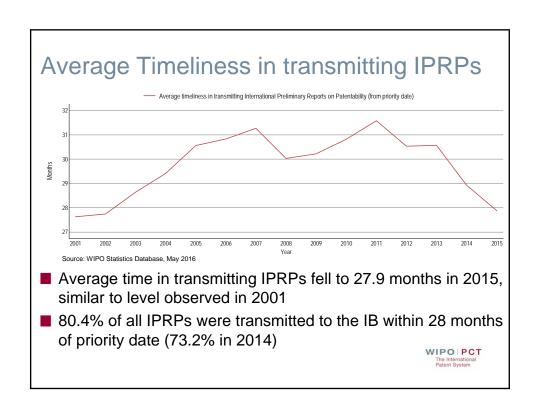
	Year				
Supplementary international searching authority	2011	2012	2013	2014	2015
Austria	1	2	2	2	2
European Patent Office	7	21	30	61	40
Finland		1			
Nordic Patent Institute		3			
Russian Federation	31	19	32	46	22
Sweden	2		3		
Total	41	46	67	109	64

Source: WIPO Statistics Database, May 2016

- Supplementary International Search Requests fell by 41% to 64 in 2015 compared to 2014
- The EPO and Rospatent accounted for 96.8% of requests for supplementary international search in 2015

 WIPO IPCT
 The international plant of System Policy System Policy





Further information:

2016 PCT Yearly Review

The International Patent System WIPO Publication No. 901E/2016

WIPO IP Statistics Data Center

http://www.wipo.int/ipstats/en/

Patent Prosecution Highway Portal Site

http://www.jpo.go/jp/ppph-portal/index.htm

