

### **PCT – Statistics**

Meeting of International Authorities Twenty-First Session Tel Aviv, February 11 to 13, 2014

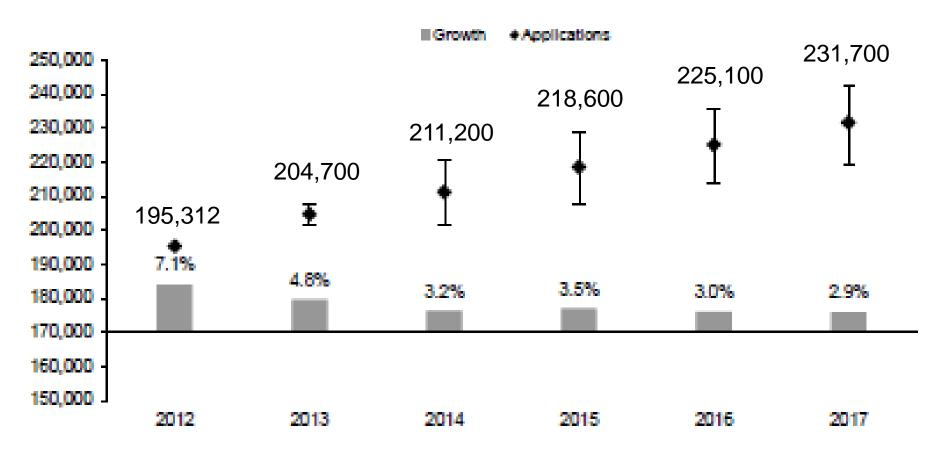
## Outline

- 1) International Applications Filed
  - 1) Overall Trends and Forecasts
  - 2) Medium of Filing
  - 3) Languages
- 2) National Phase Entries
- 3) International Authorities
  - 1) International Search
  - 2) Supplementary International Search
  - 3) International Preliminary Examination
- 4) PCT Patent Prosecution Highway



## **Application Filings and Forecast**

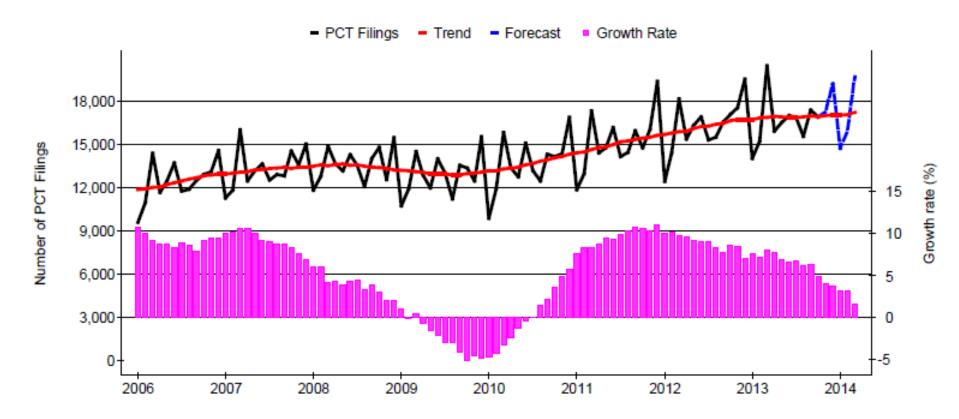
PCT Application Forecast



Source: Economics and Statistics Division, WIPO

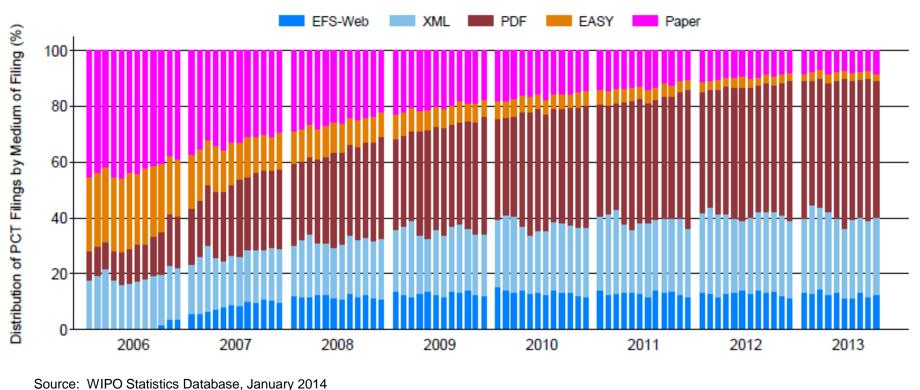
WORLD INTELLECTUAL PROPERTY ORGANIZATION

## Monthly Trends in Applications Filed



Source: PCT Monthly Statistics Report, January 2014

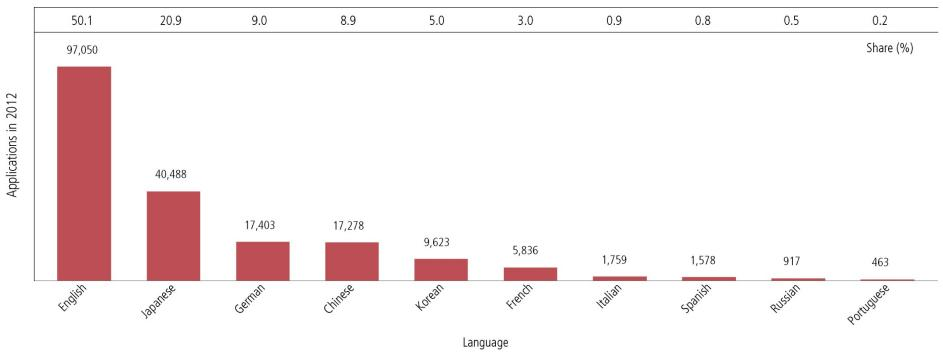
## Medium of Filing



Source. WIFO Statistics Database, Salidary 2014

For 2013, 7.6% paper, 2.8% PCT-EASY, 49.0% PDF, 27.9% XML, 12.6% EFS-web

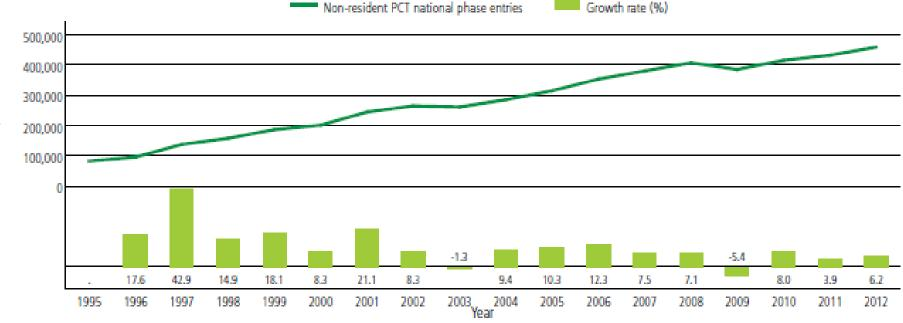
## Top 10 Filing Languages in 2012



Note: 2012 data are WIPO estimates Source: WIPO Statistics Database, March 2013

Filings increased in Korean by 14.6%, in Chinese by 12.8%, in Japanese by 7.7% and in English by 4.3% compared to 2011.

## **National Phase Entries**

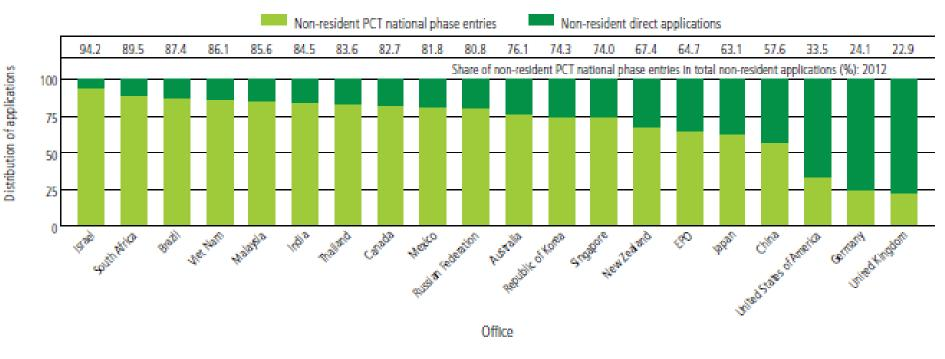


Note: Data refer to the international phase of the PCT system. Counts are based on the international application date. Source: WIPO Statistics Database, October 2013

458,800 non-resident national phase entries for 2012 (6.2% growth on 2011) 540,200 total national phase entries (resident plus non-resident) for 2012

WIPO WORLD INTELLECTUAL PROPERTY ORGANIZATION

### Share of PCT national phase entries in total nonresident filings by selected Patent Office for 2012



Source: WIPO Statistics Database, October 2013

Overall share of PCT National Phase Entries for non-resident applications around 54% in 2012.

8

### **International Authorities**

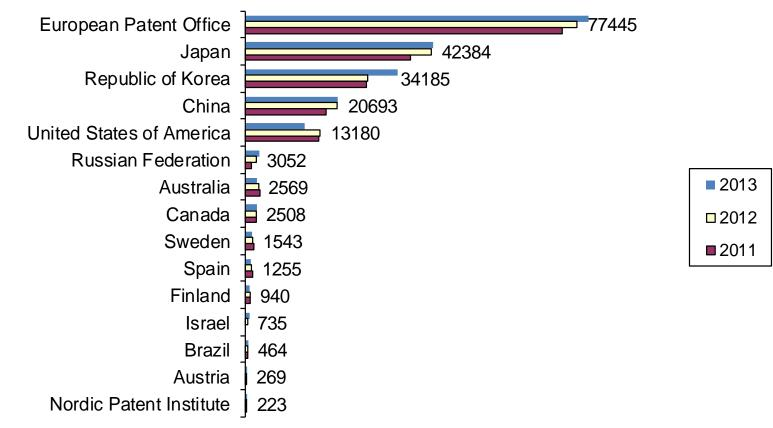
International Search Reports
 Distribution by International Authority
 Timeliness of Transmission to International Bureau

Supplementary International Search Reports

- International Preliminary Examination Reports
  Demand
  Distribution by International Authority
  - Timeliness of Transmission to International Bureau



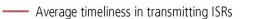
## Distribution of ISRs established by ISA

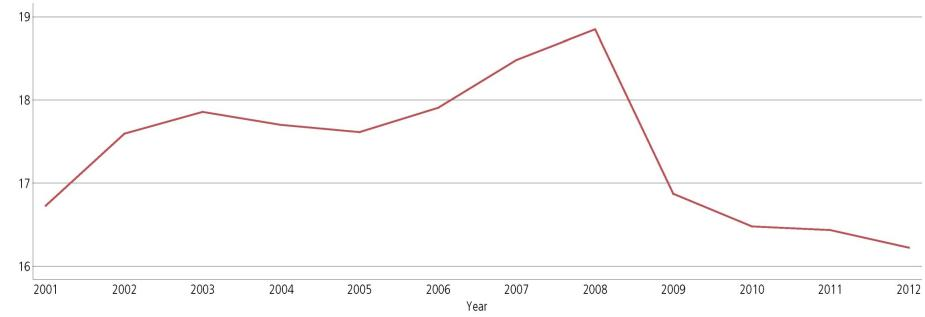


Note: 2013 data are WIPO estimates Source: WIPO Statistics Database, February 2014

Data based on international filing year of application

### Average Timeliness in Transmitting ISRs to the IB





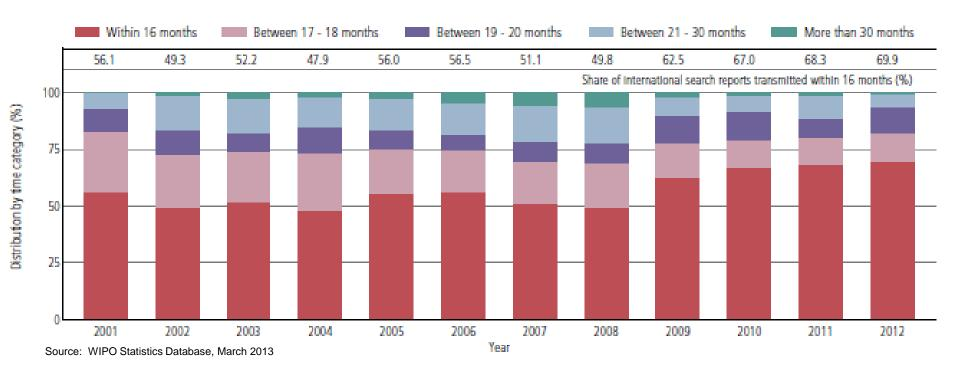
Source: WIPO Statistics Database, March 2013

- Average time between the priority date and the receipt of the ISR by the IB was 16.2 months in 2012, the shortest since 2001.
- 69.9% of ISRs were received within 17 months in 2012 [68.3% in 2011].

For 2013, 77.3% of ISRs were received within 17 months.

Months

## **Timeliness in Transmitting ISRs**



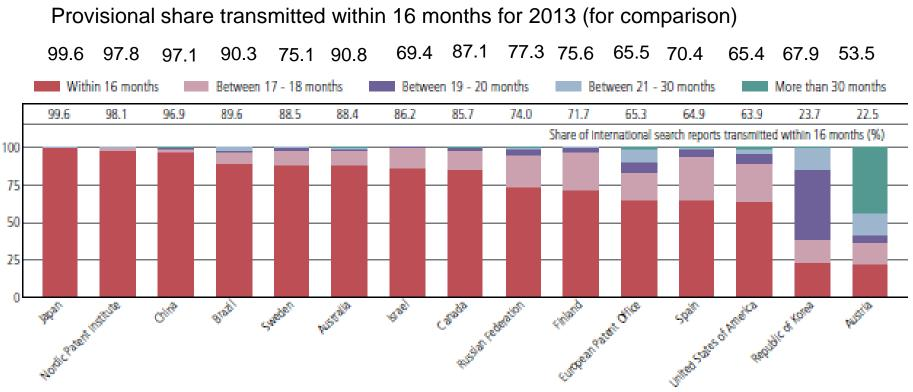
Timeliness calculated as time elapsed between priority date and date ISA transmits ISR to the International Bureau

For 2013 (provisional) (2012 in brackets): <17 months 77.3% (69.9%), 17-18 months 13.6% (12.6%), 19-20 months 4.5% (11.0%), 21-30 months 3.8% (5.7%), >31 months 0.7% (0.7%)

INTELLECTUAL PROPERTY

ORGANIZATION

## Timeliness in Transmitting ISRs by ISA in 2012

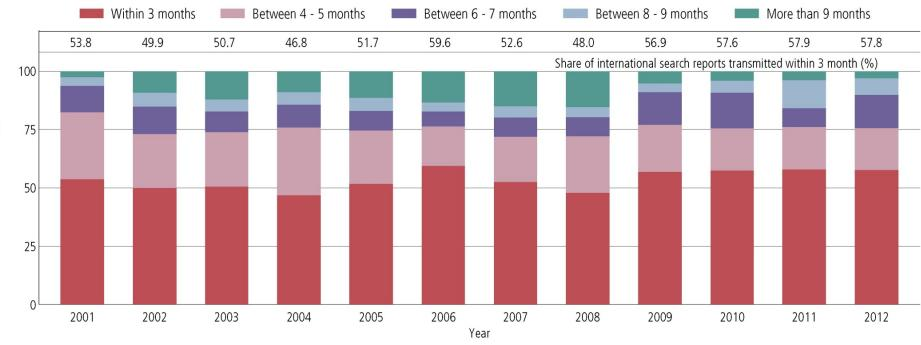


Distribution by time category (%)

Source: WIPO Statistics Database, March 2013

Timeliness calculated as time elapsed between priority date and date ISA transmits ISR to the International Bureau

# Overall Timeliness in transmitting ISRs to the IB measured from Date of Receipt of Search Copy



Source: WIPO Statistics Database, March 2013

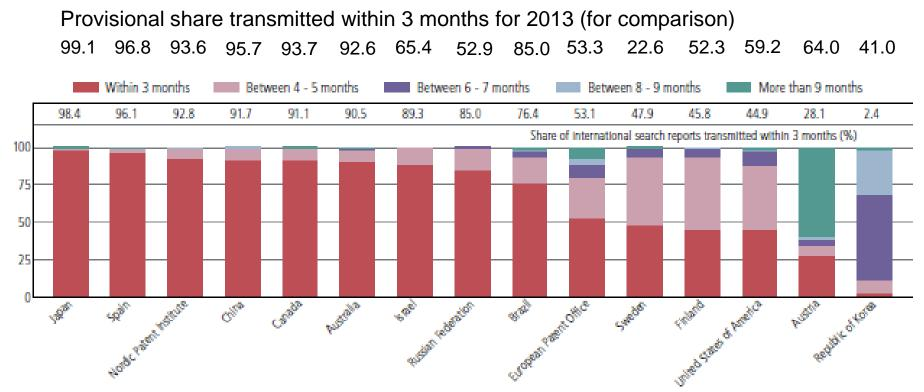
Excludes cases where the time limit of 9 months from the priority date applies

For 2013 (2012 in brackets): <4 months 65.9% (57.8%), 4-5 months 22.7% (17.9%), 6-7 months 7.0% (14.3%), 8-9 months 1.5% (6.9%), >9 months 2.9% (3.1%)

INTELLECTUAL PROPERTY

ORGANIZATION

### Timeliness in transmitting ISRs to the IB measured from Date of Receipt of Search Copy by Authority for 2012



Source: WIPO Statistics Database, March 2013



WIPO WORLD INTELLECTUAL PROPERTY ORGANIZATION

## **Distribution of SIS Requests**

Supplementary International Searching Authority Year	2010	2011	2012	2013
Total	41	41	46	61
Austria		1	2	1
European Patent Office	3	7	21	27
Finland			1	
Nordic Patent Institute	1		3	
Russian Federation	35	31	19	32
Sweden	2	2		1

WORLD INTELLECTUAL PROPERTY ORGANIZATION

### **International Preliminary Examination Demands**

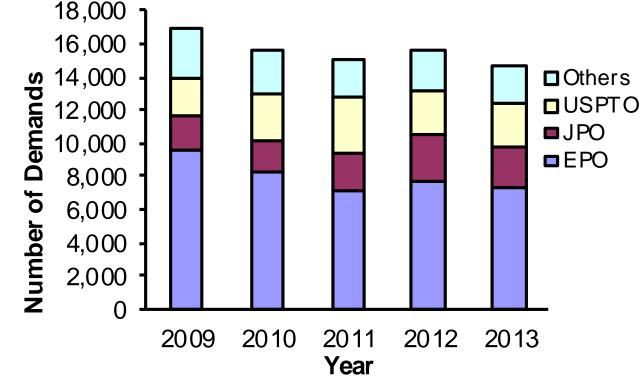
IPEA_Name	2007	2008	2009	2010	2011	2012	2013	2013
Year / Quarter	-	-	-	-	-	-	to date	to date
Total	19,523	18,134	15,264	13,907	13,741	14,212	10,013	%
Australia	872	865	789	745	780	753	499	5.0
Austria	100	103	68	36	17	14	14	0.1
Brazil				7	38	43	29	0.3
Canada	413	480	290	272	270	254	192	1.9
China	384	416	303	362	421	472	294	2.9
European Patent Office	10,586	9,861	8,592	7,918	7,393	7,760	5,852	58.4
Finland	151	154	144	123	125	106	61	0.6
Israel						1	16	0.2
Japan	2,555	2,122	2,152	2,121	2,446	2,661	1,732	17.3
Nordic Patent Institute			26	40	40	44	23	0.2
Republic of Korea	511	358	340	271	223	299	184	1.8
Russian Federation	121	97	66	76	83	117	62	0.6
Spain	125	107	142	123	120	84	65	0.6
Sweden	666	620	468	353	343	331	167	1.7
United States of America	3,039	2,951	1,884	1,460	1,440	1,272	822	8.2

2013 to date covers January to September 2013

17 Source: WIPO Statistics Database, January 2014



### **International Preliminary Examination Reports**

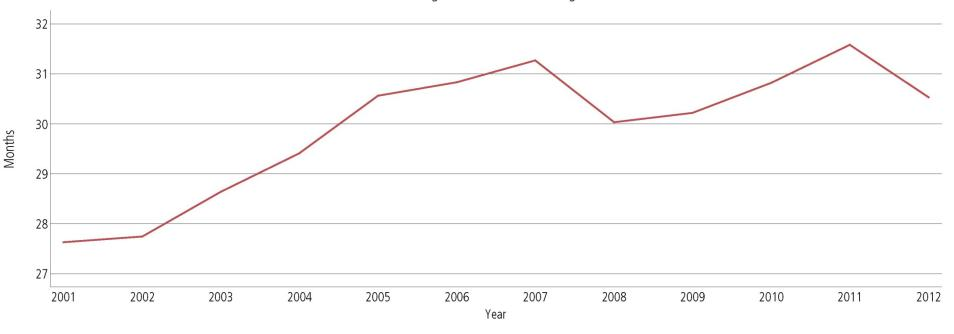


Source: WIPO Statistics Database, February 2014 Data for 2013 are provisional

For 2013, 49.8% of IPRPs (Chapter II) were produced by the EPO, 18.0% by the USPTO, 16.7% by the JPO, and 15.5% by other International Authorities.

## Average Timeliness in Transmitting IPRPs

Average timeliness in transmitting IPRPs



Source: WIPO Statistics Database, March 2013

Average time taken to transmit IPRPs increased from 27.6 months in 2001 to 30.5 months in 2012. 68.4% of IPRPs transmitted within 28 months (72.8% for 2013 - provisional).

## **Timeliness in Transmitting IPRPs**



Source: WIPO Statistics Database, March 2013

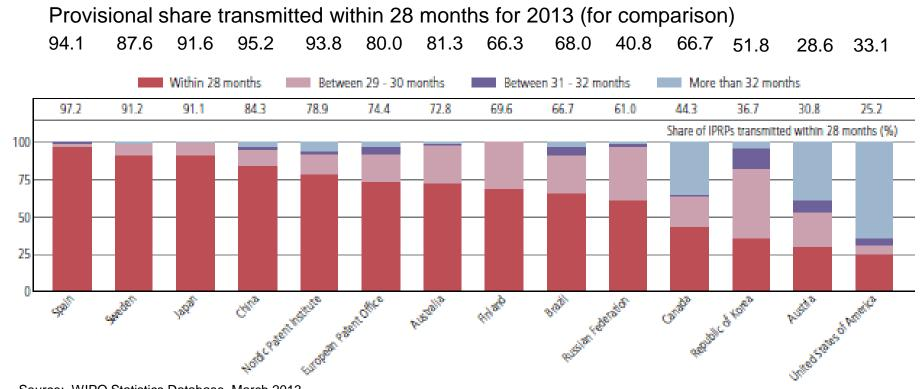
Timeliness calculated as time elapsed between priority date and date on which International Bureau receives IPRP form the IPEA.

Provisional for 2013 (2012 in brackets): <29 months 72.8% (68.4%), 29-30 months 12.6% (15.1%), 31-32 months 2.7% (3.6%), >32 months 11.9% (12.9%)

INTELLECTUAL PROPERTY

ORGANIZATION

### Timeliness in Transmitting IPRPs by IPEA in 2012



Source: WIPO Statistics Database, March 2013

Timeliness calculated as time elapsed between priority date and date on which International Bureau receives IPRP form the IPEA.



# PCT-Patent Prosecution Highway

	Office of Filing																								
		JP	US	ي KR	CA	A ¥	DK	<mark>}</mark> ≣ EP	FI	RU	AT	e ES		PT	SE	* =	NO	CN	IS	PH	cz	PL	<b>P</b> EA	ID	Total
	JP	2004	1314	198	-	-	0	475	0	0	-	1	6	0	5	0	0	519	0	17	-	0	0	0	4539
	US	23	352	34	6	15	0	48	0	11	0	1	-	0	0	0	0	26	0	1	0	-	-	-	517
	KR	32	2531	79	-	-	-	-	-	-	0	-	-	-	-	-	-	364	-	-	-	-	-	-	3006
ſ	<b>∳</b> CA	-	9	-	123	-	-	-	-	-	-	-	-	-	-	-	-	-	-	-	-	-	-	-	132
	¥K AU	-	257	-	-	27	-	-	-	-	-	-	-	-	-	-	-	-	-	-	-	-	-	-	284
2	<mark>∦</mark> ≣ EP	639	2017	-	-	-	-	-	-	-	-	-	-	-	-	-	-	-	-	-	-	-	-	-	2656
	FI	0	50	-	-	-	-	-	-	1	0	0	-	-	-	0	-	0	-	-	-	-	-	-	51
	RU	0	35	-	-	-	0	-	0	-	-	0	-	-	-	-	-	5	-	-	-	-	-	-	40
	AT	-	25	0	-	-	-	-	0	-	-	-	-	-	-	-	-	-	-	-	-	-	-	-	25
	e ES	2	9	-	-	-	-	-	0	1	-	-	1	0	-	-	-	-	-	-	-	-	-	-	13
	SE	18	94	-	-	-	-	-	-	-	-	-	-	-	1	-	-	-	-	-	-	-	-	-	113
	⇒ IL	0	6	-	-	-	0	-	0	-	-	-	-	-	-	-	-	-	-	-	-	-	-	-	6
	(Contraction of the second sec	7	63	-	-	-	-	-	-	-	-	-	-	-	-	-	-	-	-	-	-	-	-	-	70
	CN	27	386	7	-	-	0	-	0	2	0	-	0	-	-	-	-	-	-	-	-	-	-	-	422
	Total	2752		318	129	42	0	523	0	15	0	2	7	0	6	0	0	914	0	18	0	0	0	0	11874

ISA/IPEA

\* As of the end of Jun 2013

Source: Patent Prosecution Highway Portal Site

<sup>22</sup> 11,874 PCT-PPH requests until end June 2013
 28,600 standard PPH requests in same period

WORLD INTELLECTUAL PROPERTY ORGANIZATION Further information:

#### 2013 PCT Yearly Review The International Patent System WIPO Publication No:901E/2013

**2013 World Intellectual Property Indicators** WIPO Publication No:941E/2013

### **Statistics on the PCT System**

http://www.wipo.int/ipstats/en/statistics/pct/

### **Patent Prosecution Highway Portal Site**

http://www.jpo.go.jp/ppph-portal/index.htm

