

WO/PBC/30/10 ORIGINAL: ENGLISH DATE: JUNE 17, 2019

## **Program and Budget Committee**

Thirtieth Session Geneva, July 8 to 12, 2019

## PROPOSED PROGRAM AND BUDGET FOR THE 2020/21 BIENNIUM

prepared by the Secretariat

- 1. The attached version of the Proposed Program and Budget for the 2020/21 Biennium is submitted to the present session of the Program and Budget Committee (PBC) pursuant to the discussions and recommendations of the 29<sup>th</sup> session of the PBC.
- 2. At that session, the PBC completed a comprehensive first review by Strategic Goal of the draft proposed Program and Budget for the 2020/21 biennium, and:
  - (i) Agreed to the modifications proposed by Member States to Program Implementation Strategies, Risks and Mitigation Actions, Results Frameworks, Resource Explanations and Tables, Cross-Program Collaboration charts, and SDG references in Programs 1, 2, 3, 8, 9, 15, 16, 19, 20, 21, 23, 28 and 30;
  - (ii) Requested the Secretariat to issue a revised version of the draft proposed Program and Budget for the 2020/21 biennium based on (i);
  - (iii) Took note that the personnel costs for 2020/21 would be updated in the revised version of the draft proposed Program and Budget for the 2020/21 biennium to reflect the impact of the changes to the salary scale for Professional and higher categories with effect from January 1, 2019 and the new scale of pensionable remuneration for staff in the Professional and higher categories which came into effect on February 1, 2019 (impact amounts to approximately 3 million Swiss francs);
- 3. The attached Proposed Program and Budget for 2020/21 has been revised in accordance with the decisions referenced above and is being submitted to the present session of the PBC for its consideration.

- 4. The following decision paragraph is proposed.
- 5. The Program and Budget Committee recommended to the Assemblies of the Member States of WIPO and of the Unions, each as far as it is concerned, the approval of the proposed Program and Budget for the 2020/21 Biennium (document WO/PBC/30/10).

[Proposed Program and Budget for the 2020/21 Biennium follows]

# **World Intellectual Property Organization**

Proposed Program and Budget for the 2020/21 Biennium

# **CONTENTS**

FOF	REWORD BY THE	DIRECTOR GENERAL	5
l.	FINANCIAL ANI	D RESULTS OVERVIEW	7
II.	PROGRAM NAF	RRATIVES BY STRATEGIC GOAL	26
	Strategic Goal I	BALANCED EVOLUTION OF THE INTERNATIONAL NORMATIVE FRAMEWO	
	PROGRAM 1	Patent Law	
	PROGRAM 2	Trademarks, Industrial Designs and Geographical Indications	
	PROGRAM 3	Copyright and Related Rights	
	PROGRAM 4	Traditional Knowledge, Traditional Cultural Expressions, and Genetic Resources.	
	Strategic Goal II	PROVISION OF PREMIER GLOBAL IP SERVICES	43
	PROGRAM 5	The PCT System	
	PROGRAM 6	Madrid System	
	PROGRAM 31	The Hague System	53
	PROGRAM 32	Lisbon System	57
	PROGRAM 7	WIPO Arbitration and Mediation Center	60
	Strategic Goal III	FACILITATING THE USE OF IP FOR DEVELOPMENT	64
	PROGRAM 8	Development Agenda Coordination	66
	PROGRAM 9	Africa, Arab, Asia and the Pacific, Latin America and the Caribbean Countries, Le	
	PROGRAM 10	Transition and Developed Countries	76
	PROGRAM 11	The WIPO Academy	81
	PROGRAM 30	SMES and Entrepreneurship Support	85
	Strategic Goal IV	COORDINATION AND DEVELOPMENT OF GLOBAL IP INFRASTRUCTURE	88
	PROGRAM 12	International Classifications and Standards	90
	PROGRAM 13	Global Databases	94
	PROGRAM 14	Services for Access to Information and Knowledge	98
	PROGRAM 15	Business Solutions for IP Offices	102
	Strategic Goal V	WORLD REFERENCE SOURCE FOR IP INFORMATION AND ANALYSIS	105
	PROGRAM 16	Economics and Statistics	106
	Strategic Goal VI	INTERNATIONAL COOPERATION ON BUILDING RESPECT FOR IP	109
	PROGRAM 17	Building respect for IP	110
	Strategic Goal VII	ADDRESSING IP IN RELATION TO GLOBAL POLICY ISSUES	114
	PROGRAM 18	IP and Global Challenges	115
	Strategic Goal VIII	A RESPONSIVE COMMUNICATIONS INTERFACE BETWEEN WIPO, ITS MEMBERS AND ALL STAKEHOLDERS	110
	PROGRAM 19	Communications	
	PROGRAM 20	External Relations, Partnerships and External Offices	
	<del></del>	, 1	

	Strategic Goal IX	EFFICIENT ADMINISTRATIVE AND FINANCIAL SUPPORT	130
	PROGRAM 21	Executive Management	132
	PROGRAM 22	Program and Resource Management	137
	PROGRAM 23	Human Resources Management and Development	141
	PROGRAM 24	General Support Services	145
	PROGRAM 25	Information and Communication Technology	149
	PROGRAM 26	Internal Oversight	152
	PROGRAM 27	Conference and Language Services	155
	PROGRAM 28	Information Assurance, Safety, and Security	158
III.	ANNEXES		161
	ANNEX I	2018/19 Budget after Transfers by Program	162
	ANNEX II	2020/21 Proposed Resources by Program	163
	ANNEX III	2020/21 Allocation of Income and Expenditure by Unions	165
	ANNEX IV	Evolution and demand for services under The PCT, Madrid and The Hague Sthe Medium Term	•
	ANNEX V	Indicators for the International Registration Systems	190
	ANNEX VI	Funds in trust resources potentially available for programming	223
	ANNEX VII	Annual budget tables for IPSAS reporting	224
	ANNEX VIII	2020/21 Budget by expected result and program	225
	ANNEX IX	2020/21 Budget by Expected Result	228
	ANNEX X	WIPO'S contribution to the Sustainable Development Goals (SDGs)	229
	ANNEX XI	WIPO organigram	230
IV.	APPENDICES		231
	APPENDIX A	Member States' Contributions	231
	APPENDIX B	Definition of sources of Income and Cost Categories	235
	APPENDIX C	Costing for Personnel	237
	APPENDIX D	Flexibility Formulas	238

# FOREWORD BY THE DIRECTOR GENERAL

It is a pleasure to present the draft Program and Budget of the Organization for the 2020/21 biennium. The Program and Budget sets out the estimated income that the Organization expects to receive in the biennium, the results that the Organization seeks to achieve in that period and the expenditure that the Organization is authorized to make to achieve those results. Together with the Capital Master Plan, a draft of which will be considered by the July meeting of the Program and Budget Committee, the Program and Budget constitutes a complete picture of the plans and aspirations of the Organization for the 2020/21 biennium and of the recurrent and capital expenditure that is proposed for achieving those plans and meeting those aspirations.

The draft budget reflects the consistent trends in the main income-generating services of the Organization, while maintaining the cautious response to those trends that has characterized budget management in recent years. Continued caution is appropriate in view of the somewhat unpredictable and volatile state of the global economy.

Income for the new biennium is estimated to rise to CHF 888.8 million, an increase of 7.1% over the estimated income of CHF 829.6 million for the 2018/19 biennium. These estimates are based on filing trends in the ten largest intellectual property offices in the world and on the predictions of the International Monetary Fund for the performance of the world economy. It is proposed that the increase in expenditure for the next biennium be contained at 4.2%, amounting to CHF 756 million. This would result in an overall surplus over the budget period of CHF 113 million.

At first glance, the projected surplus of CHF 113 million may seem to be a relatively large amount. However, several considerations need to be taken into account in evaluating the appropriateness of the projection.

The first of those considerations is the large investment needs that the Organization is facing in the areas of information technology (IT) and the maintenance of buildings. In the area of IT, the operating environments of the Organization's Global IP Systems, which are the source of 93% of the Organization's revenue, require constant upgrading and improvement in order for the Organization to continue to provide efficient and high-quality services that attract a growing participation worldwide. In addition to the improvement of the operating environments of the Patent Cooperation Treaty (PCT), the Madrid System, the Hague System and the WIPO Arbitration and Mediation Centre, the Organization is also investing in a Global IP Portal that will provide a seamless and consistent experience for users across all of our Global Systems. It may be recalled that investments in these systems translate directly into cost benefits for the users of the systems. The IT operating environments of our global systems have been instrumental in containing costs and in enabling us to pass into a new biennium, once again, without any proposed fee increases in the global systems. Other major IT projects include the migration of various systems to the Cloud, assurance of the resilience and security of all systems, the increasingly important databases managed by the Organization, IT platforms for cooperation between IP offices and for capacity-building programs and the development of artificial-intelligence-based tools to facilitate IP administration worldwide in a period of a constantly expanding volume of IP applications worldwide. In the area of buildings and premises, the Organization's policy of the life-cycle management of buildings requires constant investment that will avoid the future need for large one-off renovations and upgrades to facilities.

All these capital investment requirements are financed, pursuant to the Capital Master Plan approved by the Member States, out of the reserves of the Organization, which, in turn, are constituted from the surpluses generated by the Organization.

The second consideration that needs to be taken into account in evaluating the projected surplus is the need of the Organization for an adequate level of liquid reserves to enable it to accommodate any unexpected and sharp decline in demand in our global systems resulting from turbulence in the global economy. The current proposal therefore foresees an increase in the Organization's reserve target from 22 per cent to 25 per cent of the biennial expenditure budget.

A third consideration is the need to fund the long-term liabilities of the Organization, particularly the liability relating to after-service health insurance. While considerable progress has been made in this regard, further efforts are still required in order to reach an adequate level of funding. The surpluses provide an opportunity to address this need.

Turning to the draft program, some of the main highlights of the coming biennium include:

(i) Continued emphasis will be placed on the delivery of efficient, timely and cost-effective services under the Global IP Systems administered by the Organization, notably the PCT, the Madrid System, the Hague System and the WIPO Arbitration and Mediation Center. The new Global IP Portal, assuring a uniform customer interface across all the global systems and providing integrated financial and identity management services, will be fully launched. The Lisbon System for the international registration and protection of appellations of origin and geographical indications is expected to take a major step forward

with the entry into force of the Geneva Act of the Lisbon Agreement and the expansion of the number of Contracting Parties to the Geneva Act.

- (ii) It is proposed that a new service be provided by the Organization in the form of digital time-stamping. Our preliminary studies indicate significant demand for a trusted international entity providing this service. The service would be complementary to our existing global systems, would address emerging innovation needs in the digital environment and would provide an additional future source of revenue for the Organization.
- (iii) With the main-streaming of development that has been achieved across the Organization, a rich menu of services now exists, and will be further developed, for developing, least developed and transition countries to enable greater participation on the part of these countries in innovation and in the creative industries. These services include IT systems and platforms for IP Offices and collective management organizations, technology and innovation support centers (TISCs), legislative and institutional advice, human capacity building through the WIPO Academy, global partnerships, such as WIPO Re:Search and the Accessible Books Consortium (ABC), and appropriate technology programs taking advantage of the technological information available through the patent system.
- (iv) The flagships reports of the Organization have established solid international reputations for credible empirical analyses and surveys of intellectual property activity worldwide. These reports are the World Intellectual Property Indicators, an annual statistical survey of IP activity worldwide, the biennial World Intellectual Property Reports, which provide in-depth economic analyses of specific areas of IP and innovation policy and practice, the Global Innovation Index, which has become the leading reference in the world for bench-marking innovation capacity and performance, and the new annual series on World Technology Trends, which provides a global landscape view of a particular field of technological activity.
- (v) The contribution of the Organization to the Sustainable Development Goals (SDGs) is multiple and diverse through the many services of the Organization in favor of innovation and innovation capacity, with consequential impacts upon a range of SDGs, and through the global partnerships that have been mentioned above.
- (vi) The Secretariat will facilitate discussions between Member States in various normative areas in the most professional manner possible. Notably, we will introduce a new conference platform that will make the publication and recording of meetings more efficient and more accessible to a broader audience.
- (vii) We will continue our efforts to monitor and to manage closely program performance through integrated data systems that provide quality management information for managers, the oversight functions and the Member States.
- (viii) We plan to extend our outreach through the use of multiple communication channels, including our External Offices.
- (ix) We will continue to manage costs and human resources in an effective way, while placing emphasis on the value of gender and geographical diversity. It may be noted, in this regard, that 121 nationalities are now represented on the staff, compared to 100 nationalities ten years ago. We will also continue our emphasis on a respectful workplace in which the staff are able to work in a supportive and collegiate atmosphere and in which staff welfare is a priority.

Technological capacity, innovation and intellectual property are now major policy priorities for all countries. The environment for each of these has become more complex as a consequence. The aim of the Organization is to add concrete value in a focused manner to positive and constructive international cooperation in innovation and intellectual property.

The preparation of a draft Program and Budget is a massive and complex task. I should like to take this opportunity to thank all of my colleagues throughout the Organization for their time, effort and commitment to the preparation of this draft. Special thanks are due to the Administration and Management Sector, particularly, Ambi Sundaram, Assistant Director General, Chitra Narayanaswamy, Director (Controller), Department of Program Planning and Finance, and Maya Bachner, Director, Program Performance and Budget Division, and their teams.

Francis Gurry Director General

# I. FINANCIAL AND RESULTS OVERVIEW

- 1. This Program and Budget provides the planning for the biennium 2020/21 guided by the Medium Term Strategic Plan 2016-2021 (MTSP)¹, inputs received from Member States and the 2030 Agenda for Sustainable Development. Table 1 below provides an overview of the key financial planning parameters for 2020/21.
- 2. Income in the biennium 2020/21 is estimated at 888.8 million Swiss francs, reflecting a 7.1 per cent increase compared to the 2018/19 Approved Budget. The unit contribution value for the 2020/21 biennium has been maintained at the same level as in 2018/19.
- 3. The proposed expenditure budget for the biennium amounts to 756 million Swiss francs. After estimated International Public Sector Accounting Standards (IPSAS) adjustments on expenditure, a surplus of approximately 113 million Swiss francs is predicted at the end of the biennium.

Table 1: Budget for 2020/21 and Key Planning Parameters

(in millions of Swiss francs)

Key Parameters for 2020/21	Amounts
Income estimates for 2020/21 <sup>2</sup>	888.8
Expenditure 2020/21	
Personnel expenditure	464.4
Non-personnel expenditure	291.7
Total expenditure before IPSAS adjustments	756.1
Estimated IPSAS adjustments to expenditure <sup>3</sup>	19.5
Total expenditure after IPSAS adjustments	775.6
Operating Result	113.2

#### Income

4. Overall income in 2020/21 is projected to reach 888.8 million Swiss francs, representing an increase of 7.1 per cent compared to the 2018/19 Approved Budget and an increase of 4 per cent compared to the 2018/19 Updated Estimates.

<sup>&</sup>lt;sup>1</sup> Document A/56/10 together with the comments by Member States received thereon.

<sup>&</sup>lt;sup>2</sup> Fee income is estimated on an accrual basis. Estimated income related to Member States' contributions, the WIPO Arbitration and Mediation Center and publications as well as miscellaneous income is estimated on a cash basis with the relevant IPSAS adjustments applied.

<sup>&</sup>lt;sup>3</sup> IPSAS adjustments relate to after-service employee benefits (based on projected liabilities and benefit payments as per the Mercer actuarial report for the year ended December 31, 2018), depreciation, software amortization and capitalization.

Note: Figures in tables throughout the document may not add up due to rounding.

Table 2: Income Estimates for 2020/21

(in millions of Swiss francs)

	2018/19 Program &	gram & Updated	2020/21 Income	Difference 2020/21 vs. 2018/19 Program & Budget		Difference 2020/21 vs. 2018/19 Updated Estimates	
	Budget	Estimates	Estimates	Amount	%	Amount	%
Income on accrual basis							
Fees							
PCT	634.1	645.9	672.1	38.1	6.0%	26.3	4.1%
Madrid	140.8	155.2	162.2	21.4	15.2%	7.0	4.5%
Hague	11.3	9.9	12.0	0.6	5.5%	2.1	21.2%
Lisbon*	0.0	0.0	0.1	0.0	25.0%	0.0	25.0%
Sub-total, Fees	786.3	811.0	846.3	60.1	7.6%	35.4	4.4%
Income on a cash basis							
Contributions (unitary)	34.8	34.8	34.8	0.0	0.0%	0.0	0.0%
Arbitration	3.1	3.1	3.3	0.2	6.5%	0.2	6.5%
Publications	0.4	0.4	0.8	0.4	87.1%	0.4	87.1%
Miscellaneous Income	4.8	4.8	3.4	-1.4	-29.7%	-1.4	-29.7%
Sub-total	43.1	43.1	42.2	-0.9	-2.0%	-0.9	-2.0%
IPSAS adj. to income on a cash basis	0.3	0.3	0.3	-	-	-	-
TOTAL	829.6	854.3	888.8	59.2	7.1%	34.5	4.0%
*Details of Lisbon fee income (in thousands of Swiss francs)	40.0	40.0	50.0	10.0	25.0%	10.0	25.0%
Note:							
2018/19 P&B and 2018/19 Updated Estimates exclude la	nvestment Revenue						
2018/19 Updated Estimates and 2020/21 Estimates as a							
Investment Revenue <sup>4</sup> (in thousands of Swiss francs)	46.0	46.0	-1,687.5				

5. The share of income by source is illustrated in Chart 1 below. Fee income from the PCT, Madrid and the Hague registration systems represents 95.2 per cent of total income. PCT fee income alone represents 75.6 per cent.

18%

PCT System

Madrid System

Hague System

Contributions

Other

Chart 1: 2020/21 Income Share by Source

6. The overall evolution of income from 2002/03 to 2020/21 is presented in Chart 2 below.

<sup>&</sup>lt;sup>4</sup> Investment revenue for 2020/21 is excluded from the income estimates for the biennium due to the volatility of the expected yields on the longer-term investment portfolios (core and strategic cash). The investment revenue estimate for 2020/21 concerns the Organization's short term cash balances (operating cash) with the application of the current forecast for Swiss interest rates. The interest rate forecast assumption (3-month CHF Libor) is based on a bank consensus forecast published by Bloomberg on December 3, 2018. The level of operating cash balances is based on a rolling 3-month cash forecast.

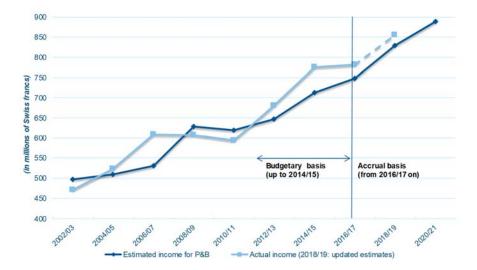


Chart 2: Evolution of Income from 2002/03 to 2020/21

## Methodology

7. Income estimates for the international registration systems, PCT, Madrid and the Hague, have been prepared on an accrual basis, the same methodology as in the 2018/19 Program and Budget. This methodology aims at better aligning budgeted income estimates and actual income reported in the annual financial statements as per IPSAS. The estimated income related to Member States' contributions, income from the WIPO Arbitration and Mediation Center and publications as well as miscellaneous income is presented on a cash basis with the relevant IPSAS adjustments applied (see Table 2, Income Estimates for 2020/21).

## **Planning Assumptions**

8. The performance forecasts for the PCT, Madrid and the Hague registration Systems have been prepared by the Chief Economist, taking into account historical filing trends and the gross domestic product forecasts contained in the World Economic Outlook (WEO), published by the International Monetary Fund (IMF). Table 3 and Annex IV present a summary as well as the details of the performance forecasts for each registration system, respectively.

Table 3: Estimated Demand for Services under the PCT, Madrid and the Hague Systems

	2018/19 Program & Budget	2018/19 Updated Estimates	2020 Estimates	2021 Estimates	2020/21 Estimates	Dif 2020/21 vs. Program &		Dit 2020/21 vs. Updated Es	
						Amount	%	Amount	%
1. PCT System									
IAs Filed	510,800	516,300	272,400	282,400	554,800	44,000	8.6%	38,500	7.5%
2. Madrid System									
Applications	114,600	123,700	66,000	68,800	134,800	20,200	17.6%	11,100	9.0%
Registrations	110,400	120,400	63,900	66,800	130,700	20,300	18.4%	10,300	8.6%
Renewals	68,190	66,239	34,796	36,124	70,920	2,730	4.0%	4,681	7.1%
3. Hague System									
Applications	13,910	11,200	7,140	7,800	14,940	1,030	7.4%	3,740	33.4%
Registrations	11,767	10,512	5,724	6,106	11,830	63	0.5%	1,318	12.5%
Renewals	6,950	6,980	3,780	4,120	7,900	950	13.7%	920	13.2%

Note: 2018/19 Updated Estimates and 2020/21 Estimates as at January 2019

- PCT fee income. The projected increase in the number of PCT fillings in 2020/21 amounts to 8.6 per cent as
  compared to the 2018/19 Approved Budget. Due to continuing uncertainties in the global economy, PCT fee
  income in the 2020/21 Proposed Budget is estimated at 672.1 million Swiss francs, 3 per cent lower than the
  projected base-case scenario, i.e. an increase of 6 per cent as compared to the 2018/19 Approved Budget.
- Madrid fee income. The number of Madrid registrations and renewals are projected to increase by 18.4 per cent and 4 per cent in 2020/21, respectively, as compared to the 2018/19 Approved Budget. These estimations are based on continued strong filing numbers expected from top filing offices. Due to continuing uncertainties in the global economy, the Madrid fee income for 2020/21 is estimated at 162.2 million Swiss francs, 3 per cent lower than the projected base-case scenario, i.e. representing an increase of 15.2 per cent as compared to the 2018/19 Approved Budget.
- The Hague fee income. The increase in the number of registrations and renewals under the Hague System is estimated at 0.5 per cent and 13.7 per cent in 2020/21, respectively, compared to the 2018/19 Approved Budget. The double-digit growth estimated for the next biennium is based on the expected accessions by China, Israel and Mexico. Due to continuing uncertainties in the global economy, the Hague fee income is estimated at 12.0 million Swiss francs, 3 per cent lower than the projected base-case scenario, i.e. representing an increase of 5.5 per cent compared to the 2018/19 Approved Budget.
- **Lisbon fee income.** The number of applications under the Lisbon System is estimated at 25 applications per year in 2020/21. The corresponding Lisbon fee income for the biennium is estimated at 50,000 Swiss francs, an increase of 25 per cent compared to the 2018/19 Approved Budget.
- Assessed contributions. Estimates for Member States' assessed contributions in 2020/21 are based on a contribution unit value of 45,579 Swiss francs<sup>5</sup>. The contribution class per country is assumed to be similar in 2020/21 to the class applied in 2018. Income from Member States' contributions is therefore estimated at 34.8 million Swiss francs in 2020/21, i.e. at the same level as the 2018/19 Program and Budget.
- Income from the WIPO Arbitration and Mediation Center. Based on the continued increasing trend of WIPO
  domain name cases since 2016, in which a record number of WIPO domain name cases were filed, income from
  the Arbitration and Mediation Center is projected at 3.3 million Swiss francs, an increase of 6.5 per cent
  compared to the 2018/19 Program and Budget.
- **Income from publications.** Income from publications is estimated at 0.8 million Swiss francs, which represents an increase of 87.1 per cent compared to the 2018/19 Program and Budget. The increase is due to the expected external uptake of WIPO's Artificial Intelligence (AI) products.
- Miscellaneous income. Miscellaneous income is projected at 3.4 million Swiss francs in 2020/21, a decrease
  of 29.7 per cent, compared to the 2018/19 Program and Budget. A projected higher income from administrative
  charges on the Funds-in-Trust is offset by higher credit card charges due to the forecasted higher transaction
  volumes in the PCT, Madrid and the Hague as well as the increased use of credit cards as a payment means
  online.

<sup>&</sup>lt;sup>5</sup> See Appendix A on Member States' Contributions

## RESULTS FRAMEWORK AND PROGRAM AND BUDGET 2020/21 INCLUDING DEVELOPMENT SHARE BY RESULT

(in thousands of Swiss francs)

Strategic Goal VIII: A responsive communications interface between WIPO, its member states and all stakeholders VIII.1 More effective communication to a broad VIII.2 Improved service orientation and VIII.3 Effective engagement with Member VIII.4 Open, transparent and responsive VIII.5 WIPO effectively interacts and and diverse public about intellectual property responsiveness to inquiries States interaction with non-governmental stakeholders partners with UN and other IGO processes and WIPO's role and negotiations 12,212 (-) 6,952 (-) 8,013 (-) 1,296 (-) 7,218 (-) Total SG VIII: 35,689 (-) Strategic Goal I: Strategic Goal II: Strategic Goal III: Strategic Goal IV: Strategic Goal VI: Strategic Goal VII: Strategic Goal V: Balanced Evolution of the International Provision of Premier Facilitating the Use of Coordination and Development of World Reference Source for International Cooperation on Addressing IP in Relation Normative Framework for IP Global IP Services IP for Development Global IP Infrastructure IP Information and Analysis Building Respect for IP to Global Policy Issues I.1 Enhanced cooperation among Member II.1 Wider and more effective use of the PCT III.1 National IP strategies and plans IV.1 Updated and globally accepted system of V.1 Wider and better use of WIPO IP VI.1 Progress in the international dialogue VII.1 IP-based platforms and tools for States on development of balanced System for filing international patent applications, consistent with national development international classifications and WIPO standards statistical information among WIPO Member States and relevant knowledge transfer, technology adaptation and including by developing countries and LDCs to facilitate access, use and dissemination of IP 3,012 (115) international stakeholders on Building Respect diffusion from developed to developing international normative frameworks for IP objectives 14,085 (5,037) 7,512 (7,512) information among stakeholders in the world V.2 Wider and better use of WIPO for IP, guided by Recommendation 45 of the countries, particularly least developed countries, I.2 Tailored and balanced IP legislative, II.2 Improved productivity and service quality of III.2 Enhanced human resource capacities 7,134 (432) economic analysis in policy formulation WIPO Development Agenda to address global challenges able to deal with the broad range of IV.2 Enhanced access to, and use of, IP 1.641 (790) 5,671 (5,671) regulatory and policy frameworks PCT operations 191,707 (-) VI.2 Systematic, effective and transparent 10,311 (9,044) requirements for the effective use of IP for information by IP institutions and the public to 1.3 Increased security and certainty for the II.3 Wider and more effective use of the Hague development in developing countries, LDCs promote innovation and creativity cooperation and coordination between the work protection of State emblems and names and System, including by developing countries and and countries with economies in transition 20.748 (10.546) of WIPO and national and international emblems of International Intergovernmental 38,491 (38,491) IV.3 Broad geographical coverage of the content organizations in the field of Building Respect for Organizations 6,024 (2,829) III.3 Mainstreaming of the DA and use of WIPO Global IP Databases 740 (-) II.4 Improved productivity and service quality of recommendations in the work of WIPO 2,315 (1,275) 1,042 (-) I.4 Growing interest in WIPO as a forum for 3,734 (3,734) IV.4 Enhanced technical and knowledge the Hague operations analysis of issues in relation to the international III.4 Strengthened cooperation arrangements infrastructure for IP Offices and other IP 8,882 (-) protection of patents, utility models, layout II.5 Wider and more effective use of the Madrid with institutions in developing countries, LDCs institutions leading to better services (cheaper, 10 REQUALITES designs (topographies) of integrated circuits System, including by developing countries and and countries in transition tailored to their faster, higher quality) to their stakeholders and **4**€} and confidential information better outcome of IP administration 9,228 (8,871) 323 (-) 15,210 (8,274) 18,398 (17,514) III.6 Increased capacity of SMEs, universities II.6 Improved productivity and service quality of Madrid operations and research institutions to successfully use **&** 48,666 (-) IP to support innovation II.7 International and domestic intellectual 6,322 (6,322) property disputes are increasingly prevented or resolved through WIPO mediation, arbitration and other alternative dispute resolution methods 5,524 (891) II.8 Effective intellectual property protection in the gTLDs and the ccTLDs 7,998 (137) II.9 Wider and more effective use of the Lisbon System, including by developing countries and LDCs II.10 Improved productivity and service quality of Lisbon operations Total SG I: 25,458 (14,081) Total SG II: 315,287 (20,651) Total SG III: 65,286 (64,929) Total SG IV: 48,595 (29,767) Total SG V: 7,405 (1,004) Total SG VI: 2,683 (790) Total SG VII: 5,671 (5,671) Contributing to: Strategic Goal IX: Efficient administrative and financial support structure to enable WIPO to deliver its programs IX.1 Effective, efficient, quality and customer- IX.2 An agile and smooth functioning Secretariat IX.3 An enabling working environment IX.4 An environmentally and socially responsible IX.5 Improved accountability, organizational oriented support services both to internal Organization in which WIPO staff, delegates, learning, value for money, stewardship, with a well managed and appropriately skilled supported by an effective regulatory workforce which is effectively delivering results internal control and corporate governance clients and to external stakeholders framework and appropriate channels to visitors and information and physical assets are address staff concerns safe and secure through assistance from effective and independent oversight 162.737 (-) 39.667 (-) 2,876 (-) 23,214 (-) 6.842 (-) Total SG IX: 235,336 (-) Total proposed budget 2020/21: 756,088

(Total development share: 136.893)

- The proposed budget by result does not include the proposed budget for unallocated of 14,679 million Swiss francs. The total proposed budget 2020/21 includes unallocated. - Development share: Expenditure is qualified as "development expenditure" in line with the revised definition of development expenditure detailed in document A/55/4.

- The figures for Development Share include Development Agenda project resources.

- Figures might not add up to the total budget due to rounding.

- Sustainable Development Goals (SDGs): WIPO's contribution to the SDGs is presented in Annex X of this document.

## Results and Resources

- 9. The proposed Program and Budget for the biennium 2020/21 continues to ensure that the Organization's resources are deployed towards the achievement of results that are of highest priority to the Organization. The total proposed expenditure for the 2020/21 biennium amounts to 756 million Swiss francs, representing an increase of 30.2 million Swiss francs or 4.2 per cent over the 2018/19 Approved Budget of 725.9 million Swiss francs. This should be seen in the context of a projected increase in income of 7.1 per cent compared to the 2018/19 Approved Budget.
- 10. The Organization requires continued capital investments in the areas of premises, safety and security, and ICT initiatives in order to ensure that its products and services remain fit-for-purpose. The 10-year Capital Master Plan (CMP), outlining the major premises as well as safety and security-related capital investments required, presented to Member States in 2017<sup>6</sup>, has been updated. In addition, the first phase of several high priority ICT projects to strengthen the business operations of the international registration systems and the integration and resilience of WIPO's major IT systems, approved by the WIPO Assemblies in 2017, is well into implementation and will require the consideration of their second implementation phases. A new CMP proposal for implementation in the 2020/21 biennium, based on the updated 10-year CMP and the status of implementation of ongoing ICT projects, proposed to be financed from the Reserves in line with the Revised WIPO Policy related to Reserves, will be submitted to the 30th session of the PBC in July 2019.
- 11. The Results Framework Chart sets out the 38 organizational Expected Results for the 2020/21 biennium, providing the mandate for the Programs contributing to these results. The WIPO Development Agenda (DA), Gender Equality (SDG 5), Reduced Equalities (SDG 10) and Partnerships (SDG 17) are cross-cutting issues across all Strategic Goals. The Chart also provides the results-based view of the budget for the biennium 2020/21 and the development share of resources for each result. A breakdown of the extra-budgetary resources potentially available for programming under each Program is reflected in the Program narratives and in Annex VI.
- 12. The 2020/21 Proposed Budget by Program and by cost category is summarized in Tables 4 and 5 below. The Program structure remains the same as in the biennium 2018/19. The comparison of the 2020/21 Proposed Budget by Program with the 2018/19 Approved Budget and Budget after Transfers<sup>7</sup> is provided in Annex I. Annex III contains the 2020/21 allocation of income and expenditure by Union.
- 13. Income estimates for the biennium 2020/21 for the international registration systems have been prepared on an accrual basis. The estimated income related to Member States' contributions, income from the WIPO Arbitration and Mediation Center and publications as well as miscellaneous income is estimated on a cash basis with the relevant IPSAS adjustment applied. The expenditure budget is prepared on a modified accrual basis in accordance with the Organization's Financial Regulations and Rules. The IPSAS requirement for annual reporting in the Organization's financial statements also requires the Organization to present its budget on an annual basis. For this purpose, annual budget figures are provided for both income and expenditure in Annex VII of this document.

<sup>6</sup> WO/PBC/27/9

<sup>&</sup>lt;sup>7</sup> As at February 1, 2019

Table 4. 2020/21 Proposed Budget by Program

(in thousands of Swiss francs)

		2020/21 Proposed Budget			
	Programs	Personnel Resources	Non-Personnel Resources	Total	
1	Patent Law	4,197	1,825	6,022	
2	Trademarks, Industrial Designs and Geographical Indications	3,845	1,430	5,275	
3	Copyright and Related Rights	9,521	7,410	16,931	
4	Traditional Knowledge, Traditional Cultural Expressions and Genetic Resources	4,525	2,594	7,119	
5	The PCT System	129,629	89,253	218,882	
6	Madrid System	41,823	19,701	61,524	
7	WIPO Arbitration and Mediation Center	9,001	3,640	12,641	
8	Development Agenda Coordination	2,221	1,470	3,691	
9	Africa, Arab, Asia and the Pacific, Latin America and the Caribbean Countries, Least Developed Countries	20,234	8,588	28,823	
10	Transition and Developed Countries	6,764	1,998	8,762	
11	The WIPO Academy	7,084	6,070	13,153	
12	International Classifications and Standards	5,389	1,745	7,134	
13	Global Databases	8,208	2,434	10,642	
14	Services for Access to Information and Knowledge	6,206	1,420	7,626	
15	Business Solutions for IP Offices	7,937	6,473	14,411	
16	Economics and Statistics	6,205	1,200	7,405	
17	Building Respect for IP	3,688	941	4,629	
18	IP and Global Challenges	4,027	838	4,865	
19	Communications	13,736	2,664	16,400	
20	External Relations, Partnerships and External Offices	10,751	4,468	15,220	
21	Executive Management	21,157	5,105	26,262	
22	Program and Resource Management	24,884	15,015	39,898	
23	Human Resources Management and Development	22,436	5,614	28,050	
24	General Support Services	17,008	22,783	39,791	
25	Information and Communication Technology	13,856	36,174	50,030	
26	Internal Oversight	4,186	835	5,022	
27	Conference and Language Services	26,269	9,656	35,925	
28	Information Assurance, Safety and Security	5,442	19,188	24,630	
30	SMEs and Entrepreneurship Support	4,637	1,741	6,378	
31	The Hague System	10,300	2,598	12,898	
32	Lisbon System	1,160	211	1,371	
	Unallocated	8,079	6,600	14,679	
	GRAND TOTAL	464,406	291,682	756,088	

## Key Priorities in the Biennium 2020/21 and Associated Budget Impact

- 14. The increase in personnel costs for 2020/21 has been contained to 4.4 million Swiss francs, or 1 percent, compared to the 2018/19 Approved Budget (see Table 5). The total number of posts has increased from 1,205 to 1,209, as a result of the creation of four new flexibility posts following the application of the Madrid Union Budget Flexibility Formula in 2019.
- 15. The increase in non-personnel resources in 2020/21 amounts to 25.8 million Swiss francs, or 9.7 per cent, compared to the 2018/19 Approved Budget. Anticipated savings are baselined in the budget estimates duly taking into account cost efficiencies, changes in business models, automation and investment decisions.
- 16. Outlined below are the main focus areas and high-level implementation strategies in the biennium 2020/21 by Strategic Goal with associated planning assumptions and impact on the 2020/21 Proposed Budget as compared to the 2018/19 Approved Budget.

### Development of a Balanced International Normative Framework for IP

- Facilitate enhanced cooperation and agreement among Member States on the further development of a balanced international normative framework for IP based on the decisions by Member States.
- Continue to encourage accession to and implementation of WIPO treaties, in particular the Beijing Treaty, the Marrakesh Treaty, the WIPO Internet Treaties, the Singapore Treaty and the Patent Law Treaty.
- Provide legislative and policy advice duly taking into account the priorities and special needs of beneficiary
  countries, the balanced rights and obligations that are inherent to the IP system, and the differing levels of
  Member States' development.
- Develop WIPO's systematic approach in the area of the judicial administration of IP through the WIPO Judicial Institute; support the efficient and effective judicial administration of IP in Member States, aligned with national legal traditions, and economic and social circumstances.

Program	Planning assumptions	Impact on budget
	A provision of 3 million Swiss francs has been included in Conferences should Member States decide to convene the "Unallocated".	the budget for the possibility of three Diplomatic nem in the biennium 2020/21. The provision is reflected in
Program 1 (Patent Law)	Up to four sessions of the Standing Committee on the Law of Patents (SCP)	Additional non-personnel resources of 187,000 Swiss francs
	Increased demand for legislative advice, strengthening of the Inventor's Assistance Program (IAP) and patent drafting accreditation program	Two additional temporary positions and additional non-personnel resources of 240,000 Swiss francs.
Program 2 (Trademarks, Industrial Designs and Geographical Indications)	Up to four sessions of the Standing Committee on the Law of Trademarks, Industrial Designs and Geographical Indications (SCT)	Additional non-personnel resources of 235,000 Swiss francs
	Increased demand for legislative advice	Additional non-personnel resources of 100,000 Swiss francs.
Program 3 (Copyright and Related Rights)	Up to four sessions of the Standing Committee on Copyright and Related Rights (SCCR)	No budgetary impact (same assumption as in 2018/19)
	Enhanced focus on the promotion, in particular of the Beijing and Marrakesh treaties	Additional non-personnel resources of 250,000 Swiss francs
Program 4 (Traditional Knowledge, Traditional Cultural Expressions and Genetic Resources)	Up to four sessions of the Intergovernmental Committee on Intellectual Property and Genetic Resources, Traditional Knowledge and Folklore (IGC)	No budgetary impact (same assumption as in 2018/19)
Program 21 (Executive Management)	Creation of a program dedicated to the judicial administration of IP	Two additional posts and one temporary position as well as additional non-personnel resources of 1 million Swiss francs.

Note: Comparisons are against the 2018/19 Approved Budget

## **International Registration Systems**

- Ensure a more widespread and better use of the services provided by WIPO's global registration systems, in
  particular the PCT, Madrid and the Hague Systems, being the main foundation for the Organization's long-term
  financial sustainability.
- Continue meeting the challenges of the changing geographical composition of demand for such services, including the associated language skill requirements, and of the rapidly expanding membership of the Madrid and the Hague Systems.
- Amplify efforts to enhance operational efficiency of the registration systems moving towards a fully electronic, integrated and secure ICT environment for the PCT, Madrid and the Hague that enhances interaction with external stakeholders, end users and IP Offices.

Program	Planning assumptions	Impact on budget
Program 5 (PCT)	8.6% increase in applications	Additional non-personnel resources of 8.2 million Swiss francs for the PCT System
Program 6 (Madrid System)	18.4% and 4% increase in registrations and renewals respectively	Four additional flexibility posts and additional non- personnel resources of 3.4 million Swiss francs for the Madrid System
Program 31 (The Hague System)	0.5% and 13.7% increase in registrations and renewals respectively; support for the Hague IT Platform	Four additional posts and additional non-personnel resources of 0.2 million Swiss francs
Program 7 (AMC)	Increased workload related to domain name and IP ADR cases	Two additional posts and one temporary position as well as additional non-personnel resources of 458,000 Swiss francs

Note: Comparisons are against the 2018/19 Approved Budget

## **Facilitating the Use of IP for Development**

- Further strengthen the implementation of WIPO's development-oriented activities guided by WIPO DA
  Recommendations and the 2030 Agenda for Sustainable Development; coordinate WIPO's developmentoriented, demand-driven and transparent technical assistance taking into consideration the distinctiveness and
  priorities of Member States, particularly Least Developed Countries (LDCs), and the specificities of their
  geographical regions; continue strengthening the utilization of Appropriate Technologies in line with the Istanbul
  Programme of Action; ensure that professional development and DL courses are current and relevant to
  Member States' needs and priorities.
- Strengthen WIPO's contribution to SDG 9: Industry, Innovation and Infrastructure, through the strengthening of IP legal frameworks, WIPO's international registration systems, databases and platforms, analysis and statistics, partnerships and capacity building<sup>8</sup>.

Program	Planning assumptions	Impact on budget			
Across all Programs	The total development share in 2020/21 amounts to 136 million Swiss francs or 18.1 %				
Program 2 (Trademarks, Industrial Designs and Geographical Indications)	Implementation of the DA project: IP, Tourism and Gastronomy in Peru	Additional resources of 355,000 Swiss francs			
Program 3 (Copyright and Related Rights)	Implementation of the DA project: Pilot Project on Copyright and the Distribution of Content in the Digital Environment	Additional resources of 359,000 Swiss francs			
Program 8 (Development Agenda Coordination)	Implementation of the DA project: Enhancing the use of IP in the Software Sector in African Countries (Kenya)	Additional resources of 261,000 Swiss francs			
Program 9 (Africa, Arab, Asia and the Pacific, Latin America and the Caribbean, LDCs)	Strengthening the utilization of appropriate technologies in LDCs in line with the Istanbul Programme of Action	Additional non-personnel resources of 100,000 Swiss francs			
Program 10 (Transition and Developed Countries)	Enhanced capacity building in transition countries	Additional non-personnel resources of 100,000 Swiss francs			
Program 11 (The WIPO Academy)	Strengthening of DL courses and the Joint Masters Programs in IP with partner institutions	Additional non-personnel resources of 748,000 Swiss francs			
Program 14 (Services for Access to Information & Knowledge)	Finalization of the DA project: IP Management and Transfer of Technology	Resources amounting to 75,000 Swiss francs			
Program 17 (Building Respect for IP)	Strengthening capacity building and technical assistance on building respect for IP	One additional post and additional non-personnel of 100,000 Swiss francs			
Program 30 (SMEs and Entrepreneurship Support)	Enhanced capacity building for SMEs	One additional post and additional non-personnel resources of 50,000 Swiss francs			
	Implementation of the DA project: Increasing the Role of Women in Innovation and Entrepreneurship	Additional resources of 130,000 Swiss francs			

Note: Comparisons are against the 2018/19 Approved Budget

<sup>&</sup>lt;sup>8</sup> A mapping of the SDGs to which WIPO contributes is included in Annex X.

#### Global IP Infrastructure

- Continue enhancing access to, and use of, IP information by IP institutions and the public to promote innovation and creativity.
- Further improve the International Patent Classification (IPC), the Nice, Locarno and Vienna Classification systems; support the implementation of WIPO Standards through the implementation of IT support tools such as the software for ST.26 (presentation of nucleotide and amino acid sequence listings).
- Continue expanding the geographical coverage of WIPO Global Databases (PATENTSCOPE, Global Brand Database and Global Design Database); develop and further refine the WIPO Global Database search tools; reinforce artificial intelligence (AI) initiatives.
- Further develop the WIPO IP Office Suite of applications (IPAS, WIPO File, WIPO Publish), ensuring that it
  meets the needs of IP Offices at different levels of maturity in developing, transition and least developed
  countries.

Program	Planning assumptions	Impact on budget
Program 3 (Copyright and Related Rights)	Further development of IT tools to enable right holders in the management of their rights	Additional non-personnel resources of 450,000 Swiss francs
Program 12 (International Classifications and Standards)	Implementation strategies described in the Program narrative	No change in resources for Program as compared to 2018/19
Program 13 (Global Databases)	Expansion of the geographical coverage of WIPO Global Databases; reinforcement of Al initiatives	Two additional posts
Program 14 (Services for Access to Information & Knowledge)	Support to the increasing number of TISC networks; preparation of the WIPO Technology Trends (WITT)	One additional post and additional non-personnel resources of 449,500 Swiss francs
Program 15 (Business Solutions for IP Offices)	Implementation strategies described in the Program narrative	No change in resources for Program as compared to 2018/19

Note: Comparisons are against the 2018/19 Approved Budget

## World Reference Source for IP Information and Analysis

Continue to expand the geographical and thematic coverage of IP statistics, including statistics on the creative
economy; continue to benchmark innovation performance by enriching and co-publishing the Global Innovation
Index (GII); provide in-depth analysis on the role the IP system plays in the global economy by publishing
thematic World Intellectual Property Reports.

Program	Planning assumptions	Impact on budget
Program 16 (Economics and Statistics)	Enhanced statistical reporting and economic research in relation to the creative economy and the GII	One additional post and additional non-personnel resources of 30,000 Swiss francs

Note: Comparisons are against the 2018/19 Approved Budget

### **Building Respect for IP**

Continue fostering the sharing of national experiences on legal and regulatory enforcement frameworks as well
as prevention activities that account for the socio-economic interests in building respect for IP.

Program	Planning assumptions	Impact on budget
Program 17 (Building Respect for IP)	2 sessions of the Advisory Committee on Enforcement (ACE)	No budgetary impact (same assumption as in 2018/19)

Note: Comparisons are against the 2018/19 Approved Budget

#### Addressing IP in Relation to Global Policy Issues

- Promote the Accessible Books Consortium (ABC) and the development of the ABC Global Book Service as the
  premier global entity for bringing books to people who are print disabled.
- Further develop and sustain the two multi-stakeholder platforms (WIPO Re:Search and WIPO GREEN) that facilitate effective collaborative networks and technology and knowledge transfer relevant to global health and

climate change, with a particular emphasis on increasing collaborations and partnerships that facilitate the global connectivity of developing country innovators.

Program	Planning assumptions	Impact on budget
Program 3 (Copyright and Related Rights)	Enhanced focus on the ABC Global Book Services Platform	One additional post
Program 18 (IP and Global Challenges)	Strengthened cooperation activities under WIPO Re:Search	Additional non-personnel resources of 50,000 Swiss francs

Note: Comparisons are against the 2018/19 Approved Budget

#### **Responsive Communications Interface**

- Spread an enduring, positive narrative about WIPO's Programs, activities, flagship publications, public-private initiatives, and services; extend reach to target audiences worldwide and build engagement with WIPO; enhance WIPO's reputation and brand value and improve the brand experience of WIPO stakeholders and customers.
- Strengthen partnerships with United Nations (UN) Organizations and IGOs to support the implementation of the 2030 Development Agenda and other shared global goals; support the implementation of the Technology Facilitation Mechanism, in particular through the WIPO Coordination Office to the United Nations in New York, as a member of the Inter-Agency Team on Science, Technology and Innovation for the SDGs; strengthen engagement with NGOs.
- Ensure that the five long-established External Offices (the WIPO Brazil Office, the WIPO Office in China, the WIPO
  Japan Office, the WIPO Singapore Office and the WIPO Office in the Russian Federation) and the newly established
  External Office in Algeria form a seamless extension of the Organization in the field and are fully integrated into the
  Organization's functioning; facilitate the establishment of the new WIPO Office in Nigeria and any additional new
  External Offices, in accordance with the decision of the Member States.

Program	Planning assumptions	Impact on budget			
	A provision of 1.6 million Swiss francs has been included in the budget for the establishment of new Offices in 2020/21 in line with the decisions of the Member States. The provision is reflected in "Una				
Program 19 (Communications)	Strengthened communications efforts around the launch of WIPO flagship publications and the completion of the Virtual Library	Additional non-personnel resources of 175,000 Swiss francs			
Program 20 (External Relations, Partnerships and External Offices)	Strengthening of the existing External Offices network	Three posts and one temporary position as well as additional non-personnel resources of 775,000 Swiss francs			
	Strengthened engagement with NGOs	One additional post			
Program 21 (Executive Management)	Increased engagement related to the SDGs	One additional post and additional non-personnel resources of 68,000 Swiss francs			
	Centralization of WIPO events and protocol-related activities	Three additional posts			

Note: Comparisons are against the 2018/19 Approved Budget

## **Efficient Administrative and Financial Support Structure**

- Strengthen the Organization's engagement with Member States to disseminate information and garner feedback
  on program implementation; facilitate coordination and cooperation within the UN System through WIPO's
  contribution to the UN Chief Executive Board (CEB); coordinate the functioning of WIPO's External Offices
  aiming at ensuring that the network adds value, efficiency and effectiveness to program delivery; provide eventrelated services to Member States and other stakeholders.
- Deliver prompt and reliable legal advice and services on a wide range of constitutional, contract, treaty, and administrative law matters.
- Further develop standards and principles that meet best practices in the UN System, building on WIPO's ethics
  and integrity principles as laid down in its Code of Ethics.

Program	Planning assumptions	Impact on budget		
Program 21 (Executive Management)	Strengthened Financial Disclosure and Declaration of Interests (FDDI) and Protection against Retaliation (PaR)	Additional non-personnel resources of 431,000 Swiss francs		
	Increased demand for legal advice and services	Three additional posts and additional non-personnel resources of 130,000 Swiss francs		

Note: Comparisons are against the 2018/19 Approved Budget

- Manage investments under the oversight of the Advisory Committee on Investments (ACI); with the assistance
  of investment advisors, manage the Organization's core and strategic cash in accordance with its investment
  policy as well as carefully monitor and manage operating cash within the context of persistent negative interest
  rates for the Swiss franc.
- Provide robust support and services to users of the significantly expanded Enterprise Resource Planning (ERP) systems that are being mainstreamed in 2018/19.

Program Planning assumptions		Impact on budget
Program 22 (Program and Resource Management)	Strengthened finance services (netting, investments and customer service)	Additional non-personnel resources of approx. 300,000 Swiss francs
	Strengthened operation and support of ERP applications	Additional non-personnel resources of 1.5 million Swiss francs

Note: Comparisons are against the 2018/19 Approved Budget

 Continue to develop an enabling environment for a more agile workforce through skills realignment and career support, in line with the strategic goals of the Organization; streamline HR processes; reinforce WIPO as an employer of choice through competitive conditions of employment, a harmonious and respectful workplace, opportunities for professional growth, promotion of staff well-being, and work-life balance.

Program	Planning assumptions	Impact on budget		
Program 23 (HRMD)	Insourcing of medical services	Two additional posts		
	Strengthened human resources planning and operations	Two additional posts		
	Enhancement of the WIPO Rewards and Recognition Program, including the WIPO Performance Reward	Additional personnel resources of 2.7 million Swiss francs		

Note: Comparisons are against the 2018/19 Approved Budget

- Implement a strategic and proactive approach to WIPO's sourcing activities to ensure efficient, customeroriented and compliant processes for procuring goods, services, individual contractors, travel and eventassociated requirements, using additional IT tools or enhanced ERP functionalities; consolidate the monitoring
  of the use of Long Term Agreements and enhance cooperation with other international organizations to reduce
  the time to procure and maximize savings through economies of scale and negotiations.
- Carry out regular quality maintenance of the premises and technical installations on the WIPO Campus, with a
  view to preserving optimal working conditions and reducing the need for delayed, emergency and costly repairs
  and interventions.

Program	Planning assumptions	Impact on budget
Program 24 (General Support services)	Anticipated increase in rent for the CAM building	Additional non-personnel resources of 1 million Swiss francs
	Enhancement of procurement processes, in particular, the automation of the RFP process	Additional non-personnel resources of 155,000 Swiss francs

Note: Comparisons are against the 2018/19 Approved Budget

 Ensure cost-effectiveness of ICTD operations and services through optimization of existing infrastructure and services, including through migration to the cloud; strategic sourcing of new ICT services, including the incorporation of cloud services; strengthened vendor and service provider management.

Program	Planning assumptions	Impact on budget
Program 25 (ICT)	Rationalization of servers and storage, including through the migration to the cloud	Anticipated decrease of 2.3 million Swiss francs in non- personnel resources for hosting of WIPO's business systems and applications

Note: Comparisons are against the 2018/19 Approved Budget

Improve internal oversight service delivery by building on the results and recommendations of the external
quality assessments of the audit, evaluation and investigation functions,

Program	Planning assumptions	Impact on budget
Program 26 (IOD)	Two external quality assessments of audit and investigation functions and external IT audit expertise	Additional non-personnel resources of 135,000 Swiss

Note: Comparisons are against the 2018/19 Approved Budget

- Provide high-quality translation and interpretation services in a timely and cost-effective manner, in line with the WIPO Language Policy and treaty obligations, including through the adoption of new translation technologies; continue to promote and implement the policy of multilingualism within the Secretariat.
- Enhance the efficiency of conference management through an Integrated Conference Services Platform; implement a new online registration system for delegates attending WIPO meetings to improve customer experience and process-efficiency; maintain cost-efficient mailing services; improve efficiency and quality of printing services, and reduce paper documentation by encouraging 'print-on demand'; improve the management of digital records.

Program	Planning assumptions	Impact on budget
Program 27 (Conference and Language Services)	Implementation strategies described in the Program narrative	Slight increase in non-personnel resources for conference and language services; reduction of two posts due to efficiency gains from Computer-Assisted-Translation (CAT) tools and the multilingual IP terminology database
		Reduction of three posts due to efficiency gains in the printing plant and mail expedition services
		Transfer of messenger/driver services to Program 21 (seven posts) and associated non-personal resources.

Note: Comparisons are against the 2018/19 Approved Budget

- Continue to progress the implementation of information assurance (IA) strategies focusing on strengthening
  current IA capabilities; develop a next generation 3-5 year IA strategy considering new business requirements
  and the evolving threat environment; improve WIPO's cyber-security operations by continually expanding
  knowledge of actionable internal and external threat intelligence and 24/7 security monitoring.
- Continue the implementation of plans for safety and security aiming at optimizing existing investments in physical security and safety systems and building new capabilities focusing on prevention, preparedness and resilience; enhance protection of staff, visitors and delegates from likely threat scenarios by enhancing security capabilities such as continuous threat monitoring, risk analysis and risk-based protection mechanisms.

Program	Planning assumptions	Impact on budget
Program 28 (Information Assurance, Safety & Security)	Strengthening information security	Four additional posts
	Strengthening of "duty of care" towards WIPO personnel	Additional non-personnel resources of 800,000 Swiss francs
	Establishment of a WIPO Digital Time-Stamp Service	Additional non-personnel resources of 900,000 Swiss francs

Note: Comparisons are against the 2018/19 Approved Budget

# 2020/21 Budget by Cost Category

17. The estimated cost for "Posts" in 2020/21 represents a slight increase of 4.2 million Swiss francs, or 1 percent, compared to the 2018/19 Approved Budget. The decrease of 5.2 million Swiss francs, or 24.9 per cent, in the estimated costs of "Temporary Staff" is the result of the finalization of the regularizations of continuing functions. "The increase in

"Other Staff Costs" reflects a provision of 2.8 million Swiss francs for the WIPO Rewards and Recognition Program, including the WIPO Performance Reward<sup>9</sup>.

Table 5: 2020/21 Proposed Budget by Cost Category

(in thousands of Swiss francs)

		2018/19 Approved	2018/19 Budget after	2020/21 Proposed	Difference fro Approv	om 2018/19 ed Budget
		Budget	Transfers	Budget =	Amount	%
A.	Personnel Resources					
	Posts	431,546	422,158	435,756	4,210	1%
	Temporary Staff	20,978	19,697	15,764	(5,214)	-24.9%
	Other Staff Costs	2,120	2,120	4,808	2,688	126.8%
	Sub-total, A. w/out Unalloc.	454,643	443,975	456,327	1,684	0.4%
	Unallocated (Personnel)	5,357	6,100	8,079	2,722	50.8%
	Total A	460,000	450,075	464,406	4,406	1.0%
B.	Non-personnel Resources					
	Internships and WIPO Fellowships					
	Internships	712	1,156	767	56	7.8%
	WIPO Fellowships	6,802	8,098	9,906	3,104	45.6%
	Sub-total	7,514	9,254	10,673	3,159	42.0%
	Travel, Training and Grants					
	Staff Missions	13,758	12,874	14,573	815	5.9%
	Third-party Travel	15,310	14,262	15,616	306	2.0%
	Training & Related Travel Grants	2,643	2,196	2,929	286	10.8%
	Sub-total	31,710	29,333	33,118	1,408	4.4%
	Contractual Services					
	Conferences	6,624	6,765	7,098	474	7.2%
	Publishing	519	398	474	(46)	-8.8%
	Individual Contractual Services	27,917	28,200	35,211	7,294	26.1%
	Other Contractual Services	145,887	153,486	142,454	(3,433)	-2.4%
	Sub-total	180,948	188,849	185,237	4,289	2.4%
	Finance Costs	1,702	1,851	1,066	(636)	-37.4%
	Sub-total	1,702	1,851	1,066	(636)	-37.4%
	Operating Expenses					
	Premises & Maintenance	27,949	32,710	41,174	13,225	47.3%
	Communication	5,207	5,188	5,428	221	4.2%
	Representation & Other Operating Expenses	1,712	1,840	2,318	606	35.4%
	UN Joint Services	1,202	1,253	1,268	66	5.5%
	Sub-total Sub-total	36,070	40,991	50,187	14,117	39.1%
	Equipment and Supplies					
	Furniture & Equipment	1,872	1,343	1,455	(418)	-22.3%
	Supplies & Materials	4,040	3,483	3,346	(694)	-17.2%
	Sub-total	5,913	4,826	4,801	(1,112)	-18.8%
	Sub-total, B. w/out Unalloc.	263,857	275,103	285,082	21,225	8.0%
	Unallocated (Non-Personnel)	2,000	678	6,600	4,600	230.0%
	Total B	265,857	275,781	291,682	25,825	9.7%
	TOTAL	725,857	725,857	756,088	30,231	4.2%
	POSTS	1,205	1,205	1,209	4	

Note: 2018/19 Budget after Transfers reflects transfers as at February 1, 2019.

<sup>&</sup>lt;sup>9</sup> In line with ICSC document A/72/30

- 18. The estimated costs for "WIPO Fellowships" for 2020/21 has increased by 3.1 million Swiss francs, or 45.6 per cent, compared to the 2018/19 Approved Budget. This increase is primarily due to the strengthening of the fellowship programs in the PCT (1.1 million Swiss francs in Program 5); Madrid (1 million Swiss francs in Program 6); WIPO Mediation and Arbitration Center (0.5 million Swiss francs in Program 7); and the Accessible Books Consortium (ABC) (0.4 million Swiss francs in Program 3 Copyright and Related Rights).
- 19. An increase of 0.8 million, or 5.9 per cent, compared to the 2018/19 Approved Budget, can be observed under "Staff Missions". This increase mainly reflects increases in Program 9 (Africa, Arab, Asia and the Pacific, Latin America and the Caribbean Countries, LDC) and Program 20 (External Relations and External Offices).
- 20. The estimated cost for "Contractual Services" in 2020/21 has increased by 4.3 million Swiss francs, or 2.4 per cent, compared to the 2018/19 Approved Budget. The increase is primarily driven by additional estimated costs for translation and IT initiatives for the PCT (Program 5) and Madrid Systems (Program 6), the strengthening of WIPO's Distance Learning (DL) courses (Program 11 WIPO Academy) and the implementation of the WIPO Digital Time-Stamp Service (Program 28 Information Assurance, Safety and Security). The increase is partially offset by lower hosting costs for major WIPO ICT systems following the implementation of the cloud-first strategy and the migration of existing applications to the cloud (Program 25 ICT).
- 21. The estimated "Finance Costs" for 2020/21 have decreased by 0.6 million Swiss francs, or 37.4 per cent, compared to the 2018/19 Approved Budget. This decrease is primarily driven by a reclassification of fund management fees which are included within investment revenue in 2020/21 (Program 22 Program and Resource Management).
- 22. The estimated "Premises & Maintenance" cost for 2020/21 shows an increase of 13.2 million Swiss francs, or 47.3 per cent, compared to the 2018/19 Approved Budget. This is primarily due to a shift of security guard costs from "Contractual Services" (Program 28 Information Assurance, Safety and Security) and higher estimated costs for software licenses and maintenance (Program 25 ICT).
- 23. "Representation & Other Operating Expenses" in 2020/21 has increased by 0.6 million Swiss francs, or 35.4 per cent, compared to the 2018/19 Approved Budget. This is primarily driven by the expanded membership of the Madrid System (Program 6) and the expanding network of WIPO External Offices (Program 20 External Relations and External Offices).
- 24. The decrease in "Equipment and Supplies" primarily reflects the expected finalization in 2018/19 of the acquisition of identity and access management technologies and information security protection mechanisms, in line with the Information Assurance Strategy (Program 28 Information Assurance, Safety and Security) and the completion of the Windows 10 migration (Program 25 ICT).

## **Personnel Costs**

#### Methodology

- 25. The personnel resource budget for the biennium 2020/21 continues to be derived on the basis of actual costs based on planning assumptions as outlined below.
- 26. The 2020/21 personnel resource budget incorporates changes related to the introduction of the unified salary scale on January 1, 2017 and the new common system compensation package for the professional and higher categories, as established by the International Civil Service Commission (ICSC) and amendments to the Staff Regulations and Rules.
- 27. While costs for occupied positions are based on the latest available UN salary and pensionable remuneration scales, as well as the applicable policies for benefits and entitlements, the cost for vacant positions is based on average standard costs.

## **Planning Assumptions**

 For occupied positions, costing of salaries for 2020/21<sup>10</sup> takes into account the applicable ICSC scales (for general services category) and/or the salary scale and within-grade step increments effective January 1, 2018 (for professional and higher categories), prorated for 2020/21. For vacant positions, standard costs are calculated based on grade step I and an assumption of a dependent spouse and a child;

<sup>&</sup>lt;sup>10</sup> Salary scale applied for Professional and higher categories as of January 1, 2019 and pensionable remuneration scale effective February 1, 2019. Salary scale and pensionable remuneration applied for occupied positions in the general service category as of April 1, 2011 and for vacant positions as of 1 September 2017.

- The exchange rate and post adjustment multiplier (PAM) are applied as of March 2019;
- The USD/CHF exchange rate is applied at a 1:1 ratio for pensionable remunerations. The applicable ICSC scale
  for professional and higher categories is as of February 2019; for the general service category the April 2011
  scale has been applied for occupied positions and the September 2017 scale for vacant positions;
- All applicable benefits and entitlements for occupied positions, including education grant and home leave, are
  estimated at position level, taking into account the latest payroll information. An average cost has been
  estimated for vacant positions;
- Provisions for education grant take into account the revised education grant system based on a global sliding scale of reimbursement of a streamlined list of education-related expenses;
- Four new flexibility posts have been created in 2020/21 following the application of the Madrid Union Budget
  Flexibility Formula, bringing the total number of posts to 1209. An overall vacancy rate assumption of 4 per cent
  has been applied to the overall costing of posts to take into account recruitment delays;
- In order to increase the funding for long term Employee Benefits which include the After Service Health Insurance (ASHI) liability, the ASHI provision charge has been increased from 6 to 8 per cent; a 2 per cent charge for separation has been applied for temporary positions;
- Other Staff Costs include biennial provisions for Professional Accident Insurance (PAI) (900,000 Swiss francs), the Closed Pension Fund (700,000 Swiss francs), litigation costs (400,000 Swiss francs) and the WIPO Rewards and Recognition Program, including the WIPO Performance Reward<sup>11</sup> (2,807,800 Swiss francs);
- The provision for reclassifications amounts to 4 million Swiss francs in "Unallocated (Personnel)" to cover the pending results of reclassification committee decisions in 2018/19;
- Regularizations are expected to be completed in the 2018/19 biennium, and therefore no amount has been provisioned in 2020/21 for regularizations. In order to enable the Secretariat to better manage and control overtime expenses, the estimated overtime costs continue to be budgeted in a separate provision in "Unallocated (Personnel)". The provision has been increased to 3 million Swiss francs in view of the introduction of flexible working arrangements. These costs will continue to be closely monitored in coordination with Program 23 (Human Resources Management and Development) and concerned Program areas.
- 28. Based on the above planning assumptions, the increase in personnel costs for 2020/21 has been contained to 4.4 million Swiss francs, or 1 percent, compared to the 2018/19 Approved Budget. The share of budgeted personnel costs compared to the total budget has decreased from 62.4 per cent in 2018/19 to 61.4 per cent in 2020/21.

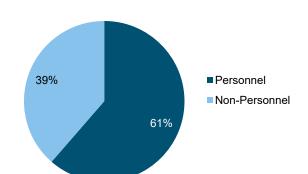


Chart 3: 2020/21 Share of Personnel and Non-Personnel Budget

29. The overall increase in 2020/21 under "Posts" compared to the 2018/19 Approved Budget mainly relates to the change in pensionable remuneration for staff in the professional and higher categories, additional flexibility posts for Madrid and completed regularizations. The completed regularizations have been offset by a reduction in the budget for "Temporary Staff".

<sup>&</sup>lt;sup>11</sup> In line with ICSC document A/72/30

- 30. "Other Staff Costs" for 2020/21 has increased compared to the 2018/19 Approved Budget due to the provision for the WIPO Rewards and Recognition Program, including the WIPO Performance Award.
- 31. The net increase of 2.7 million Swiss francs in "Unallocated (Personnel)" is primarily due to the increases in the provisions for reclassifications and overtime.

# Development Activities and Development Agenda Resources

- 32. The Organization will continue in the biennium 2020/21 to further strengthen the implementation of WIPO's development-oriented activities guided by the WIPO DA Recommendations<sup>12</sup> and the principles enshrined in the 2030 Agenda for Sustainable Development. An outline of the Sustainable Development Goals (SDGs) to which the Organization contributes is included in Annex X. For the first time, the SDGs to which Programs contribute have been indicated in the Program narratives.
- 33. Development expenditure for the 2020/21 biennium is based on the revised definition of development expenditure approved by the Member States at the fifty-fifth session of the WIPO General Assembly<sup>13</sup>. Expenditure is qualified as "development expenditure" when it is used to finance development-oriented activities provided by WIPO to developing countries and LDCs, and the equivalent expenditure is not provided to developed countries. Consistent with past practice, countries with economies in transition are included for the purpose of the Program and Budget.
- 34. The total development share of the 2020/21 budget for the Organization amounts to 136.9 million Swiss francs or 18.1 per cent. Details of the development expenditure for 2020/21 by Program are presented in Table 6 below.
- 35. A total of 1.2 million Swiss francs has been specifically earmarked within the budget in 2020/21 for the implementation of DA Projects (see Table 7 below).

Table 6. Development Expenditure in 2020/21 (relevant shares of program resources)

(in thousands of Swiss francs)

		2018/19 Approved Budge		roved Budget	2018/19	Budget afte	r Transfers		2020/21 Pro	posed Budget
	Programs	Approved Budget	DA Projects	Total w/DA Projects	Budget after Transfers	DA Projects	Total w/DA Projects	Proposed Budget	DA Projects	Total w/DA Projects
1	Patent Law	3,022		3,022	3,403		3,403	3,999		3,999
2	Trademarks, Industrial Designs and Geographical Indications	2,910		2,910	2,398		2,398	2,418	355	2,773
3	Copyright and Related Rights	11,612	100	11,712	12,282	217	12,499	14,146	359	14,505
4	Traditional Knowledge, Traditional Cultural Expressions and Genetic Resources	4,345		4,345	4,378		4,378	4,361		4,361
5	The PCT System	6,755		6,755	6,403		6,403	6,242		6,242
6	Madrid System	5,487		5,487	5,396		5,396	6,144		6,144
7	WIPO Arbitration and Mediation Center	283		283	285		285	317		317
8	Development Agenda Coordination	3,455		3,455	3,658		3,658	3,430	261	3,691
9	Africa, Arab, Asia and the Pacific, Latin America and the Caribbean Countries, Least Developed Countries	30,723	62	30,785	28,855	191	29,046	28,823		28,823
10	Transition and Developed Countries	6,381		6,381	6,650		6,650	7,099		7,099
11	The WIPO Academy	13,285	329	13,614	12,459	422	12,881	13,153		13,153
12	International Classifications and Standards	511		511	472		472	432		432
13	Global Databases	3,039		3,039	2,410		2,410	2,524		2,524
14	Services for Access to Information and Knowledge	4,444	859	5,303	4,322	938	5,261	4,786	75	4,861
15	Business Solutions for IP Offices	13,403		13,403	13,205		13,205	13,670		13,670
16	Economics and Statistics	1,402		1,402	1,024	166	1,190	1,004		1,004
17	Building Respect for IP	2,805		2,805	3,190		3,190	3,304		3,304
18	IP and Global Challenges	4,297		4,297	3,933		3,933	3,846		3,846
20	External Relations, Partnerships and External Offices	5,183		5,183	5,416		5,416	6,819		6,819
21	Executive Management	-		-	969		969	1,316		1,316
30	SMEs and Entrepreneurship Support	6,326		6,326	6,228	152	6,380	6,248	130	6,378
31	The Hague System	1,420		1,420	1,419		1,419	1,188		1,188
32	Lisbon System	392		392	462		462	442		442
	TOTAL	131,482	1,350	132,832	129,218	2,086	131,304	135,713	1,180	136,893
	Development Expenditure as % of total budget			18.3%			18.1%			18.1%

<sup>12</sup> https://www.wipo.int/ip-development/en/agenda/recommendations.html

<sup>&</sup>lt;sup>13</sup> The revised definition of development expenditure can be found in document A/55/4.

Program and Budget 2020/21

## Table 7: Development Agenda Projects in 2020/21

(in thousands of Swiss francs)

		2020/21 Proposed Budget		
Projects	Programs	Personnel	Non - Personnel	Total
Intellectual Property, Tourism and Gastronomy in Peru: Promoting the Development of Tourism and Gastronomy in Peru through Intellectual Property	Program 2	125	230	355
Pilot project on copyright and the distribution of content in the digital environment (Brazil)	Program 3	114	245	359
Enhancing the Use of IP in the Software Sector in African Countries (Kenya)	Program 8	-	261	261
Intellectual Property Management and Transfer of Technology: Promoting the Effective Use of Intellectual Property in Developing Countries, LDCs and Countries with Economies in Transition	Program 14	30	45	75
Increasing the Role of Women in Innovation and Entrepreneurship: Encouraging Women in Developing Countries to Use the Intellectual Property System	Program 30	-	130	130
Total		269	911	1,180

Note: Amounts reflect part of the project budget for 2020/21 as per their respective project documents

# II. PROGRAM NARRATIVES BY STRATEGIC GOAL

# Strategic Goal I

# BALANCED EVOLUTION OF THE INTERNATIONAL NORMATIVE FRAMEWORK FOR IP

Expected Result	Performance Indicators	Responsible Program(s)
1.1.	Progress on the implementation of agreed work, according to the SCP Agenda	Program 1
Enhanced cooperation among Member States on development of	Level of satisfaction of participants in awareness raising and promotional activities on patents and related matters	Program 1
balanced international normative frameworks for IP	Level of satisfaction of participants in WIPO patent-related capacity building and training activities	Program 1
	% of participants in WIPO patent-related capacity building and training activities with a demonstrated increase in knowledge	Program 1
	Progress towards agreement on current issues on the SCT Agenda	Program 2
	Progress in the implementation of agreed work according to the SCCR agenda	Program 3
	Progress in normative activities on IP and GRs, TK and TCEs as agreed by Member States	Program 4
	% of treaty notifications that are promptly processed by OLC	Program 21
I.2. Tailored and balanced IP	% of recipients that found information concerning legal principles and practices of the patent, utility model and integrated circuit systems, including the flexibilities, useful	Program 1
legislative, regulatory and policy frameworks	No. and % of Member States satisfied with the legislative and policy advice provided	Program 1 Program 2 Program 3 Program 9
	No. of ratifications/accessions to the Singapore Treaty	Program 2 Program 20
	No. of countries that have ratified or acceded to the Berne Convention, WIPO Copyright Treaty (WCT), WIPO Performances and Phonograms Treaty (WPPT), Beijing Treaty and Marrakesh Treaty	Program 3 Program 20
	No. of transition countries with updated national laws and regulations	Program 10
	No. of ratifications by transition countries to WIPO administered treaties	Program 10
	No. of countries/regional organizations having adopted or amended relevant frameworks towards effective IP enforcement in the light of Part III TRIPS & DA Rec. 45, or being in the process of doing so, further to WIPO assistance	Program 17
	No. of countries requesting WIPO's specific contribution on IP in relation to competition policy-related issues	Program 18
	Level of sustained engagement by Member State judiciaries	Program 21
I.3. Increased security and certainty for the protection of State emblems and names and emblems of International Intergovernmental Organizations	No. of signs contained in the Article 6 <i>ter</i> database	Program 2
Growing interest in WIPO as a forum for analysis of issues in relation to the international protection of patents, utility models, layout designs (topographies) of integrated circuits and confidential information	% of recipients which found information concerning legal principles and practices on the protection of patents, utility models, layout designs (topographies) of integrated circuits and confidential information, useful	Program 1

## **PROGRAM 1**

## **Patent Law**



## Implementation Strategies

- Provide timely and reliable information to the Member State-driven normative process thereby supporting an
  environment conducive to engagement and dialogue among Member States in areas of common
  interest;
- Facilitate discussions among Member States on the identification of new issues that require
  multilateral attention and actions, with a view to keeping pace with the rapidly-evolving
  technological, economic and social environments;
- Encourage the ratification and full implementation of the Paris Convention, the Budapest Treaty and the Patent Law Treaty by providing targeted legal and practical information to interested Member States;
- Provide legislative and policy advice taking duly into account the priorities and special needs
  of beneficiary countries, the balanced rights and obligations that are inherent to the IP system,
  and the differing levels of Member States' development;
- Support and assist Members States with a view to enhancing capacities for designing and using functional patent-related systems, thereby enabling greater participation in the creation, appropriation and transfer of technological knowledge;
- Address patent law in the context of the increasingly complex and globalized innovation and knowledge-transfer mechanisms, considering the contribution of other IP rights, in particular, utility models and the protection of confidential information, to those mechanisms;
- Deliver accurate evidence-based empirical information assisting stakeholders in making informed decisions and choices relating to patents, utility models, layout designs (topographies) of integrated circuits, and protection of confidential information.

# **Cross-Program Collaboration**



# **Risks and Mitigation Actions**

Risk(s)	Mitigation Action(s)
Reduced relevance of the Standing Committee on the Law of Patents as a multilateral normative forum.	Provision of an impartial and inclusive environment for the exchange of views among Member States.
	Provision of timely, accurate and substantive information to Member States.

# **Expected Results and Performance Indicators**

Expected Result	Performance Indicators	Baselines	Targets
I.1 Enhanced cooperation among Member States on development of	Progress on the implementation of agreed work, according to the SCP Agenda	Current state of work in the Committee as documented by SCP/29 Report	Implementation of SCP agreed outcomes
balanced international normative frameworks for IP	Level of satisfaction of participants in awareness raising and promotional activities on patents and related matters	84% based on 8 surveys (2018)	90% satisfaction
	Level of satisfaction of participants in WIPO patent-related capacity building and training activities	90% based on 333 responses in seminars (2018)	90% satisfaction
	% of participants in WIPO patent- related capacity building and training activities with a demonstrated increase in knowledge	89% (2018)	90%
I.2 Tailored and balanced IP legislative, regulatory and policy frameworks	% of recipients that found information concerning legal principles and practices of the patent, utility model and integrated circuit systems, including the flexibilities, useful	93% based on 29 responses in 4 training activities (2018)	85%
	No and % of Member States satisfied with the legislative and policy advice provided	91% based on 10 responses (2018)	85%
I.4 Growing interest in WIPO as a forum for analysis of issues in relation to the international protection of patents, utility models, layout designs (topographies) of integrated circuits and confidential information	% of recipients which found information concerning legal principles and practices on the protection of patents, utility models, layout designs (topographies) of integrated circuits and confidential information, useful	85% based on 32 responses (2018)	85%

# Resources for Program 1

The overall resources for the Program in the 2020/21 biennium show an increase of 21.3 per cent compared to the 2018/19 Approved Budget.

The increase in non-personnel resources reflects: (i) the budgeting of four SCP sessions in the biennium; (ii) the implementation of the patent drafting accreditation program; (iii) the strengthening of the provision of legislative and policy advice; and (iv) the development of an automation tool for the Inventor's Assistance Program (IAP).

The increase in personnel resources is the result of the addition of two temporary positions, one to support the area of legislative and policy advice, including the IAP, and one to provide additional support for patent drafting activities.

The increases under ER I.1 and ER I.2, as compared to the 2018/19 Approved Budget, are in line with the above-mentioned increases under personnel and non-personnel.

## Program 1: Resources by Result

(in thousands of Swiss francs)

	Expected Result No. and Description	2018/19 Approved Budget	2018/19 Budget after Transfers	2020/21 Proposed Budget
1.1	Enhanced cooperation among Member States on development of balanced international normative frameworks for IP	2,999	3,220	3,618
1.2	Tailored and balanced IP legislative, regulatory and policy frameworks	1,653	1,861	2,081
1.4	Growing interest in WIPO as a forum for analysis of issues in relation to the international protection of patents, utility models, layout designs (topographies) of integrated circuits and confidential information	312	277	323
	Total	4,965	5,358	6,022

## **Program 1: Resources by Cost Category**

(in thousands of Swiss francs)

	2018/19 Approved	2018/19 Budget after	2020/21 Proposed	Difference from 2018/ Approved Budg	
	Budget	Transfers	Budget	Amount	9
Personnel Resources					
Posts	3,567	3,790	3,567	-	0.09
Temporary Staff	-	160	630	630	n/
Other Staff Costs	-	-	-	-	n/
Total A	3,567	3,950	4,197	590	17.7
Non-personnel Resources					
Internships and WIPO Fellowships					
Internships	60	18	60	-	0.0
WIPO Fellowships	-	-	-	-	n
Sub-total Sub-total	60	18	60	-	0.0
Travel, Training and Grants					
Staff Missions	250	274	250	-	0.0
Third-party Travel	538	565	765	227	42.2
Training & Related Travel Grants	15	15	15	-	0.0
Sub-total	803	854	1,030	227	28.3
Contractual Services					
Conferences	370	350	370	-	0.0
Publishing	30	30	30	-	0.0
Individual Contractual Services	45	92	145	100	222.2
Other Contractual Services	70	47	170	100	142.9
Sub-total	515	519	715	200	38.8
Finance Costs	-	-	-		
Sub-total	-	-	-	-	n
Operating Expenses					
Premises & Maintenance	-	-	-	-	n
Communication	15	15	15	-	0.0
Representation & Other Operating Expenses	5	3	5	-	0.0
UN Joint Services	-	-	-	-	n
Sub-total Sub-total	20	18	20	-	0.0
Equipment and Supplies					
Furniture & Equipment	-	-	-	-	n
Supplies & Materials	-	1	-	-	n
Sub-total	-	1	-	-	n,
Total B	1,398	1,408	1,825	427	30.5
TOTAL	4,965	5,358	6,022	1,057	21.3
POSTS	9	9	9	_	

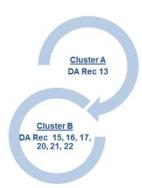
## **PROGRAM 2**

# Trademarks, Industrial Designs and Geographical Indications



# Implementation Strategies

- Organize a Diplomatic Conference for the Adoption of a Design Law Treaty, subject to a decision by the WIPO
  General Assembly. This treaty would simplify design registration procedures, thus completing similar work already
  accomplished by WIPO in the field of patents (Patent Law Treaty) and trademarks (Trademark Law Treaty and
  Singapore Treaty on the Law of Trademarks);
- Facilitate discussions aimed at developing a balanced international framework for agreed topical subjects regarding trademarks, industrial designs and geographical indications. Exchange information and experiences in the SCT regarding Office practices, with a view to increasing transparency within the practical functioning of the international IP system and fostering, where possible, enhanced coherence at a practical level;
- Continue broadening the geographical coverage of the Singapore Treaty on the Law of Trademarks, to further the simplification of trademark registration procedures worldwide;
- Provide balanced demand-driven country-specific legal advice, in line with Strategic Goal III (Facilitating the Use of IP for Development), through close communication and collaboration with Member States, taking duly into account the priorities identified within their national IP strategies, ensuring such advice remains fully responsive to their needs and presenting all available options;



- Continue ensuring the efficient administration of the Article 6ter Paris Convention communication procedures and
  producing biannual electronic publications containing all signs to be communicated. Modernize the information
  technology infrastructure used for data entry and maintenance with a view to improving the back office function of
  the database;
- Continue to focus on balanced approaches in terms of geographical and subject matter considerations, as well as mainstreaming gender equality into relevant activities.

# **Cross-Program Collaboration**



# **Risks and Mitigation Actions**

Risk(s)	Mitigation Action(s)
Agreements at the multilateral level remain challenging and the successful conclusion of normative activities under Program 2 will depend to a large degree on Member States' commitment to reach mutually agreed outcomes.	Provision of an impartial and inclusive environment for exchange of views among Member States.  Provision of timely, accurate and substantive information to Member States.

## **Expected Results and Performance Indicators**

Expected Result	Performance Indicators	Baselines	Targets
I.1 Enhanced cooperation among Member States on development of balanced international normative frameworks for IP	Progress towards agreement on current issues on the SCT Agenda	State of SCT work at the end of 2018 as per relevant working documents	Agreement on specific work items for the SCT sessions held in the biennium
I.2 Tailored and balanced IP legislative, regulatory and policy frameworks	No and % of Member States satisfied with the legislative and policy advice provided	100% based on 9 responses (2018)	85%
	No. of ratifications/accessions to the Singapore Treaty <sup>14</sup>	47 Contracting Parties (end 2018)	5 new accessions/ratifications
I.3. Increased security and certainty for the protection of State emblems and names and emblems of International Intergovernmental Organizations	No. of signs contained in the Article 6 <i>ter</i> database	A total of 3,561 signs were contained in the Article 6 <i>ter</i> Express Database at the end of 2018	200 new signs published
III.2. Enhanced human resource capacities able to deal with the broad range of requirements for the effective use of IP for development in developing countries, LDCs and countries with economies in transition	No. and % of participants providing positive feedback with general awareness raising and promotional activities on trademarks, industrial designs and geographical indications	100% based on 61 responses (2018)	80% of respondents provide positive feedback

# Resources for Program 2

The overall resources for Program 2 in 2020/21 show an increase of 7.1 per cent compared to the 2018/19 Approved Budget.

The upward adjustment in non-personnel resources reflects: (i) the budgeting of four SCT sessions in 2020/21, reflected under ER I.1; (ii) the strengthening of the provision of legislative and policy advice, reflected under ER I.2; and (iii) the implementation of the DA Project on "Intellectual Property, Tourism and Gastronomy in Peru", reflected under ER III.2.

The increase in resources dedicated to ER I.3 reflects the planned modernization of the Article 6ter database.

The number of posts remain stable in 2020/21. The net decrease in personnel resources reflects: (i) the personnel costing for 2020/21, which takes into account the reduction of the PAM for Geneva, effective on June 1, 2018; and (ii) personnel resources dedicated to the implementation of the aforementioned DA Project (ER III.2), costed at 50 per cent.

<sup>&</sup>lt;sup>14</sup> Based on date of entry into force as opposed to the data of deposit of instrument

## **Program 2: Resources by Cost Category**

(in thousands of Swiss francs)

	2018/19 Approved	2018/19 Budget after	2020/21 Proposed		from 2018/1 oved Budge
	Budget	Transfers	Budget	Amount	Ç
Personnel Resources					
Posts	3,817	3,567	3,720	(97)	-2.69
Temporary Staff	236	-	125	(111)	-47.19
Other Staff Costs	-	-	-	-	n/
Total A	4,053	3,567	3,845	(209)	-5.19
Non-personnel Resources					
Internships and WIPO Fellowships					
Internships	30	5	30	-	0.0
WIPO Fellowships	-	-	-	-	n,
Sub-total	30	5	30	-	0.09
Travel, Training and Grants					
Staff Missions	92	114	130	38	41.39
Third-party Travel	400	404	485	85	21.39
Training & Related Travel Grants	-	-	25	25	n,
Sub-total Sub-total	492	518	640	148	30.19
Contractual Services					
Conferences	290	327	535	245	84.59
Publishing	-	-	20	20	n,
Individual Contractual Services	50	183	165	115	230.0
Other Contractual Services	-	39	30	30	n,
Sub-total	340	549	750	410	120.69
Finance Costs	-	-	-		
Sub-total	-	-	-	-	n,
Operating Expenses					
Premises & Maintenance	-	-	-	-	n,
Communication	-	-	-	-	n,
Representation & Other Operating Expenses	10	8	10	-	0.0
UN Joint Services	-	-	-	-	n,
Sub-total	10	8	10	-	0.0
Equipment and Supplies					
Furniture & Equipment	-	-	-	-	n,
Supplies & Materials	-	0	-	-	n,
Sub-total	-	0	-	-	n,
Total B	872	1,080	1,430	558	64.0
TOTAL	4,925	4,647	5,275	349	7.19
POSTS	9	9	9	-	
of which					
Development Agenda Project			355		

## Program 2: Resources by Result

(in thousands of Swiss francs)

	Expected Result No. and Description	2018/19 Approved Budget	2018/19 Budget after Transfers	2020/21 Proposed Budget
1.1	Enhanced cooperation among Member States on development of balanced international normative frameworks for IP	1,867	1,886	1,943
1.2	Tailored and balanced IP legislative, regulatory and policy frameworks	1,645	1,292	1,437
1.3	Increased security and certainty for the protection of State emblems and names and emblems of International Intergovernmental Organizations	511	452	740
III.2	Enhanced human resource capacities able to deal with the broad range of requirements for the effective use of IP for development in developing countries, LDCs and countries with economies in transition	901	1,018	1,155
	Total	4,925	4,647	5,275

## PROGRAM 3

## **Copyright and Related Rights**

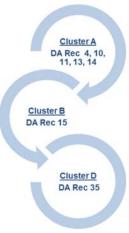


# Implementation Strategies

- Facilitate discussions in the Standing Committee on Copyright and Related Rights (SCCR) on substantive agenda items as per the SCCR agenda and on copyright related strategic projects;
- Provide legislative advice to Member States including advice to update national laws consistent with WIPO copyright treaties;
- Support Member States regarding WIPO Treaties, in particular, the Internet Treaties the WIPO Copyright Treaty (WCT) and the WIPO Performances and Phonograms Treaty (WPPT) – the Beijing Treaty and the Marrakesh Treaty;
- Enrich the tools and information resources available to creators and rights holders to assist in the management of their rights, taking into consideration digital data management systems to facilitate access to the global market place for creative content;
- Promote the Accessible Books Consortium ("ABC") and the development of the ABC Global Book Service as the premier global entity for bringing books to people who are print disabled;
- Promote the Publishers Circle and coordinate innovative partnerships and related projects with a view to developing the publishing industry in developing countries;
- Support Member States to strengthen institutional and human resource capacity of Copyright Offices and Collective
  Management Organizations (CMOs) in order to facilitate the effective use of the copyright system for social, cultural
  and economic development, and optimize the engagement of all parties in international fora.

## **Cross-Program Collaboration**





Risk(s)	Mitigation Action(s)
The lack of appropriate legal and/or technical frameworks may restrict Member States' ability to benefit from the regional and international exchanges of copyrighted materials in a fast-evolving digital technological environment.	Support Member States' efforts to create and continue to evolve the legal and technical environments that can facilitate such exchanges through legislative advice, institutional development, and awareness raising programs.

# **Expected Results and Performance Indicators**

Expected Result	Performance Indicators	Baselines	Targets
I.1 Enhanced cooperation among Member States on development of balanced international normative frameworks for IP	Progress in the implementation of agreed work according to the SCCR agenda	The SCCR made progress on various substantive agenda items as reflected in the Chair's Summaries, and the 2018 WIPO General Assembly directed the SCCR to continue its work	SCCR agreed outcomes as reflected in Chair's Summaries and 2020 and 2021 General Assembly decisions
1.2 Tailored and balanced IP legislative, regulatory and policy frameworks	No. and % of Member States satisfied with the legislative and policy advice provided	90% based on 13 responses (2017)	85%
	No. of countries that have ratified or acceded to the Berne Convention, WIPO Copyright Treaty (WCT), WIPO Performances and Phonograms Treaty (WPPT), Beijing Treaty and Marrakesh Treaty	<ul> <li>Berne Convention (176)</li> <li>WCT (99)</li> <li>WPPT (99)</li> <li>Beijing Treaty (23)</li> <li>Marrakesh Treaty (48 covering 75 Member States) (end 2018)</li> </ul>	<ul> <li>Berne Convention 181 (cumulative)</li> <li>WCT: 105 (cumulative)</li> <li>WPPT: 105 (cumulative)</li> <li>Beijing Treaty: 40 (cumulative)</li> <li>Marrakesh Treaty: 70 covering 97 Member States (cumulative)</li> </ul>
III.2 Enhanced human resource capacities able to deal with the	No. of countries that have taken measures to advance the development of their copyright framework	8 countries (end 2018)	24 countries in 2020/21
broad range of requirements for the effective use of IP for development in developing countries, LDCs and countries with economies in transition	ABC - number of accessible books produced by local partners/NGOs involved in capacity building projects	6,610 educational titles produced (cumulative as at end 2018)	25% increase (biennium)
III.4 Strengthened cooperation arrangements with institutions in	No. of trained CMOs taking concrete steps on collection and distribution of remuneration	8 (end 2018)	5 additional
developing countries, LDCs and countries in transition tailored to their needs	% of participants in rights management capacity-building activities reporting concrete steps based on training	tbd	50%
IV.4 Enhanced technical and knowledge infrastructure for IP Offices and other IP institutions leading to better services (cheaper, faster, higher quality) to their stakeholders and better outcome of IP Administration	No. of CMOs in developing countries and LDCs participating in regional and global networks facilitated by WIPO	7 (end 2018)	8 additional
VII.1 IP-based platforms and tools for knowledge transfer, technology	No. of books in accessible format downloaded from the ABC Book Service by Authorized Entities	14,500 books downloaded (cumulative as at end 2018)	25% increase (biennium)
adaptation and diffusion from developed to developing countries, particularly least developed countries, to address global challenges	No. of books in accessible format loaned to library patrons through ABC participating Authorized Entities	233,000 books loaned to library patrons through ABC Book Service Authorized Entities (data as at August 31, 2018)	25% increase (biennium)

### Resources for Program 3

The overall resources for the Program in the 2020/21 biennium show an increase of 1.5 per cent as compared to the 2018/19 Approved Budget.

The decrease in personnel resources reflects the personnel costing for 2020/21, which takes into account the reduction of the PAM for Geneva, effective on June 1, 2018 and the transfer of responsibilities for WIPO Connect to Program 15, reflected under ER IV.2.

The increase in non-personnel resources reflects: (i) the development of new activities in support of copyright and related rights management (ER IV.4); (ii) an enhanced focus on ratifying or acceding to WIPO copyright treaties as well as implementation of the treaties in national copyright laws (ER I.2); (iii) an enhanced focus on the ABC Global Book Services Platform (ER VII.1); and (iv) the DA Project "Copyright and Distribution of Content in the Digital Environment (Brazil)" (ER I.2).

While the design and implementation of the copyright components of National IP strategies (NIPs) will continue to be implemented by the Program in close coordination with Program 9, the work and resources have been redistributed to ERs III.2 and III.4 from ER III.1.

The redistribution of resources from ER IV.2 to IV.4 reflects an effort to bring more efficiencies and coherence to the cooperation program related to the management of rights in the digital era, in close cooperation with Program 15, as regards the deployment of WIPO Connect.

Communication on copyright-related issues will continue to form an integral part of the Program's work and has been mainstreamed across all ERs, resulting in a redistribution of resources previously reflected under ER VIII.1.

**Program 3: Resources by Result** 

	Expected Result No. and Description	2018/19 Approved Budget	2018/19 Budget after Transfers	2020/21 Proposed Budget
1.1	Enhanced cooperation among Member States on development of balanced international normative frameworks for IP	2,959	3,441	3,230
1.2	Tailored and balanced IP legislative, regulatory and policy frameworks	2,835	2,900	2,844
III.1	National IP strategies and plans consistent with national development objectives	223	382	-
III.2	Enhanced human resource capacities able to deal with the broad range of requirements for the effective use of IP for development in developing countries, LDCs and countries with economies in transition	2,426	1,890	1,702
III.4	Strengthened cooperation arrangements with institutions in developing countries, LDCs and countries in transition tailored to their needs	4,610	4,148	4,358
IV.2	Enhanced access to, and use of, IP information by IP institutions and the public to promote innovation and creativity	1,278	1,163	
IV.4	Enhanced technical and knowledge infrastructure for IP Offices and other IP institutions leading to better services (cheaper, faster, higher quality) to their stakeholders and better outcome of IP administration	608	591	2,376
VII.1	IP-based platforms and tools for knowledge transfer, technology adaptation and diffusion from developed to developing countries, particularly least developed countries, to address global challenges	1,505	1,963	2,420
VIII.1	More effective communication to a broad and diverse public about intellectual property and WIPO's role	236	119	-
	Total	16,680	16,599	16,931

#### **Program 3: Resources by Cost Category**

	2018/19 Approved	2018/19 Budget after	2020/21 Proposed		from 2018/19 oved Budge
	Budget	Transfers	Budget	Amount	%
A. Personnel Resources					
Posts	9,672	9,087	8,962	(710)	-7.3%
Temporary Staff	463	706	559	96	20.7%
Other Staff Costs	-	-	-	-	n/a
Total A	10,135	9,793	9,521	(614)	-6.1%
3. Non-personnel Resources					
Internships and WIPO Fellowships					
Internships	-	-	-	-	n/
WIPO Fellowships	-	180	360	360	n/
Sub-total	-	180	360	360	n/
Travel, Training and Grants					
Staff Missions	1,045	783	947	(98)	-9.39
Third-party Travel	1,510	1,610	1,867	357	23.69
Training & Related Travel Grants	-	-	-	-	n/
Sub-total Sub-total	2,555	2,394	2,814	259	10.19
Contractual Services					
Conferences	437	392	313	(124)	-28.4
Publishing	170	49	155	(15)	-8.8
Individual Contractual Services	1,551	1,770	1,674	123	7.99
Other Contractual Services	1,832	2,022	2,094	262	14.39
Sub-total	3,990	4,233	4,236	246	6.29
Finance Costs	-	-	-		
Sub-total	-	-	-	-	n/
Operating Expenses					
Premises & Maintenance	-	-	-	-	n/
Communication	-	-	-	-	n
Representation & Other Operating Expenses	-	-	-	-	n/
UN Joint Services	-	-	-	-	n
Sub-total	-	-	-	-	n/
Equipment and Supplies					
Furniture & Equipment	-	-	-	-	n/
Supplies & Materials	-	-	-	-	n/
Sub-total	-	-	-	-	n/
Total B	6,545	6,807	7,410	865	13.29
TOTAL	16,680	16,599	16,931	251	1.59
POSTS	22	21	22	-	
of which					
Development Agenda Project			359		

#### Funds in Trust Potentially Available for Programming in 2020/211

Fund-in-Trust (FIT)	Balance as of December 31, 2018	Estimated Contributions 2019 <sup>2</sup>	Estimated Expenditures end 2019	Expected Balance end 2019	Estimated Contributions 2020/21 <sup>2</sup>	Estimated Amount Available for Programming in 2020/21
Program 3						
Japan (Copyright)	435	469	579	324	937	1,261
Japan (Junior Professional Officers)	136	-	-	136	-	136
Republic of Korea (Copyright)	908	390	390	908	780	1,688
Republic of Korea (Copyright/Professional Officers)	179	186	211	153	420	573
Trusted Intermediary Global Accessible Resources pilot project	1	-		1		
Total	1,657	1,045	1,180	1,521	2,137	3,658

<sup>&</sup>lt;sup>1</sup> The figures do not include interest and exchange rate adjustments. These funds generally provide for activities spanning a period of time exceeding or overlapping with a single biennium.

<sup>&</sup>lt;sup>2</sup> The estimated contributions in 2019 and 2020/21 are indicative and are based on previous funding patterns. They do not represent Member States' commitments except in those cases where the FIT Agreement includes such a commitment. Annual contributions may vary.

#### **PROGRAM 4**

# Traditional Knowledge, Traditional Cultural Expressions, and Genetic Resources



### Implementation Strategies

- Continue to facilitate an environment that is conducive to the normative activities relating to genetic resources (GRs), traditional knowledge (TK) and traditional cultural expressions (TCEs) as will be defined by the 2019 General Assembly, when it will take stock of progress made within the Intergovernmental Committee on Intellectual Property and Genetic Resources, Traditional Knowledge and Folklore (the IGC), and, based on the maturity of the texts, including levels of agreement on objectives, scope and nature of the instrument(s), decide on whether to convene a diplomatic conference and/or continue negotiations;
- Provide demand-driven capacity-building, legal-technical advice and practical assistance related to (i) the more effective and strategic use of IP systems for the protection of TK and TCEs against misappropriation and misuse, and (ii) addressing IP issues related to GRs, including those that arise in the course of access to and equitable benefit-sharing in GRs. The assistance will be dovetailed with national and regional IP-related strategies, policies and legal frameworks that Member States and regional organizations may decide to establish and aims to contribute towards the economic, social and cultural development of indigenous peoples and local communities. Activities related to the branding of tradition-based goods and services are especially targeted at and beneficial for women from indigenous and local communities;
- Extend administrative support for initiatives aimed at enhancing the effective participation
  of representatives of indigenous peoples and local communities in WIPO's work, including
  logistical management of the WIPO Voluntary Fund for Accredited Indigenous and Local
  Communities;
- Provide legal-technical advice on and, where appropriate, support for the development of GRs, TK and TCEs databases, inventories, registers, portals and other such platforms that could complement and support implementation of legal and policy frameworks related to IP and GRs, TK and TCEs that Member States and regional organizations may decide to establish;
- Coordinate and cooperate with other organizations, as appropriate;
- The normative and capacity-building pillars of the Program as described above are development-oriented and complementary.

### **Cross-Program Collaboration**



Risk(s)	Mitigation Action(s)
Member States are expected to agree on the IGC mandate and schedule for the 2020/21 biennium at the GA in September/October 2019. The risk refers to their being unable to agree on the substance of the IGC's work pursuant to that mandate and work schedule.	The Secretariat is committed to facilitate and create a conducive environment for Member State discussions about the nature and direction of normative activities, for example, through providing clear and objective information about the issues being discussed and providing an efficient and neutral Secretariat service.

### **Expected Results and Performance Indicators**

Expected Result	Performance Indicators	Baselines	Targets
I.1 Enhanced cooperation among Member States on development of balanced international normative frameworks for IP	Progress in normative activities on IP and GRs, TK and TCEs as agreed by Member States	Current state of negotiations among Member States on IP and GRs, TK and TCEs as reflected in IGC documents WIPO/GRTKF/IC/40/6, WIPO/GRTKF/IC/40/11 and WIPO/GRTKF/IC/40/12 (as expected after IGC 40 in June 2019)	Agreement among Member States on outcomes in the normative activities
III.2 Enhanced human resource capacities able to deal with the broad range of requirements for the	Level of satisfaction of participants in general awareness raising and promotional activities related to GRs, TK and TCEs	80% (2018)	80% of participants highly satisfied with general awareness raising and promotional activities on GRs, TK and TCEs
effective use of IP for development in developing countries, LDCs and countries with economies in transition	No. of participants in training and capacity-building activities on GRs, TK and/or TCEs who obtain a 50% or higher score in a short multiple choice substantive questionnaire	75% (2018)	80%
IV.2 Enhanced access to, and use of, IP information by IP institutions and the public to promote innovation and creativity	No. of GRs, TK and TCEs databases, inventories, registers, portals and platforms that use the WIPO IP Management Guide	n/a	3

### Resources for Program 4

The overall resources for Program 4 in 2020/21 show an increase of 0.9 per cent as compared to the 2018/19 Approved Budget.

The upward adjustment in non-personnel resources reflects the increased needs in the Department for Traditional Knowledge and Global Challenges.

The redistribution of resources across Expected Results reflects: (i) an enhanced focus on general awareness raising and capacity building under ER III.2; and (ii) reinforcement of personnel resources for the holding of IGC sessions under ER I.1.

The personnel resources remain stable in 2020/21. The shifts across cost categories reflects the regularization of two continuing functions in 2018/19.

Resources linked to ER VII.1 under this Program reflect the work of the Department for Traditional Knowledge and Global Challenges in respect of WIPO GREEN and WIPO Re:Search in Program 18.

#### Program 4: Resources by Result

(in thousands of Swiss francs)

	Expected Result No. and Description	2018/19 Approved Budget	2018/19 Budget after Transfers	2020/21 Proposed Budget
1.1	Enhanced cooperation among Member States on development of balanced international normative frameworks for IP	4,348	4,077	4,452
III.2	Enhanced human resource capacities able to deal with the broad range of requirements for the effective use of IP for development in developing countries, LDCs and countries with economies in transition	1,713	1,763	2,047
IV.2	Enhanced access to, and use of, IP information by IP institutions and the public to promote innovation and creativity	559	588	303
VII.1	IP-based platforms and tools for knowledge transfer, technology adaptation and diffusion from developed to developing countries, particularly least developed countries, to address global challenges	437	442	317
	Total	7,057	6,869	7,119

#### Funds in Trust Potentially Available for Programming in 2020/21<sup>1</sup>

Fund-in-Trust (FIT)	Balance as of December 31, 2018	Estimated Contributions 2019 <sup>2</sup>	Estimated Expenditures end 2019	Expected Balance end 2019	Estimated Contributions 2020/21 <sup>2</sup>	Estimated Amount Available for Programming in 2020/21
Program 4						
Accredited indigenous and local communities	03	-	_	0	-	0
TOTAL	0	-	-	0	-	0

<sup>&</sup>lt;sup>1</sup> The figures do not include interest and exchange rate adjustments. These funds generally provide for activities spanning a period of time exceeding or overlapping with a single biennium.

<sup>&</sup>lt;sup>3</sup> 2018 year-end balance amounts to 96.5 Swiss francs.

#### **Program 4: Resources by Cost Category**

	2018/19 Approved	2018/19 Budget after	2020/21 Proposed		from 2018/19 oved Budge
	Budget	Transfers	Budget	Amount	%
A. Personnel Resources					
Posts	3,726	4,298	4,296	570	15.3%
Temporary Staff	798	68	229	(568)	-71.29
Other Staff Costs	-	-	-	-	n/a
Total A	4,524	4,366	4,525	2	0.09
3. Non-personnel Resources					
Internships and WIPO Fellowships					
Internships	49	25	49	-	0.09
WIPO Fellowships	167	121	167	-	0.09
Sub-total	215	146	215	-	0.09
Travel, Training and Grants					
Staff Missions	185	243	316	130	70.49
Third-party Travel	1,071	1,004	991	(80)	-7.59
Training & Related Travel Grants	-	17	-	-	n,
Sub-total	1,257	1,263	1,307	50	4.00
Contractual Services					
Conferences	831	915	831	-	0.0
Publishing	-	-	-	-	n,
Individual Contractual Services	200	160	210	10	5.09
Other Contractual Services	18	7	18	-	0.0
Sub-total	1,049	1,082	1,059	10	1.09
Finance Costs		-	-		
Sub-total	-	-	-	-	n,
Operating Expenses					
Premises & Maintenance	-	-	-	-	n/
Communication	-	-	-	-	n,
Representation & Other Operating Expenses	9	9	9	-	0.0
UN Joint Services	-	-	-	-	n,
Sub-total	9	9	9	-	0.0
Equipment and Supplies					
Furniture & Equipment	3	3	3	-	0.0
Supplies & Materials	1	1	1	-	0.0
Sub-total	4	4	4	-	0.0
Total B	2,534	2,503	2,594	60	2.4
TOTAL	7,057	6,869	7,119	62	0.99
POSTS	10	10	10		

# Strategic Goal II PROVISION OF PREMIER GLOBAL IP SERVICES

Expected Result	Performance Indicators	Responsible Program(s)
II.1 Wider and more effective use of	Level of satisfaction of PCT users with PCT-specific legal advice, information, training and customer service	Program 5
the PCT system for filing international patent applications, including by developing	Level of Satisfaction of Offices and International Authorities with PCT-related cooperative activities	Program 5
countries and LDCs	Further development of the PCT system, notably implementation of the PCT roadmap recommendations endorsed by PCT Member States	Program 5
	Improved electronic services for applicants, third parties, Offices and Authorities	Program 5
	Satisfaction of Offices with patent examination related activities (ICE, support on patent examination)	Program 5
	No. of PCT applications originating from developing countries and LDCs	Program 9
	No. of PCT applications originating from transition and developed countries	Program 10
	% of participants satisfied with the roving seminars	Program 10
	% of policy makers, government officials, and IP practitioners and participants in targeted workshops with enhanced understanding of PCT and related topics	Program 20
1.2	Application Unit Cost	Program 5
mproved productivity and	Aggregate Quality of Formalities Examination (including timeliness)	Program 5
service quality of PCT operations	Timeliness of Report Translation	Program 5
	Quality of software development (QSD)	Program 5
	Quality of Translation	Program 5
	Information systems service levels	Program 5
I.3 Nider and more effective use of he Hague system, including by	Membership of the Geneva (1999) Act	Program 9 Program 20 Program 31
developing countries and LDCs	No. of Hague applications originating from developing countries and LDCs	Program 9
	No. of Hague System applications originating from transition and developed countries	Program 10
	% of policy makers, government officials, and IP practitioners and participants in targeted workshops with enhanced understanding of the Hague System	Program 20
	Hague filings, renewals and decisions	Program 31
1.4	Predominance of the 1999 Act in the System	Program 31
mproved productivity and	Timeliness to process a regular international design application	Program 31
service quality of the Hague operations	Level of usage of electronic forms	Program 31
	Timeliness to communicate an incoming refusal	Program 31
	Hague IT system is operating efficiently and being managed according to best practices	Program 31
	Adaptation of the legal framework to the expansion of the System, including with a view to ensuring the System's financial viability	Program 31
	No. of Offices communicating fully electronically, including the use of structured data	Program 31

Expected Result	Performance Indicators	Responsible Program(s)
II.5 Wider and more effective use of the Madrid System, including by	Total Membership of the Madrid System	Program 6 Program 9 Program 20
developing countries and LDCs	No. of Madrid System applications originating from developing countries and LDCs	Program 9
	No. of Madrid System applications originating from transition and developed countries	Program 10
	% of policy makers, government officials, IP practitioners and participants in targeted workshop with enhanced understanding of the Madrid System	Program 20
	Filing rate	Program 6
	Registrations	Program 6
	Renewals	Program 6
	Total no. of international registrations in force	Program 6
	Total no. of designations	Program 6
	Classification irregularities (Rules 12 and 13)	Program 6
II.6	Functional improvements to the Madrid System	Program 6
Improved productivity and	Customer satisfaction index (Madrid)	Program 6
service quality of Madrid operations	Quality of Software Development (QSD)	Program 6
	Information System Service Levels (ISSL)	Program 6
	Unit cost	Program 6
	Timeliness of transactions	Program 6
	No. of Offices communicating fully electronically	Program 6
	Quality output in Operations	Program 6
II.7 International and domestic	Increased use of alternative dispute resolution services and clauses in intellectual property transactions and registrations, including through WIPO procedures	Program 7 Program 10
intellectual property disputes are increasingly prevented or resolved through WIPO mediation, arbitration and other alternative dispute resolution methods	Alternative dispute resolution policies to which the Center has contributed in respect of their development or support	Program 7 Program 9 Program 10
II.8	No. of UDRP based gTLD and ccTLD cases administered by the Center	Program 7
Effective intellectual property protection in the gTLDs and the ccTLDs	Dispute resolution policies in the Domain Name System to which the Center has contributed in respect of their development or support	Program 7
II.9 Wider and more effective use of the Lisbon System, including by	No. of international registrations from developing countries and LDCs in force under the Lisbon System	Program 9 Program 20 Program 32
developing countries and LDCs	No. of international registrations from transition and developed countries in force under the Lisbon System	Program 10
	Expansion of the geographical coverage of the Lisbon System	Program 32
	No. of international applications and other transactions	Program 32
II.10	Functional improvements to the Lisbon System	Program 32
Improved productivity and service quality of Lisbon operations	Improved operation of the Lisbon Registry, including electronic processes and procedures	Program 32

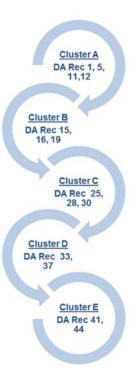
#### **PROGRAM 5**

### **The PCT System**



### Implementation Strategies

- Improve existing features of the PCT System, notably with regard to work sharing among Offices, through procedural
  and institutional efforts, aimed at increasing system efficiency and ensuring that the international phase processing
  effectively supports the national phase processing;
- Promote the effective cooperation between Offices and the International Bureau (IB) to reach the full potential of ePCT electronic tools and services, with a view towards more efficient and higher quality interaction with the PCT System by its participants and perfecting security requirements, irrespective of the local IT capacity of the national Offices providing receiving Office (RO) and/or International Authority (IA) services;
- Ensure IB processes remain effective and produce timely, accurate and high quality
  results, and continue to support receiving Offices and International Authorities in doing
  the same, so that work products can be relied upon for the later stages of international
  and national phase processing;
- Improve the processes for calculation, payment, tracking and transfer of fees, both in respect of payments by the applicant and disbursement of fees between Offices;
- Support International Authorities in improving the quality and timeliness of their work products, including the development of quality metrics and investigation of collaborative search and examination of PCT applications;
- Continue to study additional ways of improving the PCT System, while implementing specific measures already approved by the Member States;
- Foster communications with PCT customers and stakeholders, through surveys and other outreach, to identify needs and improve the effectiveness of the PCT service; share feedback received with all stakeholders;
- Provide and organize training for PCT users, including through webinars and videoconferencing;
- Further enhance the resilience and security levels of the ICT Infrastructure underlying the PCT business and information systems;
- Continue alignment of staff skill sets with needs, particularly in view of changing linguistic and geographical demand and taking into account technological developments;
- Continue to automate, streamline processes and strengthen management to improve the productivity and service quality of PCT operations;
- Contribute to improve synergies between the various IT systems for the Global IP Systems;
- Pursue proactive procurement approaches and rapid adoption of new technologies, to contain translation costs;
- Continue cooperation with other Programs concerning PCT technical assistance and capacity building for developing countries and LDCs.



# **Cross-Program Collaboration**



# Risks and Mitigation Actions

Risk(s)	Mitigation Action(s)
Decrease in PCT fillings, in absolute terms or relative to Paris route fillings.	Continued improvement of PCT international phase services and promotion of the system to current and potential users.
Prolonged unavailability of PCT services due to a malfunction of PCT electronic data processes.	Continued strengthening of the control on the PCT data received from PCT Offices and Authorities and assure rapid detection, correction and processing of system failures.
Malicious or unintentional disclosure of confidential information.	Continued awareness program for staff; continue to increase cutting-edge controls in the physical and electronic environment; continue to improve strategic surveillance; maintain a high level of oversight with outsourced service providers.
Regression in quality of international work products.	Continued strengthening of quality control procedures at the IB and encouragement of process improvements and quality assurance at national Offices, particularly those acting as International Authorities.

# **Expected Results and Performance Indicators**

Expected Result	Performance Indicators	Baselines	Targets
II.1 Wider and more effective use of the PCT system for filing international patent applications, including by	Level of satisfaction of PCT users with PCT-specific legal advice, information, training and customer service	90% overall PCT user satisfaction with WIPO-provided PCT services (2016/2017 survey)	90% (+/-2%)
developing countries and LDCs	Level of satisfaction of Offices and International Authorities with PCT- related cooperative activities	98% (42 out of 43 beneficiaries of PCT-related cooperative activities (2016/17 survey))	98% (+/-2%)
	Satisfaction of Offices with patent examination related activities (ICE, support on patent examination)	100% (27 out of 27 beneficiaries of patent examination-related activities (2016/17 survey))	98% (+/-2%)

Expected Result	Performance Indicators	Baselines	Targets
Further development of the PCT system, notably implementation of the PCT roadmap recommendations endorsed by PCT Member States		Decisions by appropriate PCT bodies up to the end of 2018	Decisions by appropriate PCT bodies up to the end of 2021
	Improved electronic services for applicants, third parties, Offices and	56 receiving Offices accepting PCT e- filing (52 ePCT + 4 ePCT packages)	6 additional receiving Offices
	Authorities	12 receiving Offices still accepting PCT SAFE filings	4 receiving Offices stop accepting
		62 receiving Offices and 16 International Authorities using ePCT or accepting documents transmitted by applicants using ePCT	8 additional receiving Offices and 3 additional International Authorities
		24,181 e-filings using ePCT	50% increase in 2020/21
		50% of paper filings entered into ePCT with bibliographic data input by receiving Offices that use ePCT (end 2018)	75%
11.2	Application Unit Cost	622 CHF (2018)	707 CHF (+/-2%)
Improved productivity and service quality of PCT operations	Aggregate Quality of Formalities Examination (including timeliness)	97.5% (2018)	95% (+/-2%)
	Timeliness of Report Translation	89% (2018)	90% (+/-2%)
	Quality of Translation	86% (2018)	88% (+/-3%)
	Quality of software development (QSD)	92.3% (2018)	94 (+/-2%)
	Information systems service levels	97.6% (2018)	97 (+/-2%)

### Resources for Program 5

The overall resources for the Program in 2020/21 biennium show an increase of 2.7 per cent compared to the 2018/19 Approved Budget.

The increase in non-personnel resources reflects: (i) increasing PCT translation costs in view of the growing demand for PCT services; (ii) an increase in the number of fellows for PCT operations; (iii) various high-priority IT initiatives, such as test automation, analytics, image recognition, software transformation and work process automation; (iv) enhanced OCR quality control; and (iv) strengthened outreach to national IP Offices.

The decrease in personnel resources reflects continuous productivity improvements in PCT operations (reduction of one post) and the personnel costing for 2020/21, which takes into account the reduction of the PAM for Geneva, effective on June 1, 2018.

#### Program 5: Resources by Result

	Expected Result No. and Description	2018/19 Approved Budget	2018/19 Budget after Transfers	2020/21 Proposed Budget
II.1	Wider and more effective use of the PCT system for filing international patent applications	27,830	26,940	27,175
11.2	Improved productivity and service quality of PCT operations	185,277	182,430	191,707
	Total	213,107	209,370	218,882

#### **Program 5: Resources by Cost Category**

	2018/19 Approved	roved Budget after	2020/21 Proposed	Difference from 2018/19 Approved Budget	
	Budget		Budget	Amount	9
Personnel Resources					
Posts	129,540	125,855	128,128	(1,412)	-1.19
Temporary Staff	2,485	2,208	1,501	(984)	-39.69
Other Staff Costs	-	-	-	-	n/
Total A	132,025	128,063	129,629	(2,396)	-1.89
Non-personnel Resources					
Internships and WIPO Fellowships					
Internships	-	1	-	-	n
WIPO Fellowships	1,783	1,925	2,912	1,128	63.3
Sub-total	1,783	1,926	2,912	1,128	63.3
Travel, Training and Grants					
Staff Missions	1,636	1,574	1,700	63	3.9
Third-party Travel	2,321	2,302	2,301	(20)	-0.9
Training & Related Travel Grants	70	70	70	-	0.0
Sub-total	4,027	3,946	4,071	43	1.1
Contractual Services					
Conferences	406	409	412	6	1.5
Publishing	-	-	-	-	n
Individual Contractual Services	5,551	5,563	10,891	5,340	96.2
Other Contractual Services	65,672	66,568	67,090	1,418	2.2
Sub-total	71,629	72,540	78,393	6,764	9.4
Finance Costs	-	-	-		
Sub-total	-	-	-	-	n
Operating Expenses					
Premises & Maintenance	2,116	1,483	2,221	105	5.0
Communication	958	961	960	2	0.2
Representation & Other Operating Expenses	21	22	24	3	16.2
UN Joint Services	-	-	-	-	n
Sub-total	3,095	2,466	3,205	110	3.6
Equipment and Supplies					
Furniture & Equipment	20	53	155	135	675.0
Supplies & Materials	528	375	518	(10)	-1.8
Sub-total	548	428	673	125	22.9
Total B	81,082	81,307	89,253	8,171	10.1
TOTAL	213,107	209,370	218,882	5,776	2.7
POSTS	374	374	373	(1)	

#### **PROGRAM 6**

#### **Madrid System**



### Implementation Strategies

- Promote membership of the Madrid System and support accessions by States having indicated an interest in becoming members of the System;
- Increase and enhance the use of the Madrid System through the implementation of strategic marketing and promotion, based on market research and delivery of targeted campaigns and activities;
- Develop and enhance state-of-the-art Madrid services delivered by the International Bureau to users and Offices;
- Improve productivity and transactional quality of Madrid operations at the International Bureau;
- Design, develop and deploy, in a staged manner, a new Madrid System IT platform to better enable the modernization and streamlining of all internal- and external-facing Madrid System business functions, including alignment with the Organization-wide Global IP Platform initiative;
- Provide for a balanced development of the legal framework governing the Madrid System and the administrative practices under the System through annual meetings of the Working Group on the Legal Development of the Madrid System for the International Registration of Marks and the Madrid Working Group Roundtable.



### **Cross-Program Collaboration**



Risk(s)	Mitigation Action(s)
Due to the inherent complexity of the System and the way it operates in practice, applicants may prefer to opt for the national route in respect of certain Contracting Parties.	Continue to enhance the effectiveness of the Madrid System through legal and practical adjustments that would simplify and facilitate the securing of trademark protection in all designated Contracting Parties.
	Promote new accessions in key regions and countries.
Because of insufficient improvements in the quality of the services offered by the IB, growing customer dissatisfaction may adversely affect the attractiveness of the System and thus its use.	Development of a new Madrid IT Platform, enabling the modernization of the IB's working methods and state-of-the-art services for users and Offices; align staff profiles with business needs; improve quality and consistency of Madrid operational practices; continue to strengthen quality control procedures; and provide training and support.

# **Expected Results and Performance Indicators**

Expected Result	Performance Indicators	Baselines	Targets
II.5 Wider and more effective use of the	Total Membership of the Madrid System <sup>15</sup>	102 members covering 118 countries (as of December 31, 2018)	6 additional members (3 per year) in 2020/21
Madrid System, including by	Filing rate	2018: 61,200 applications (preliminary)	4% increase per annum
developing countries and LDCs	Registrations	2018: 60,071 (preliminary)	2020: 63,900 2021: 66,800
	Renewals	2018: 32,162 (preliminary)	2020: 34,796 2021: 36,124
	Total no. of international registrations in force	2018: 707,810 (preliminary)	2020: 743,000 2021: 764,000
	Total no. of designations	2018: 6.17 million (preliminary)	2020: 6.07 million 2021: 6.14 million
	Classification irregularities (Rules 12 and 13)	2018: 30%	2020: 30% 2021: 29%
II.6 Improved productivity and service quality of Madrid operations	Functional improvements to the Madrid System	Common Regulations and Administrative Instructions in force on December 31, 2018	Amendments to the Common Regulations and Administrative Instructions (MM/LD/WG/16/6 REV. 2)
	Customer satisfaction index (Madrid)	tbd	80%
	Unit cost	648 CHF (new/renewed registration) 284 CHF (document inscription) (2018)	Reduction in both unit cost categories
	Timeliness of transactions	Registrations: 56 days Renewals: 48 days Subsequent Designations: 18 days Modifications: 40 days Decisions: 16 days Corrections: 130 days (2018)	Registrations: 30 days Renewals: 50 days Subsequent Designations: 30 days Modifications: 30 days Decisions: 15 days Corrections: 60 days

 $<sup>^{\</sup>rm 15}$  Based on date of entry into force as opposed to the date of deposit of instrument.

Expected Result	Performance Indicators	Baselines	Targets
	Quality output in Operations	QC in examination:	AQL in examination:
		Nice 91% Formalities examination 96% Decisions 97% Modifications 90% Renewals 98%	Nice 90% Formalities examination 95% Decisions 97% Modifications 95% Renewals 95%
		Other areas: Client Records 100% Customer Service 82%	Other areas: Client Records 99% Customer Service 90%
		Translation: EN 94% FR 98% ES 97% (2018)	Translation: EN 95% FR 95% ES 95%
	Quality of Software Development (QSD)	90.1% (2018)	95%
	Information System Service Levels (ISSL)	94.3% (2018)	95%
	No. of Offices communicating fully electronically	44 via XML 3 via e-filing 37 via the Madrid Office Portal (MOP) <sup>16</sup> (2018)	50 via XML 6 via e-filing 50 via the MOP <sup>17</sup>

### Resources for Program 6

The overall resources for the Program in the 2020/21 biennium show an increase of 4.6 per cent compared to the 2018/19 Approved Budget, reflecting the strong growth anticipated for the Madrid System in the biennium.

The increase in non-personnel resources is due to: (i) the expansion of the Madrid Fellowship Program reflected under ER II.5; (ii) an increase in Madrid translation and operational support costs; and (iii) enhancement of the Madrid IT system reflected under ER II.6.

The net increase in the number of posts reflects the addition of five posts, including four flexibility posts, for examinations in Madrid Operations (ER II.6); and (ii) the separation of IT support for the Hague System from Program 6 to Program 31, resulting in the redeployment of two posts from the Program. The net decrease in personnel resources reflects the personnel costing for 2020/21, which takes into account the reduction of the PAM for Geneva, effective on June 1, 2018.

#### Funds In Trust Potentially Available for Programming in 2020/211

Fund-in-Trust (FIT)	Balance as of December 31, 2018	Estimated Contributions 2019 <sup>2</sup>	Estimated Expenditures end 2019	Expected Balance end 2019	Estimated Contributions 2020/21 <sup>2</sup>	Estimated Amount Available for Programming in 2020/21
Program 6						
China	324	320	500	144	700	844
China (HR) <sup>3</sup>	297	350	500	147	700	847
Total	621	670	1,000	291	1,400	1,691

<sup>&</sup>lt;sup>1</sup> The figures do not include interest and exchange rate adjustments. These funds generally provide for activities spanning a period of time exceeding or overlapping with a single biennium.

<sup>&</sup>lt;sup>2</sup> The estimated contributions in 2019 and 2020/21 are indicative and are based on previous funding patterns. They do not represent Member States' commitments except in those cases where the FIT Agreement includes such a commitment. Annual contributions may vary.

<sup>&</sup>lt;sup>3</sup> Includes professionals hired under Programs 6 and 18.

<sup>&</sup>lt;sup>16</sup> Offices communicating >100 documents via MOP

<sup>17</sup> Ibid

#### Program 6: Resources by Cost Category

(in thousands of Swiss francs)

	2018/19 Approved	2018/19 Budget after	2020/21 Proposed		from 2018/1 roved Budge
	Budget	Transfers	Budget	Amount	9
Personnel Resources					
Posts	41,458	39,622	40,955	(503)	-1.29
Temporary Staff	1,063	1,327	868	(195)	-18.39
Other Staff Costs	-	-	-	-	n/
Total A	42,521	40,949	41,823	(698)	-1.6
Non-personnel Resources					
Internships and WIPO Fellowships					
Internships	8	5	28	20	250.0
WIPO Fellowships	2,400	2,644	3,420	1,020	42.5
Sub-total	2,408	2,649	3,448	1,040	43.2
Travel, Training and Grants					
Staff Missions	991	880	841	(150)	-15.1
Third-party Travel	1,394	1,233	1,385	(9)	-0.6
Training & Related Travel Grants	271	101	265	(6)	-2.2
Sub-total	2,656	2,214	2,491	(165)	-6.2
Contractual Services					
Conferences	310	325	339	29	9.4
Publishing	-	68	-	-	n
Individual Contractual Services	2,490	2,592	2,430	(60)	-2.4
Other Contractual Services	6,440	6,830	9,018	2,578	40.0
Sub-total	9,240	9,815	11,787	2,547	27.6
Finance Costs	-	-	-		
Sub-total	-	-	-	-	n
Operating Expenses					
Premises & Maintenance	-	24	26	26	n
Communication	1,835	1,627	1,730	(105)	-5.7
Representation & Other Operating Expenses	20	15	200	180	900.0
UN Joint Services	-	-	-	-	n
Sub-total	1,855	1,667	1,956	101	5.4
Equipment and Supplies					
Furniture & Equipment	-	11	-	-	n
Supplies & Materials	160	4	20	(140)	-87.5
Sub-total	160	15	20	(140)	-87.5
Total B	16,319	16,359	19,701	3,383	20.7
TOTAL	58,839	57,308	61,524	2,685	4.6
POSTS	116	115	119	3	

#### Program 6: Resources by Result

	Expected Result No. and Description	2018/19 Approved Budget	2018/19 Budget after Transfers	2020/21 Proposed Budget
II.5	Wider and more effective use of the Madrid System, including by developing countries and LDCs	12,543	12,453	12,857
II.6	Improved productivity and service quality of Madrid operations	46,296	44,855	48,666
	Total	58,839	57,308	61,524

### PROGRAM 31 The Hague System



#### Implementation Strategies

- Expand the Hague System into a truly global system through dedicated support to prospective Contracting Parties
  and their Offices;
- Actively promote the System to increase usage within the current membership and attract users from new Contracting Parties;
- Develop proposals for the revision of the legal framework of the Hague System;
- Enhance the System's user-friendliness through further developing guidance material for applicants that take into account the impact of the expansion of the System;
- Provide for a balanced legal development of the System in parallel with the modernization of the IT environment through annual meetings of the Working Group on the Legal Development of the Hague System for the International Registration of Industrial Designs;



- Continue to invest in an optimal administrative structure and the development of IT solutions to ensure state-of-theart services to users and member Offices;
- Enhance user and customer experience through responsive customer support services.

### **Cross-Program Collaboration**



Risk(s)	Mitigation Action(s)
With the growth in filing and the increase in elements to consider in an international design application, there is a risk to receive more customer queries than that with which the IB is able to cope.	Enhancing efficiency and effectiveness in all aspects of System administration, promotion of best practices, targeted and focused outreach, convergence of international and national practices; development of IT solutions to assist users and examiners of Offices and the IB.
With the lack of harmonization in the substantive laws in place in examining jurisdictions, there is a risk that users find the differences irreconcilable and lose confidence in the Hague System.	Sensitize Contracting Parties to that fact and focus the promotion of the Hague System around situations where it has proven to work successfully.
	Development of information resources on how to prepare international applications for examining jurisdictions.

# **Expected Results and Performance Indicators**

Expected Result	Performance Indicators	Baselines	Targets
II.3 Wider and more effective use of the Hague System, including by	Membership to the Geneva (1999) Act <sup>18</sup>	58 Members (end 2018)	70 Members
developing countries and LDCs	ping countries and LDCs Hague filings, renewals and decisions Registrations: 4,767		Registrations: - 5,724 (2020) - 6,106 (2021)
	Applications: 5,404	Applications: - 7,140 (2020) - 7,800 (2021)	
		Decisions: 13,128	Decisions: - 15,500 (2020) - 17,000 (2021)
		Designs contained: 19,323	Designs contained: - 24,380 (2020) - 26,150 (2021)
		Renewals: 3,266	Renewals: - 3,780 (2020) -4,120 (2021)
		Extracts and Copies: 2,345 (2018)	Extracts and Copies: - 2,750 (2020) - 3,000 (2021)
II.4 Improved productivity and service	Predominance of the 1999 Act in the System <sup>19</sup>	3 countries outside the EU or OAPI bound solely by the 1960 Act (2018)	No country outside the EU or OAPI bound solely by the 1960 Act
quality of Hague operations	Adaptation of the legal framework to the expansion of the System, including with a view to ensuring the System's financial viability	Current framework	Reviewed framework
	Timeliness to process a regular international design application	Registrations: 9% within 7 working days (2018)	Registrations: 30% within 4 working days
		Changes: 90% within 3 working days (2018)	Changes: 90% within 3 working days
		Certified copies/extracts: 95% within 5 working days (2018)	Certified copies/extracts: 95% within 5 working days
	Timeliness to communicate an incoming refusal	53% of refusals within 5 working days (2018)	90% of refusals within 5 working days

<sup>18</sup> Based on date of entry into force as opposed to the date of deposit of instrument 19 Based on date of entry into force as opposed to the date of deposit of instrument

Expected Result	Performance Indicators	Baselines	Targets
	Level of usage of electronic forms		<ul><li>e-Filings: 95%</li><li>e-Renewals: 85%</li><li>Replies to Irregularities: 70%</li><li>Document upload: 80%</li></ul>
	Hague IT system is operating efficiently and being managed according to best practices	<ul><li>100% uptime</li><li>1 incident (2018)</li></ul>	<ul><li>99% uptime</li><li>3 incidents/year</li></ul>
	No. of Offices communicating fully electronically, including the use of structured data	6 out of 9 active Offices were communicating fully electronically, including the use of structured data, by end 2018	9 out of 13 active Offices communicating fully electronically, including the use of structured data, by end 2021

### Resources for Program 31

The overall resources for the Program in 2020/21 shows an increase of 15.2 per cent compared to the 2018/19 Approved Budget.

The upward adjustment in non-personnel resources, as compared to the 2018/19 Approved Budget, reflects the transfer of operational and IT support for the Hague System from Program 6, as reflected under ER II.4.

The increase in the number of posts and associated personnel resources as compared to the 2018/19 Approved Budget reflects: (i) the regularization of one examiner to support the additional examination and language demands following recent accessions, as reflected under ER II.3; and (ii) the addition of three posts to support the Hague IT Platform, as reflected under ER II.4.

Program 31: Resources by Result

	Expected Result No. and Description	2018/19 Approved Budget	2018/19 Budget after Transfers	2020/21 Proposed Budget
II.3	Wider and more effective use of the Hague system, including by developing countries and LDCs	5,449	4,780	4,016
11.4	Improved productivity and service quality of the Hague operations	5,744	10,634	8,882
	Total	11,193	15,414	12,898

<sup>&</sup>lt;sup>20</sup> The document upload function was launched in January 2019.

#### **Program 31: Resources by Cost Category**

	2018/19 Approved	2018/19 Budget after	2020/21 Proposed		from 2018/19 oved Budge
	Budget	Transfers	Budget	Amount	9/
Personnel Resources					
Posts	6,863	8,528	9,155	2,292	33.49
Temporary Staff	1,904	696	1,145	(759)	-39.99
Other Staff Costs	-	-	-	-	n/
Total A	8,767	9,223	10,300	1,533	17.59
Non-personnel Resources					
Internships and WIPO Fellowships					
Internships	-	43	-	-	n/
WIPO Fellowships	-	-	-	-	n/
Sub-total	-	43	-	-	n/
Travel, Training and Grants					
Staff Missions	440	276	440	-	0.09
Third-party Travel	30	16	30	-	0.0
Training & Related Travel Grants	-	-	-	-	n/
Sub-total	470	292	470	-	0.0
Contractual Services					
Conferences	125	157	125	-	0.09
Publishing	-	-	-	-	n/
Individual Contractual Services	871	386	751	(120)	-13.89
Other Contractual Services	960	5,236	1,253	293	30.59
Sub-total	1,956	5,779	2,128	173	8.89
Finance Costs	-	-	-		
Sub-total	-	-	-	-	n/
Operating Expenses					
Premises & Maintenance	-	63	-	-	n/
Communication	-	-	-	-	n/
Representation & Other Operating Expenses	-	1	-	-	n/
UN Joint Services	-	-	-	-	n/
Sub-total	-	64	-	-	n/
Equipment and Supplies					
Furniture & Equipment	-	1	-	-	n/
Supplies & Materials	-	11	-	-	n/
Sub-total		13	-		n/
Total B	2,426	6,191	2,598	173	7.1
TOTAL	11,193	15,414	12,898	1,705	15.29
POSTS	20	24	24	4	

### PROGRAM 32 Lisbon System

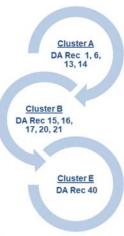


### Implementation Strategies

- Organize and participate in awareness-raising and promotional activities aimed at expanding the geographical coverage and use of the Lisbon System, including the Geneva Act;
- Expand the membership of the Lisbon System, while respecting the right of Member States to choose to provide protection for geographical indications by trademarks or other forms of legal protection; within this context, conduct training and outreach activities to further promote the use of the System;
- Provide demand-driven legal and technical assistance to Member States and
  intergovernmental organizations, in particular to developing countries and LDCs,
  interested in adhering to the Lisbon System, including the Geneva Act, while pointing
  out the option of providing protection for geographical indications through the trademark
  system;
- Continue the process of modernizing the regulatory framework of the Lisbon System, including through sessions of the Lisbon Working Group;
- Improve productivity and service levels through enhanced reliance on information technology.

### **Cross-Program Collaboration**





Risk(s)	Mitigation Action(s)
The measured pace of adhesions to the Geneva Act by Member States that are already contracting parties to the Lisbon Agreement may have a negative influence over the interest of new contracting parties to adhere to the New Act, which could slow the pace of the Lisbon System's geographical expansion.	In view of encouraging more contracting parties to adhere to the Lisbon System, specific attention will be paid to contracting parties to the Lisbon Agreement to assist them to adhere to the Geneva Act, while raising awareness of other Member States of the advantages of the Lisbon System, including the improved flexibilities and safeguards introduced in the Geneva Act. The targeted approach will include a reinforced collaboration with interested Member States, international organizations, IGOs and improved access of information (e.g. the Lisbon website and international events).

# **Expected Results and Performance Indicators**

Expected Result	Performance Indicators	Baselines	Targets
II.9 Wider and more effective use of the	Expansion of the geographical coverage of the Lisbon System	2 Contracting Parties to the Geneva Act at the end of 2018	5 additional Contracting Parties to the Geneva Act by the end of 2021
Lisbon System, including by developing countries and LDCs	No. of international applications and other transactions	<ul> <li>113 transactions in 2018:</li> <li>33 international applications</li> <li>other transactions:</li> <li>39 statements of grant of protection</li> <li>27 refusal declarations</li> <li>2 modifications or corrections</li> <li>12 cancellations</li> </ul>	260 transactions in 2020/21:  – 50 new international applications  – 210 other transactions
	No. of international registrations from developing countries and LDCs in force under the Lisbon System	128 out of 1,012 (end 2018)	141 out of 1,062
II.10 Improved productivity and service quality of Lisbon operations	Functional improvements to the Lisbon System	Regulations and Administrative Instructions in force on December 31, 2018	Amendments to the Common Regulations and Administrative Instructions
	Improved operation of the Lisbon Registry, including electronic processes and procedures	Current data entry, notification and publication processes and tools	<ul> <li>Electronic filing web forms</li> <li>Improved data entry and notification tools</li> <li>Automated publication of new transactions under the Lisbon Registry</li> </ul>

## Resources for Program 32

The overall resources for Program 32 in the 2020/21 biennium remain stable.

The slight increase in personnel resources is due to the regularization of a continuing function in 2018/19. Non-personnel resources remain at the same level as in 2018/19.

The shift in resources from ER II.10 to ER II.9 reflects a shift in personnel resources to support wider and more effective use of the Lisbon System, including by developing countries and LDCs.

#### Program 32: Resources by Result

	Expected Result No. and Description	2018/19 Approved Budget	2018/19 Budget after Transfers	2020/21 Proposed Budget
11.9	Wider and more effective use of the Lisbon system, including by developing countries and LDCs	703	751	790
II.10	Improved productivity and service quality of Lisbon operations	644	588	581
	Total	1,347	1,339	1,371

#### **Program 32: Resources by Cost Category**

(in thousands of Swiss francs)

	2018/19 Approved	2018/19 Budget after	2020/21 Proposed	Difference from 201 Approved Bu	
	Budget	Transfers	Budget	Amount	%
Personnel Resources					
Posts	898	1,128	1,160	262	29.2%
Temporary Staff	238	-	-	(238)	-100.0%
Other Staff Costs	-	-	-	-	n/a
Total A	1,136	1,128	1,160	24	2.1%
Non-personnel Resources					
Internships and WIPO Fellowships					
Internships	-	-	-	-	n/a
WIPO Fellowships	-	-	-	-	n/a
Sub-total	-	-	-	-	n/a
Travel, Training and Grants					
Staff Missions	46	72	46	-	0.0%
Third-party Travel	15	23	15	-	0.0%
Training & Related Travel Grants	-	-	-	-	n/a
Sub-total	61	95	61	-	0.0%
Contractual Services					
Conferences	100	78	100	-	0.0%
Publishing	-	-	-	-	n/a
Individual Contractual Services	-	16	-	-	n/a
Other Contractual Services	50	21	50	-	0.09
Sub-total	150	115	150	-	0.0%
Finance Costs	-	-	-		
Sub-total	-	-	-	-	n/a
Operating Expenses					
Premises & Maintenance	-	-	-	-	n/a
Communication	-	-	-	-	n/a
Representation & Other Operating Expenses	-	1	-	-	n/a
UN Joint Services	-	-	-	-	n/a
Sub-total	-	1	-	-	n/a
Equipment and Supplies					
Furniture & Equipment	-	-	-	-	n/a
Supplies & Materials	-	-	-	-	n/
Sub-total	-	-	-	-	n/
Total B	211	211	211	-	0.09
TOTAL	1,347	1,339	1,371	24	1.89
POSTS	2	3	3	1	

#### Funds in Trust Potentially Available for Programming in 2020/211

Fund-in-Trust (FIT)	Balance as of December 31, 2018	Estimated Contributions 2019 <sup>2</sup>	Estimated Expenditures end 2019	Expected Balance end 2019	Estimated Contributions 2020/21 <sup>2</sup>	Estimated Amount Available for Programming in 2020/21
Program 32						
Italy (Junior Professional Officers)	17	-	-	17	-	17
TOTAL	17	-	-	17	-	17

<sup>&</sup>lt;sup>1</sup> The figures do not include interest and exchange rate adjustments. These funds generally provide for activities spanning a period of time exceeding or overlapping with a single biennium.

<sup>&</sup>lt;sup>2</sup> The estimated contributions in 2019 and 2020/21 are indicative and are based on previous funding patterns. They do not represent Member States' commitments except in those cases where the FIT Agreement includes such a commitment. Annual contributions may vary.

#### **PROGRAM 7**

#### WIPO Arbitration and Mediation Center



#### Implementation Strategies

- Enhance awareness among stakeholders of IP alternative dispute resolution (ADR) options, through intensified
  collaboration with other WIPO Programs, WIPO External Offices, IP and ADR associations, and WIPO neutrals, by
  organizing training and capacity-building programs and webinars and through the upgrading of online and offline
  information materials in different languages;
- Strengthen the attractiveness of WIPO arbitration and mediation services in a competitive market by upgrading and adapting marketing infrastructure, case procedures and party facilities to the evolving needs of users;
- Engage with IP owners, users, and Member State IP institutions to promote the use
  of IP ADR, including, where appropriate, establishing mechanisms adapted to the
  features of recurrent disputes in their areas of activity, noting, inter alia, the WIPO
  ADR Guide for Courts and IP Offices;
- Cluster A
  DA Rec 1,
  6, 10
- Increase the attractiveness of WIPO domain name dispute resolution services in a competitive market by upgrading and adapting case procedures and IT infrastructure to the evolving needs of users;
- Inform and meet demand from country code top-level Domains (ccTLDs) to establish
  and upgrade best-practice dispute resolution mechanisms, including by collaborating with regional ccTLD
  associations, other WIPO Programs, and WIPO External Offices;
- Monitor and participate in processes undertaken by the Internet Corporation for Assigned Names and Numbers (ICANN) for the review of trademark-based rights protection mechanisms in the Domain Name System, by actively taking part in ICANN meetings, participating in working groups, informing Member States, and engaging with IP associations.

### **Cross-Program Collaboration**



Risk(s)	Mitigation Action(s)
Reduced market recognition of WIPO arbitration and mediation services in connection with the establishment of further providers.	Leveraging the Center's position as the international IP ADR specialist; intensified collaboration with other WIPO Programs; participation in events through WIPO neutrals or online; collaboration with Member State IP institutions; further partnering with IP and ADR associations; maximizing the use of the Center's presence in Singapore and collaboration with WIPO External Offices for increased regional activity; working off new research on user practices and expectations; upgrading of marketing infrastructure.
Decrease in UDRP filing, affecting WIPO DNS policy influence and Center status in DNS ADR; pressure on ICANN mechanisms (including from UDRP/URS review) and Center primacy in DNS ADR; challenge to Center case administration and policy development roles; URS use and further provider accreditation causing decrease in UDRP filing; fragmentation of and competition within DNS.	Increasing user-friendliness; adjusting UDRP procedures (where ICANN-tolerated); active participation in ICANN UDRP/URS review; more partnering with IP and related associations; prioritizing case administration and policy development resources to strike balance between "staying in the market" and adding specific WIPO value.

# **Expected Results and Performance Indicators**

Expected Result	Performance Indicators	Baselines	Targets
II.7 International and domestic intellectual property disputes are increasingly prevented or resolved through WIPO mediation, arbitration and other alternative dispute resolution methods	Increased use of alternative dispute resolution services and clauses in intellectual property transactions and registrations, including through WIPO procedures	595 disputes and 434 bons offices (cumulative per end 2018) 7,845 queries (2017/18) 3.2 million Web visits (2017/18) 4,365 participants at Center events (2017/18) 13,780 participants at events involving Center representation (2017/18) 6,562 subscribers to Newsletter (cumulative per end 2018)	<ul> <li>175 additional disputes and bons offices</li> <li>7,500 additional queries</li> <li>3.0 million additional Web visits</li> <li>2,000 participants at Center events</li> <li>10,000 participants at events involving Center representation</li> <li>300 additional subscribers to Newsletter</li> </ul>
	Alternative dispute resolution policies to which the Center has contributed in respect of their development or support	<ul> <li>57 schemes adopted (cumulative per end 2018)</li> <li>8 schemes supported (cumulative per end 2018)</li> </ul>	<ul><li> 6 additional schemes adopted</li><li> 4 additional schemes supported</li></ul>
II.8 Effective intellectual property protection in the gTLDs and the	No. of UDRP based gTLD and ccTLD cases administered by the Center	<ul> <li>37,775 gTLD cases administered by the Center (cumulative per end 2018)</li> </ul>	- 4,000 additional gTLD cases
ccTLDs		<ul> <li>4,869 ccTLD-only cases administered by the Center (cumulative per end 2018)</li> </ul>	- 475 additional ccTLD-only cases
	Dispute resolution policies in the Domain Name System to which the	76 ccTLD policies adopted (cumulative per end 2018)	2 additional ccTLD policies adopted
	Center has contributed in respect of their development or support	14 ccTLD policies supported (cumulative per end 2018) 4 gTLD policies	4 ccTLD policies supported  Implementation in the Domain Name System of WIPO policy and process recommendations

### Resources for Program 7

The overall resources for the Program in the 2020/21 biennium reflect an increase of 11.6 per cent compared to the 2018/19 Approved Budget.

The increase in non-personnel resources is due to an additional provision for fellowships to support the increased workload related to domain name and IP ADR cases.

The increase in personnel resources results from the addition of a position in support of IP ADR, the regularization of a General Service temporary position, and the addition of a temporary resource for domain name dispute resolution.

The increase in resources under ER II.7 and ER II.8, as compared to the 2018/19 Approved Budget, reflects the above-mentioned increases.

#### Program 7: Resources by Result

(in thousands of Swiss francs)

	Expected Result No. and Description	2018/19 Approved Budget	2018/19 Budget after Transfers	2020/21 Proposed Budget
11.7	International and domestic intellectual property disputes are increasingly prevented or resolved through WIPO mediation, arbitration and other alternative dispute resolution methods	4,212	4,170	4,643
11.8	Effective intellectual property protection in the gTLDs and the ccTLDs	7,110	7,099	7,998
	Total	11,322	11,269	12,641

#### Program 7: Resources by Cost Category

	2018/19 Approved	proved Budget after	2020/21 Proposed Budget		from 2018/19 roved Budge
	Budget	Transfers		Amount	9
Personnel Resources					
Posts	7,232	7,147	8,000	768	10.6%
Temporary Staff	908	912	1,001	93	10.29
Other Staff Costs	-	-	-	-	n/
Total A	8,140	8,058	9,001	860	10.69
Non-personnel Resources					
Internships and WIPO Fellowships					
Internships .	54	13	54	-	0.0
WIPO Fellowships	2,223	2,485	2,734	511	23.0
Sub-total	2,277	2,498	2,788	511	22.5
Travel, Training and Grants					
Staff Missions	355	300	338	(17)	-4.79
Third-party Travel	148	138	182	34	23.0
Training & Related Travel Grants	15	-	-	(15)	-100.0
Sub-total	518	438	520	3	0.5
Contractual Services					
Conferences	93	90	117	24	25.4
Publishing	65	50	65	0	0.3
Individual Contractual Services	180	52	60	(120)	-66.7
Other Contractual Services	-	36	30	30	n
Sub-total Sub-total	338	228	272	(66)	-19.5
Finance Costs	-	-	-		
Sub-total	-	-	-	-	n
Operating Expenses					
Premises & Maintenance	10	10	10	-	0.0
Communication	10	8	11	1	10.0
Representation & Other Operating Expenses	23	15	19	(4)	-18.8
UN Joint Services	-	-	-	-	n
Sub-total	43	32	40	(3)	-7.8
Equipment and Supplies					
Furniture & Equipment	-	-	-	-	n
Supplies & Materials	6	16	20	14	233.3
Sub-total	6	16	20	14	233.3
Total B	3,182	3,211	3,640	458	14.49
TOTAL	11,322	11,269	12,641	1,319	11.6
POSTS	19	19	21	2	

#### Funds in Trust Potentially Available for Programming in 2020/211

Fund-in-Trust (FIT)	Balance as of December 31, 2018	Estimated Contributions 2019 <sup>2</sup>	Estimated Expenditures end 2019	Expected Balance end 2019	Estimated Contributions 2020/21 <sup>2</sup>	Estimated Amount Available for Programming in 2020/21
Program 7						
Republic of Korea (Promotion of ADR Services)	175	89	133	131	178	309
Total	175	89	133	131	178	309

<sup>&</sup>lt;sup>1</sup>The figures do not include interest and exchange rate adjustments. These funds generally provide for activities spanning a period of time exceeding or overlapping with a single biennium

<sup>&</sup>lt;sup>2</sup> The estimated contributions in 2019 and 2020/21 are indicative and are based on previous funding patterns. They do not represent Member States' commitments except in those cases where the FIT Agreement includes such a commitment. Annual contributions may vary.

# Strategic Goal III FACILITATING THE USE OF IP FOR DEVELOPMENT

Expected Result	Performance Indicators	Responsible Program(s)
III.1 National IP strategies and plans	No. of countries that are in the process of formulating national IP strategies	Program 9 Program 10
consistent with national development objectives	No. of countries that have adopted national IP strategies	Program 9
	No. of countries that are in the process of implementing national IP strategies and IP development plans	Program 9
	No. of countries having developed national IP strategies or IP plans, dovetailed with national development goals	Program 10
III.2 Enhanced human resource	No. and % of participants providing positive feedback with general awareness raising and promotional activities on trademarks, industrial designs and geographical indications	Program 2
capacities able to deal with the broad range of requirements for	ABC - number of accessible books produced by local partners/NGOs involved in capacity building projects	Program 3
the effective use of IP for development in developing countries, LDCs and countries	No. of countries that have taken measures to advance the development of their copyright framework	Program 3
with economies in transition	Level of satisfaction of participants in general awareness raising and promotional activities related to GRs, TK and TCEs	Program 4
	No. of participants in training and capacity-building activities on GRs, TK and/or TCEs who obtain a 50% or higher score in a short multiple choice substantive questionnaire	Program 4
	% of participants in WIPO events who express satisfaction with the content and organization of these events	Program 9
	% of participants in WIPO workshops who apply the skills learned in their work/enterprise	Program 9
	% of national and regional IP experts used as resource persons in WIPO events	Program 9
	No. and % of participants in training and capacity-building activities who obtain a 60% or higher score in a short multiple choice substantive questionnaire	Program 9
	No. of countries engaged in South-South Cooperation	Program 9
	No. of countries that have implemented tailored, competency-based IP learning management systems/programs (Asia and the Pacific)	Program 9
	No. of countries in transition having established annual IP training programs and/or courses for IP Professionals	Program 10
	% of trained IP professionals and IP Officials using upgraded skills in their work	Program 10
	% of trainees who are satisfied with WIPO Academy's Professional Development Program (PDP) training programs	Program 11
	% of PDP course participants using enhanced IP knowledge and skills in their work	Program 11
	% increase in no. of participants following the Academy's DL courses	Program 1
	Exam pass rate in advanced DL courses	Program 11
	No. of national start-up academies created which have become sustainable	Program 11
	Level of satisfaction of participants in WIPO training and capacity-building activities	Program 17
	No. of hosting arrangements for developing country scientists	Program 18
	% of policy makers, governments officials, IP practitioners and other targeted groups, including universities, CMOs, journalists, with enhanced understanding of IP policies, and how to effectively use IP development	Program 20
	Level of satisfaction of participants in judicial training	Program 21
	% of participants in WIPO training and capacity building activities from TMOs in universities or research organizations who apply the enhanced knowledge and upgraded skills in their work	Program 30
III.3 Mainstreaming of the DA	DA principles and activities related to its implementation are integrated across WIPO programs	Program 8
recommendations in the work of WIPO	Effective implementation of the recommendations of the Independent Review of DA and its monitoring and reporting progress to CDIP	Program 8
	Reporting on the CDIP decision on the External Review of WIPO Technical Assistance in the Area of Cooperation for Development and effective implementation of any new decision	Program 8
	Implementation and continued enhancement of the mechanism for the development, implementation, monitoring, and evaluation of DA projects and activities	Program 8

Expected Result	Performance Indicators	Responsible Program(s)
	Level of Member States' satisfaction with WIPO's dissemination of information on DA and its implementation	Program 8
	No. of Programs which substantively report on the extent to which DA Recommendations, as reflected in the Program and Budget, have guided their work	Program 8
III.4 Strengthened cooperation	% of participants in rights management capacity-building activities reporting concrete steps based on training	Program 3
arrangements with institutions in	No. of trained CMOs taking concrete steps on collection and distribution of remuneration	Program 3
developing countries, LDCs and countries in transition tailored to	No. of matches catalyzed through WIPO Match	Program 9
their needs	No. of arrangements with institutions in developing countries and LDCs to promote the effective use of the IP systems	Program 9
	No. of established partnerships	Program 10
III.6 Increased capacity of SMEs,	No. of academic institutions having developed and/or improved their IP policies	Program 9 Program 30
universities and research institutions to successfully use IP	No. of new trademarks, collective/certification marks, GIs and designs registered by SMEs (Asia and the Pacific)	Program 9
to support innovation	Level of satisfaction of participants in WIPO training and capacity building activities	Program 30
	% of assisted SME support institutions that use WIPO tools and materials in their training programs and/or advisory services on IP asset management	Program 30
	No. of unique page views of the university and SME websites	Program 30

#### **PROGRAM 8**

#### **Development Agenda Coordination**



### Implementation Strategies

- Assist the Committee on Development and Intellectual Property (CDIP) in carrying out its mandate to discuss, implement, monitor, assess and report on all adopted recommendations by the Committee, and to debate IP and development-related issues as agreed by the Committee;
- Manage and coordinate the Development Agenda (DA) implementation process and ensure that the 45 adopted DA Recommendations are integrated and mainstreamed into all activities of the Organization;
- Focus on the implementation of key priorities, including: (i) the strengthening of the mainstreaming of the DA; (ii)
  Member States agreed recommendations emanating from the Independent Review of the Development Agenda; (iii)
  the decisions related to the six-point proposal on WIPO Technical Assistance in the Area of Cooperation for
  Development; (iv) the mechanism for updating the database on flexibilities in the IP system and coordinating
  measures to ensure a better dissemination of its content; and (v) the reporting on WIPO's contribution to the
  Sustainable Development Goals (SDGs);
- Continue to facilitate negotiation processes among Member States and propose strategies for further implementing DA recommendations, while ensuring effective implementation, monitoring, evaluation and reporting of DA projects and mainstreamed activities;
- Provide assistance to other Programs in the implementation of DA recommendations and ensure, notably, that DA
  principles continue to guide WIPO's technical assistance activities;
- Raise awareness and disseminate information on DA-related matters and support new projects as well as activities proposed by Member States;
- Continue to undertake other IP and development-related activities as requested by the CDIP and the General
  Assembly, such as conferences and seminars, in particular, an International Conference on IP and Development.

### **Cross-Program Collaboration**



Risk(s)	Mitigation Action(s)
Divergent Member States' views regarding the mainstreaming of DA recommendations in the work of WIPO.	Engage in regular consultations with Member States aimed at facilitating the convergence of Member State views on the mainstreaming of DA recommendations.

### **Expected Results and Performance Indicators**

Expected Result	Performance Indicators	Baselines	Targets
III.3 Mainstreaming of the DA recommendations in the work of WIPO	DA principles and activities related to its implementation are integrated across WIPO programs	During the 2016/17 biennium:  - 12 Programs were involved in implementing CDIP approved activities; and  - 23 Programs reflected mainstreaming of DA in their work	Continued involvement of the various Programs in the implementation of DA activities and the integration of their outcomes in their work
	Effective implementation of the recommendations of the Independent Review of DA and its monitoring and reporting progress to CDIP	Member States Inputs on the Way Forward on the Modalities and Implementation Strategies of the Adopted Recommendations of the Independent Review Recommendations contained in document CDIP/22/4 Rev <sup>21</sup> continued to be on the agenda of the CDIP in 2018.	Recommendations approved by the CDIP effectively implemented
	Reporting on the CDIP decision on the External Review of WIPO Technical Assistance in the Area of Cooperation for Development and effective implementation of any new decision	Decision by CDIP/18 to implement the proposal contained in Appendix I of the Summary by the Chair of CDIP/18 <sup>22</sup> continued to be implemented in 2018.	6 items in the decision containing multiple actions effectively implemented
	Implementation and continued enhancement of the mechanism for the development, implementation, monitoring, and evaluation of DA projects and activities	Current procedures for the implementation of DA recommendations as established in the Organization	Enhanced mechanism that incorporates recommendations of the independent evaluations of projects and the Independent Review of DA approved by the CDIP
	Level of Member States' satisfaction with WIPO's dissemination of information on DA and its implementation	81.25% (2018)	80%
	No. of Programs which substantively report on the extent to which DA Recommendations, as reflected in the Program and Budget, have guided their work	21 Programs (2016/17)	Maintain

### Resources for Program 8

The overall resources for the Program in the 2020/21 biennium show an increase of 6.8 per cent compared to the 2018/19 Approved Budget.

The slight decrease in personnel resources reflects the personnel costing for 2020/21, which takes into account the reduction of the PAM for Geneva, effective on June 1, 2018. This is partially offset by the reclassification upwards of one post.

The increase in non-personnel resources reflects the DA Project "Enhancing the Use of IP in the Software Sector in African Countries", reflected under ER III.2.

<sup>&</sup>lt;sup>21</sup> CDIP/22/4 REV. <sup>22</sup> CDIP/8/INF/1</sup>

#### Program 8: Resources by Result

(in thousands of Swiss francs)

	Expected Result No. and Description	2018/19 Approved Budget	2018/19 Budget after Transfers	2020/21 Proposed Budget
III.2	Enhanced human resource capacities able to deal with the broad range of requirements for the effective use of IP for development in developing countries, LDCs and countries with economies in transition	-	-	261
III.3	Mainstreaming of the DA recommendations in the work of WIPO	3,455	3,658	3,430
	Total	3,455	3,658	3,691

#### **Program 8: Resources by Cost Category**

				2020/21 Proposed		from 2018/19 roved Budge
	Budget	Transfers	Budget	Amount	9	
Personnel Resources						
Posts	1,975	2,130	1,932	(42)	-2.19	
Temporary Staff	272	325	289	17	6.39	
Other Staff Costs	-	-	-	-	n/	
Total A	2,246	2,456	2,221	(25)	-1.1	
Non-personnel Resources						
Internships and WIPO Fellowships						
Internships	-	12	-	-	n	
WIPO Fellowships	-	-	-	-	n	
Sub-total	-	12	-	-	n	
Travel, Training and Grants						
Staff Missions	30	28	70	40	133.3	
Third-party Travel	558	532	608	50	9.0	
Training & Related Travel Grants	-	-	-	-	n	
Sub-total Sub-total	588	560	678	90	15.3	
Contractual Services						
Conferences	531	523	531	-	0.0	
Publishing	-	-	15	15	n	
Individual Contractual Services	80	96	176	96	120.0	
Other Contractual Services	-	-	60	60	n	
Sub-total	611	619	782	171	28.0	
Finance Costs	-	-	-			
Sub-total	-	-	-	-	n	
Operating Expenses						
Premises & Maintenance	-	-	-	-	n	
Communication	-	-	-	-	n	
Representation & Other Operating Expenses	10	12	10	-	0.0	
UN Joint Services	-	-	-	-	n	
Sub-total	10	12	10	-	0.0	
Equipment and Supplies						
Furniture & Equipment	-	-	-	-	n	
Supplies & Materials	-	-	-	-	n	
Sub-total	-	-	-	-	n	
Total B	1,209	1,203	1,470	261	21.6	
TOTAL	3,455	3,658	3,691	236	6.8	
POSTS	6	7	6	-		
of which						
Development Agenda Project			261			

#### **PROGRAM 9**

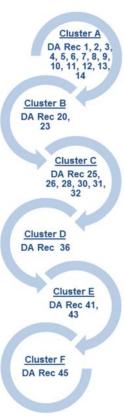
### Africa, Arab, Asia and the Pacific, Latin America and the Caribbean Countries, Least Developed Countries



### Implementation Strategies

Coordinate WIPO's development-oriented, demand-driven and transparent technical assistance, through the Regional Bureaus and, where relevant, WIPO's External Offices. The distinctiveness and priorities of Members States, particularly Least Developed Countries (LDCs), the specificities of their geographical regions and gender mainstreaming will be taken duly into account. Priority areas of cooperation in the biennium will include:

- National IP Strategies and Plans (NIPs). Assist in the development, formulation and
  implementation of NIPs addressing the specific needs of each country, in consultation
  with local stakeholders to ensure national ownership and sustainability, and using the
  project-based methodology and tools developed by the Organization; continue to
  develop and coordinate the implementation of country plans based on the needs and
  priorities of recipient countries in which the process of adopting IP Strategies and
  Plans has not been initiated or is still ongoing;
- Global Infrastructure. Increase the efficiency and transparency of national IP registration systems by strengthening the technical infrastructure in national IP Offices;
- Legal and Normative Framework. Formulate and modernize national and regional IP legislative and regulatory frameworks;
- Capacity Building. Enhance professional capacities and create a pool of IP experts to better protect and commercialize IP assets, including on export markets, through the provision of a range of competence-based learning and training programs, working closely with academic institutions and industry;
- Program mainstreaming. Support the creation of an enabling environment for the
  mainstreaming of IP-related technical assistance, especially resulting from the
  implementation of DA Recommendations, by applying consolidated methodologies
  aimed at promoting innovation and business competitiveness;
- Awareness, Promotion & Outreach. Promote accession to WIPO-administered treaties; strengthen the ecosystem for technology absorption, innovation and utilization or commercialization of IP assets through awareness-raising on the importance of IP protection, outreach and creation of a network of IP users, including regional IP organizations, and technology generators;
- South-south Cooperation & Triangular Cooperation (SSC/TC). Continue facilitating
  the creation of partnerships on IP-related technical assistance through the WIPO Match web
  platform; implement and report on SSC/TC activities and liaise with other UN agencies supported by the dedicated
  SSC/TC focal point;
- Least Developed Countries. Continue strengthening the utilization of Appropriate Technologies in line with the
  Istanbul Programme of Action and provide reports to the UN thereon; promote national invention and innovation in
  cooperation with research centres, higher education institutions and the business sector; maximize joint training
  programs with development partners of LDCs; undertake sectoral studies on the use of IP in areas of importance for
  development such as agriculture, health and education, taking duly into account gender considerations; publish
  success stories on the use of Appropriate Technologies;
- Business competitiveness. Strengthen the competitiveness of different economic/productive sectors (e.g. agrobusiness, handicrafts, fashion and design industries, culture and tourism) by supporting stakeholders in the development of appropriate IP strategies and capacities, including for export purposes; facilitate the use of global IP systems for IP protection of their products and services in foreign markets.



# **Cross-Program Collaboration**



# Risks and Mitigation Actions

Risk(s)	Mitigation Action(s)
Political change leading to changes to IP policy may cause revision to the work plans of the countries concerned and reduce the scope of and/or delay the delivery of WIPO services.	Flexibility retained to make adjustments in work plans for individual countries.
Political instability in Member States and the resulting change in UN security assessment may result in delays in technical assistance delivery.	Monitoring the situation with IP Offices and other stakeholders to develop alternative plans.

# **Expected Results and Performance Indicators**

Expected Result	Performance Indicators	Baselines	Targets
I.2 Tailored and balanced IP legislative, regulatory and policy frameworks	No. and % of Member States satisfied with the legislative and policy advice provided	- Program 1: 91% based on 9 responses (2018) - Program 2: 100% based on 6 responses (2018) - Program 3: 95% based on 6 responses (2018)	85%
II.1 Wider and more effective use of the PCT system for filing international patent applications, including by developing countries and LDCs	No. of PCT applications originating from developing countries and LDCs	76,883 (2018)	3.5% annual increase
II.3 Wider and more effective use of the Hague system, including by	Membership of the Geneva (1999) Act <sup>23</sup>	58 Members (as of December 31, 2018)	70 Members
developing countries and LDCs	No. of Hague applications originating from developing countries and LDCs	1,105 (2018)	23% increase (2020) 9% increase (2021)

 $<sup>^{23}</sup>$  Based on date of entry into force as opposed to the date of deposit of instrument

Expected Result	Performance Indicators	Baselines	Targets
II.5 Wider and more effective use of the Madrid System, including by	Total Membership of the Madrid System <sup>24</sup>	102 members covering 118 countries (as of December 31, 2018)	6 additional members (3 per year) in 2020/21
developing countries and LDCs	No. of Madrid System applications originating from developing countries and LDCs	10,048 in 2018	4% annual increase
II.7 International and domestic intellectual property disputes are increasingly prevented or resolved through WIPO mediation, arbitration and other alternative dispute resolution methods	Alternative dispute resolution policies to which the Center has contributed in respect of their development or support	25 schemes adopted (cumulative per end 2018)	3 additional scheme adopted <sup>25</sup>
II.9 Wider and more effective use of the Lisbon System, including by developing countries and LDCs	No. of international registrations from developing countries and LDCs in force under the Lisbon System	128 out of 1,012 (end 2018)	141 out of 1,062
III.1 National IP strategies and plans consistent with national development objectives	No. of countries that are in the process of formulating national IP strategies	<ul> <li>Africa (3)</li> <li>Arab region (4)</li> <li>Asia and the Pacific (13)</li> <li>Latin America and the Caribbean (9)</li> <li>8 LDCs included in the above regional breakdown (end 2018)</li> </ul>	<ul> <li>Africa (3 additional)</li> <li>Arab region (2 additional)</li> <li>Asia and the Pacific (2 additional)</li> <li>Latin America and the Caribbean (7 additional)</li> </ul>
	No. of countries that have adopted national IP strategies	<ul> <li>Africa (27 cumulative)</li> <li>Arab region (2 cumulative)</li> <li>Asia and the Pacific (12 cumulative)</li> <li>Latin America and the Caribbean (9 cumulative)</li> <li>23 LDCs included in the above regional breakdown (cumulative end 2018)</li> </ul>	<ul> <li>Africa (3 additional)</li> <li>Arab region (2 additional)</li> <li>Asia and the Pacific (3 additional)</li> <li>Latin America and the Caribbean (4 additional)</li> </ul>
	No. of countries that are in the process of implementing national IP strategies and IP development plans	<ul> <li>Africa (32 cumulative)</li> <li>Arab region (2 cumulative)</li> <li>Asia and the Pacific (12 cumulative)</li> <li>Latin America and the Caribbean (10 cumulative)</li> <li>23 LDCs included in the above regional breakdown (cumulative end 2018)</li> </ul>	<ul> <li>Africa (10 additional)</li> <li>Arab region (2 additional)</li> <li>Asia and the Pacific (2 additional)</li> <li>Latin America and the Caribbean additional)</li> </ul>
	No. of countries that are revising their IP strategies	None (end 2018)	<ul> <li>Africa (1 additional)</li> <li>Arab region (1 additional)</li> <li>Asia and the Pacific (1 additional)</li> <li>Latin America and the Caribbean additional)</li> </ul>
III.2. Enhanced human resource capacities able to deal with the broad range of requirements for the effective use of IP for development in developing countries, LDCs and countries with economies in	% of participants in WIPO events who express satisfaction with the content and organization of these events	<ul> <li>Africa (95%)</li> <li>Arab region (94.7%)</li> <li>Asia and the Pacific (93%)</li> <li>Latin America and the Caribbean (97.5%)</li> <li>LDCs (90%)</li> <li>(2018)</li> </ul>	<ul> <li>Africa (85%)</li> <li>Arab region (90%)</li> <li>Asia and the Pacific (90%)</li> <li>Latin America and the Caribbean (90%)</li> <li>LDCs (95%)</li> </ul>
transition	% of participants in WIPO workshops who apply the skills learned in their work/enterprise	<ul> <li>Africa (80%)</li> <li>Arab region (92%)</li> <li>Asia and the Pacific (90%)</li> <li>Latin America and the</li> <li>Caribbean (92%)</li> <li>LDCs (85%)</li> <li>(2018)</li> </ul>	<ul> <li>Africa (80%)</li> <li>Arab region (70%)</li> <li>Asia and the Pacific (90%)</li> <li>Latin America and the Caribbean (80%)</li> <li>LDCs (85%)</li> </ul>

<sup>&</sup>lt;sup>24</sup> Based on date of entry into force as opposed to the date of deposit of instrument <sup>25</sup> In regions covered by Program 9

Expected Result	Performance Indicators	Baselines	Targets
	% of national and regional IP experts used as resource persons in WIPO events	<ul> <li>Africa (90%)</li> <li>Arab region (72%)</li> <li>Asia and the Pacific (56%)</li> <li>Latin America and the Caribbean (85%)</li> <li>LDCs (75%)</li> <li>(2018)</li> </ul>	<ul> <li>Africa (80%)</li> <li>Arab region (70 %)</li> <li>Asia and the Pacific (50%)</li> <li>Latin America and the Caribbean (80%)</li> <li>LDCs (85%)</li> </ul>
	No. and % of participants in training and capacity-building activities who obtain a 60% or higher score in a short multiple choice substantive questionnaire	Asia and the Pacific (93%) (2018)	Asia and the Pacific (80%)
	No. of countries engaged in South- South Cooperation	123 (end 2018)	125 (end 2021)
	No. of countries that have implemented tailored, competency-based IP learning management systems/programs (Asia and the Pacific)	tbd	2 countries (end 2021)
III.4 Strengthened cooperation arrangements with institutions in developing countries, LDCs and countries in transition tailored to	No. of arrangements with institutions in developing countries and LDCs to promote the effective use of the IP systems	<ul> <li>Africa (4 MOUs cumulative)</li> <li>Arab region (7 MOUs cumulative)</li> <li>Asia and the Pacific (19 projects cumulative)</li> <li>Latin America and the Caribbean</li> </ul>	<ul> <li>Africa (2 additional)</li> <li>Arab region (2 additional)</li> <li>Asia and the Pacific (1 additional)</li> <li>Latin America and the Caribbean</li> </ul>
countries in transition tailored to their needs		(15 cumulative)  - LDCs (17 regional/sub regional programs, 13 national programs cumulative) (end 2018)	(3 additional)  - LDCs (5 additional)
	No. of matches catalyzed through WIPO Match	4 matches catalyzed (cumulative end 2018)	20 cumulative (end 2021)
III.6 Increased capacity of SMEs, universities and research institutions to successfully use IP to support innovation	No. of academic institutions having developed and/or improved their IP policies	14 academic institutions (cumulative end 2018)	6 additional academic institutions globally <sup>26</sup>
	No. of new trademarks, collective/certification marks, GIs and designs registered by SMEs (Asia and the Pacific)	tbd	100 (end 2021)
IV.2 Enhanced access to, and use of, IP information by IP institutions and the public to promote innovation and creativity	No. of sustainable <sup>27</sup> national networks of TISCs	31 sustainable national networks Maturity Level 1: 1 Maturity Level 2: 23 Maturity Level 3, including the provision of value-added services <sup>28</sup> : 7 (cumulative end 2018)	<ul> <li>Africa: 1 additional</li> <li>Arab region: 1 additional</li> <li>Asia and the Pacific: 1 additional</li> <li>Latin America and the Caribbean: additional</li> </ul>
	No. of organizations, communities, individuals that applied and used the Appropriate Technology as a solution to identified development challenges in LDCs	16 organizations in 7 LDCs (cumulative end 2018)	3 additional organizations in LDCs

<sup>&</sup>lt;sup>26</sup> In regions covered by Program 9

<sup>&</sup>lt;sup>27</sup> Sustainable TISCs are financially and technically self-supporting institutions to which WIPO provides advice on demand. Sustainability is measured through the following levels of maturity:

- Maturity Level 1- (a) Signing of a Service Level Agreement (SLA) between WIPO and the National Focal Point; (b) signing of

<sup>-</sup> **Maturity Level 1**- (a) Signing of a Service Level Agreement (SLA) between WIPO and the National Focal Point; (b) signing of Institutional Agreements between the National Focal Point and TISC Host Institutions; and (c) provision of at least an annual report on national TISC activities; maturity Level 1 fully achieved when a + b + c.

<sup>-</sup> Maturity Level 2- Level 1 standards having been met plus the provision of basic patent information searches, e.g. state of the art patent searches; and

<sup>-</sup> Maturity Level 3- Level 2 standards having been met plus the provision of value added IP services, e.g. drafting of patent landscape reports.

<sup>&</sup>lt;sup>28</sup> Support and advice on patent analytical services, on IP asset management and commercialization, Inventors Assistance Program (IAP), using and identifying inventions in the public domain, dispute resolution services, patent drafting.

Expected Result	Performance Indicators	Baselines	Targets
	Identified Appropriate Technology in use by local communities in developing countries and LDCs	9 communities:  - Africa (8)  - Asia and the Pacific (1) (cumulative end 2018)	2 additional projects in 2 additional communities
	Projects replicated in in other local communities in developing countries and LDCs	None (cumulative end 2018)	2 projects in 2 communities (end 2021)
	Institutions established to continue working on Appropriate Technology in developing countries and LDCs	11 institutions (cumulative end 2018)	3 additional institutions
	Continuation and expansion of national technological capacity building programs on Appropriate Technology in LDCs	19 programs (cumulative end 2018)	3 additional programs
	Utilization of Appropriate Technology for economic development included in the national innovation and IP policies and strategies in LDCs	2 (cumulative end 2018)	2 additional LDCs
	No. of technology transfer projects/programs initiated by developing countries	27 (cumulative end 2018)  - Arab region (2)  - Asia and the Pacific (22)  - Latin America and the Caribbean (3)	Africa (5) Arab region (1) Asia and the Pacific (1) Latin America and the Caribbean (1)
IV.4 Enhanced technical and knowledge infrastructure for IP Offices and other IP institutions leading to better services (cheaper, faster, higher quality) to their stakeholders and better outcome of IP Administration	Average Service Level of IP Offices assisted (ranging from 1 to 5)	Overall average: 3.2  - Africa: 3.2  - Arab region: 3.2  - Asia and the Pacific: 3.5  - Latin America and the Caribbean: 3.1	Overall average of 3.3
	No. of Offices that have fully implemented the recommendations of the IP Office Diagnostic Report (Asia and the Pacific)	Implementing: tbd Fully Implemented: none	Implementing: 2 countries Fully Implemented: 1 country

# Resources for Program 9

The overall resources for the Program in the 2020/21 biennium show a decrease of 6.4 per cent compared to the 2018/19 Approved Budget.

The decrease in personnel resources is primarily due to the redeployment of one post to the External Offices. The decrease also reflects the personnel costing for 2020/21, which takes into account the reduction of the PAM for Geneva, effective on June 1, 2018. The decrease in resources for temporary staff is the result of the regularizations of three continuing functions.

The increase in non-personnel resources in 2020/21 reflects an enhanced focus on Appropriate Technology projects in LDCs.

The redistribution of resources across Expected Results are primarily driven by an enhanced focus on: (i) the promotion of the international registrations systems (ERs II.1, II.3 and II.5) and capacity building for technology transfer stakeholders (ER IV.2) in the Asia and the Pacific region; and (ii) collaboration with organizations and institutions in the area of IP and technology development (ER III.4) and the transfer, adaptation and use of appropriate technology (ER IV.2) in LDCs.

#### Funds in Trust Potentially Available for Programming in 2020/211

(in thousands of Swiss francs)

Fund-in-Trust (FIT)	Balance as of December 31, 2018	Estimated Contributions 2019 <sup>2</sup>	Estimated Expenditures end 2019	Expected Balance end 2019	Estimated Contributions 2020/21 <sup>2</sup>	Estimated Amount Available for Programming in 2020/21
Program 9						
El Salvador	55	-	10	45	-	45
France (Industrial Property)	126	300	426	-	600	600
Ibero-American Program on Industrial Property	196	60	50	206	-	-
Italy	110	-	110	-	-	-
Japan (Industrial Property)3	3,092	3,830	4,170	2,752	7,660	10,412
Japan (Industrial Property/Africa - LDCs)	1,312	1,600	1,700	1,212	3,200	4,412
Mexico	144	-	70	74	-	74
Republic of Korea (Industrial Property)	1,235	650	550	1,335	1,300	2,635
Spain	207	180	286	101	360	461
Uruguay	102	-	20	82	-	82
The United Arab Emirates	-	100	100	-	-	-
Total	6,579	6,720	7,491	5,808	13,120	18,721

<sup>&</sup>lt;sup>1</sup> The figures do not include interest and exchange rate adjustments. These funds generally provide for activities spanning a period of time exceeding or overlapping with a single biennium.

#### Program 9: Resources by Result

	Expected Result No. and Description	2018/19 Approved Budget	2018/19 Budget after Transfers	2020/21 Proposed Budget
1.2	Tailored and balanced IP legislative, regulatory and policy frameworks	609	587	680
11.1	Wider and more effective use of the PCT system for filing international patent applications	444	473	687
II.3	Wider and more effective use of the Hague system, including by developing countries and LDCs	395	361	687
II.5	Wider and more effective use of the Madrid System, including by developing countries and LDCs	508	557	975
II.7	International and domestic intellectual property disputes are increasingly prevented or resolved through WIPO mediation, arbitration and other alternative dispute resolution methods	428	218	213
11.9	Wider and more effective use of the Lisbon system, including by developing countries and LDCs	-	-	70
III.1	National IP strategies and plans consistent with national development objectives	8,626	7,624	5,901
III.2	Enhanced human resource capacities able to deal with the broad range of requirements for the effective use of IP for development in developing countries, LDCs and countries with economies in transition	7,960	8,337	8,223
III.3	Mainstreaming of the DA recommendations in the work of WIPO	224	246	304
III.4	Strengthened cooperation arrangements with institutions in developing countries, LDCs and countries in transition tailored to their needs	4,576	4,189	3,920
III.6	Increased capacity of SMEs, universities and research institutions to successfully use IP to support innovation	1,931	1,861	1,772
IV.2	Enhanced access to, and use of, IP information by IP institutions and the public to promote innovation and creativity	2,944	2,737	4,020
IV.4	Enhanced technical and knowledge infrastructure for IP Offices and other IP institutions leading to better services (cheaper, faster, higher quality) to their stakeholders and better outcome of IP administration	2,138	1,855	1,372
	Total	30,785	29,046	28,823

<sup>&</sup>lt;sup>2</sup> The estimated contributions in 2019 and 2020/21 are indicative and are based on previous funding patterns. They do not represent Member States' commitments except in those cases where the FIT Agreement includes such a commitment. Annual contributions may vary.

<sup>&</sup>lt;sup>3</sup> This FIT also includes several activities carried out under Programs 6, 9, 15, 20 and 31.

## Program 9: Resources by Cost Category

	2018/19 Approved	2018/19 Budget after	2020/21 Proposed		from 2018/19 oved Budget
	Budget	Transfers	Budget	Amount	%
. Personnel Resources					
Posts	20,510	19,194	19,646	(864)	-4.2%
Temporary Staff	1,787	1,293	588	(1,199)	-67.1%
Other Staff Costs	-	-	-	-	n/a
Total A	22,297	20,487	20,234	(2,063)	-9.3%
. Non-personnel Resources					
Internships and WIPO Fellowships					
Internships	-	-	-	-	n/a
WIPO Fellowships	-	145	-	-	n/a
Sub-total	-	145	-	-	n/a
Travel, Training and Grants					
Staff Missions	2,293	2,318	2,667	373	16.3%
Third-party Travel	3,251	2,609	2,456	(795)	-24.5%
Training & Related Travel Grants	160	212	40	(120)	-75.0%
Sub-total	5,704	5,140	5,162	(542)	-9.5%
Contractual Services					
Conferences	963	759	1,016	53	5.5%
Publishing	55	50	55	-	0.09
Individual Contractual Services	1,330	1,478	1,938	609	45.89
Other Contractual Services	409	916	389	(20)	-4.89
Sub-total	2,756	3,204	3,398	642	23.3%
Finance Costs	-	-	-		
Sub-total	-	-	-	-	n/a
Operating Expenses					
Premises & Maintenance	-	15	-	-	n/a
Communication	-	-	-	-	n/a
Representation & Other Operating Expenses	28	54	28	-	0.09
UN Joint Services	-	-	-	-	n/a
Sub-total	28	69	28	-	0.0%
Equipment and Supplies					
Furniture & Equipment	-	-	-		n/a
Supplies & Materials	-	0	-	-	n/a
Sub-total	<u>-</u>	0			n/a
Total B	8,488	8,559	8,588	100	1.29
TOTAL	30,785	29,046	28,823	(1,963)	-6.4%
POSTS	48	47	47	(1)	

## **PROGRAM 10**

## **Transition and Developed Countries**



## Implementation Strategies

- Provide demand-driven, balanced, effective and cost-efficient IP legislative and policy assistance to Member States, with a particular focus on sustainability of results and impact at the institutional and country levels;
- Promote the development, implementation and evaluation of tailored, balanced, long-term
  and results-oriented national IP strategies and country cooperation plans, with a view to
  further aligning WIPO's technical assistance with countries' strategic needs;
- Intensify the promotion of WIPO products and services in transition and developed
  countries through the Roving Seminars on WIPO Services and Initiatives, with full
  interaction of local stakeholders and IP Offices in beneficiary countries; develop tools to
  improve access to target audiences and enhance visibility of the events on the web, in
  social media, and among key trade associations; organize institutional visits, exchange
  programs and other forms of collaboration in partnership with targeted stakeholders;



- Extend the roving seminars on WIPO services, which, since 2013, have been organized in more than 100 locations, to developing countries and countries in transition, furthering the exchange of experiences in the use of WIPO services among stakeholders from other regions;
- Update the Guide on the Main WIPO Services in close coordination with relevant Programs, stakeholders and users concerned, to serve as a textual companion to the roving seminars on WIPO services.
- Strengthen the support to Member States for increasing the use of IP-based platforms and tools, with focused attention to universities and research institutions, enforcement bodies, the judiciary and CMOs. Deepen the understanding of relevant stakeholders of the current challenges of copyright in the digital age, as well as the interaction between IP and emerging technologies;
- Maximize the effectiveness and impact of WIPO's IP teaching initiatives and programs in Member States, including those offered through the WIPO Academy;
- Intensify the use of a two-phased evaluation approach, which provides for further improvement and tailoring of
  activities to the specific regional and national needs and which facilitates the streamlining of gender perspectives;
- Seek to ensure positive synergies and promote joint efforts to reach common IP objectives through close
  cooperation with, inter alia, the European Union (EU), the European Patent Organization (EPO), Eurasian Patent
  Organization (EAPO), the Inter-State Council for the Legal Protection and Enforcement of Intellectual Property
  (ICPIP), the Inter-parliamentary Assembly of the CIS Member States (IPACIS) and the Eurasian Economic
  Commission (EEC), with a view to maximizing the effectiveness of WIPO's technical assistance;
- Intensify the discussions on gender-related issues in IP through specific events on the subject.

# **Cross-Program Collaboration**



# Risks and Mitigation Actions

Risk(s)	Mitigation Action(s)
Economic and political changes might hamper or slowdown the implementation of national IP strategies.	Immediate follow-up communication when relevant change in country; advanced planning on all levels; maintaining relations with all stakeholders in the countries; provide flexibility in the cooperation plans.
Decisions taken at the international or national levels result in the loss of stakeholder commitment to actively engage in the implementation of activities that affect long term plans for enhancing human resource capacities in countries in transition.	Working closely with beneficiaries, donors and Members States; planning and coordination of all IP related matters with other international and national organizations and partners.

# **Expected Results and Performance Indicators**

Expected Result	Performance Indicators	Baselines	Targets
I.2 Tailored and balanced IP legislative, regulatory and policy frameworks	No. of transition countries with updated national laws and regulations	18 countries (cumulative as at end 2018)	7 countries in the biennium
	No. of ratifications by transition countries to WIPO administered treaties	531 ratifications by 29 transition countries (cumulative end 2018)	8 ratifications in the biennium
II.1 Wider and more effective use of the PCT system for filing international	No. of PCT applications originating from transition and developed countries	173,828 ( preliminary 2018)	3.5% annual increase
patent applications, including by developing countries and LDCs	% of participants satisfied with the roving seminars	tbd	80% of survey respondents are satisfied or highly satisfied
II.3 Wider and more effective use of the Hague system, including by developing countries and LDCs	No. of Hague System applications originating from transition and developed countries	4,273 (preliminary 2018)	23% increase (2020) 9% increase (2021)
II.5 Wider and more effective use of the Madrid System, including by developing countries and LDCs	No. of Madrid System applications originating from transition and developed countries	51,134 (preliminary 2018)	4% annual increase

Expected Result	Performance Indicators	Baselines	Targets
II.7 International and domestic intellectual property disputes are increasingly prevented or resolved through WIPO mediation, arbitration and other alternative dispute	Increased use of alternative dispute resolution services and clauses in intellectual property transactions and registrations, including through WIPO procedures, by parties from transition and developed countries	571 disputes and 318 bons offices involving parties from transition and developed countries (cumulative as at end 2018)	140 additional disputes and bons offices involving parties from transition and developed countries
resolution methods	Alternative dispute resolution policies to which the Center has contributed in respect of their development or support	22 schemes adopted in transition and developed countries (cumulative as at end 2018)	3 additional schemes adopted
II.9 Wider and more effective use of the Lisbon System, including by developing countries	No. of international registrations from transition and developed countries in force under the Lisbon System	884 out of 1,012 (end 2018)	2% increase per year
III.1 National IP strategies and plans consistent with national development objectives	No. of countries that are in the process of formulating national IP strategies	6 countries in the process formulating 1 country in the process of finalizing (end 2018)	4 additional countries
	No. of countries having developed national IP strategies or IP plans, dovetailed with national development goals	28 countries (cumulative end 2018)	4 additional countries
III.2 Enhanced human resource	No. of countries in transition having established annual IP training	25 programs/courses in 15 countries (cumulative end 2018)	2 new programs and/or courses established in baseline countries
capacities able to deal with the broad range of requirements for the effective use of IP for development in developing countries, LDCs and countries with economies in	programs and/or courses for IP Professionals		3 additional countries establishing annual IP training programs and/or courses for IP Professionals (2020/21)
transition	% of trained IP professionals and IP Officials using upgraded skills in their work	84% in 2018	80%
III.4 Strengthened cooperation arrangements with institutions in developing countries, LDCs and countries in transition tailored to their needs	No. of established partnerships	23 IP partnerships established (cumulative end 2018)	8 additional partnerships established

# Resources for Program 10

The overall resources in 2020/21 for the Program show a slight increase of 1 per cent as compared to the 2018/19 Approved Budget.

The upward adjustment in non-personnel resources reflects an enhanced focus on capacity building and awareness raising (ER III.2).

The decrease in the number of posts and associated personnel resources primarily reflects the reorganization of administrative support within the Department for Transition and Developed Countries, reducing the overall need for posts in the general service category. The staff in the professional category was reinforced with an additional temporary position.

The estimated resources by Expected Results in the 2020/21 biennium remain stable as compared to the 2018/19 Approved Budget.

#### **Program 10: Resources by Cost Category**

	2018/19 Approved	2018/19 Budget after	2020/21 Proposed		from 2018/19 oved Budge
	Budget	Transfers	Budget	Amount	9
. Personnel Resources					
Posts	6,781	6,534	6,488	(293)	-4.39
Temporary Staff	-	172	276	276	n/
Other Staff Costs	-	-	-	-	n/
Total A	6,781	6,706	6,764	(17)	-0.39
. Non-personnel Resources					
Internships and WIPO Fellowships					
Internships	58	36	58	-	0.09
WIPO Fellowships	-	-	-	-	n/
Sub-total	58	36	58	-	0.0
Travel, Training and Grants					
Staff Missions	601	489	611	10	1.7
Third-party Travel	455	427	545	90	19.8
Training & Related Travel Grants	-	-	-	-	n
Sub-total	1,056	916	1,156	100	9.5
Contractual Services					
Conferences	468	459	468	-	0.0
Publishing	29	28	29	-	0.0
Individual Contractual Services	217	258	217	-	0.0
Other Contractual Services	20	76	20	-	0.0
Sub-total	734	820	734	-	0.0
Finance Costs	-	-	-		
Sub-total	-	-	-	-	n.
Operating Expenses					
Premises & Maintenance	-	-	-	-	n
Communication	-	-	-	-	n
Representation & Other Operating Expenses	20	20	20	-	0.0
UN Joint Services	-	-	-	-	n
Sub-total	20	20	20	-	0.0
Equipment and Supplies					
Furniture & Equipment	15	15	15	-	0.0
Supplies & Materials	15	15	15	-	0.0
Sub-total	30	30	30	-	0.0
Total B	1,898	1,822	1,998	100	5.3
TOTAL	8,679	8,528	8,762	83	1.0
POSTS	17	17	16	(1)	

#### Program 10: Resources by Result

	Expected Result No. and Description	2018/19 Approved Budget	2018/19 Budget after Transfers	2020/21 Proposed Budget
1.2	Tailored and balanced IP legislative, regulatory and policy frameworks	822	874	876
II.1	Wider and more effective use of the PCT system for filing international patent applications	1,556	1,367	1,413
11.3	Wider and more effective use of the Hague system, including by developing countries and LDCs	670	592	612
II.5	Wider and more effective use of the Madrid System, including by developing countries and LDCs	852	782	810
11.7	International and domestic intellectual property disputes are increasingly prevented or resolved through WIPO mediation, arbitration and other alternative dispute resolution methods	597	527	505
11.9	Wider and more effective use of the Lisbon system, including by developing countries and LDCs	-	-	10
III.1	National IP strategies and plans consistent with national development objectives	1,462	1,600	1,611
III.2	Enhanced human resource capacities able to deal with the broad range of requirements for the effective use of IP for development in developing countries, LDCs and countries with economies in transition	1,726	1,781	1,975
III.4	Strengthened cooperation arrangements with institutions in developing countries, LDCs and countries in transition tailored to their needs	993	1,006	950
	Total	8,679	8,528	8,762

Cluster A

DA Rec 3, 10

Cluster F DA Rec 45

# PROGRAM 11 The WIPO Academy



# Implementation Strategies

- Further develop the WIPO Academy as the center of excellence for IP capacity building, specialized training and elearning;
- Provide affordable access to IP education and specialized training through introductory and advanced distance learning (DL) courses; professional development training for government officials; strategic cooperation with leading universities and national authorities to support IP higher education and jointly conduct IP Masters' programs; the establishment of IP training institutions in Member States; and delivery of a global program of WIPO Summer Schools;
- Ensure that professional development and DL courses are current and relevant to Member States' needs and priorities through regular review of course content and identification of new and topical issues in the area of IP education and training; enhance course assessment methods to help ensure achievement of long-term learning objectives and relevance of the WIPO Academy specialized training courses;
- Ensure gender balance across all courses offered by the WIPO Academy;
- Support Member State requests for customized versions of DL courses, in particular DL-101, tailoring them to specific national requirements both in terms of content and language, enabling the Academy to meet increasing demand in a resource-efficient way;
- Increase access to distance learning courses for the blind, visually impaired, or otherwise print disabled by offering additional DL courses in accessible formats;
- Increase the organization of IP education workshops for teachers and national curricula developers and provide
  pedagogically designed materials for young people through the DL-101-IP4Youth and Teachers service including
  through a hub for sharing good practices and material among WIPO Member States;
- Continue to strengthen South-South cooperation by further developing new partnerships with developing countries
  with knowledge and skills to offer in specific areas of IP education and training for the benefit of other developing
  countries and LDCs;
- Promote access to IP higher education, in particular for developing countries, LDCs and countries in transition, through continued support to universities, including through a longer-term strategic approach to the WIPO Joint Master's Programs in IP;
- Support countries to build national IP training capacity (IP Academies) through the delivery of national projects, which empower countries to tailor IP training courses that best address national needs;
- Provide a program of WIPO Summer Schools, which responds to increasing requests from Member States to host such schools and ensures appropriate geographical distribution, targeting in particular young professionals from the private sector, junior lawyers, as well as law students, government officials and other interested participants.

# **Cross-Program Collaboration**



# **Risks and Mitigation Actions**

Risk(s)	Mitigation Action(s)

the training programs and the establishment of new training courses.

In a fast-changing technological and IP landscape, user expectations and preferences are evolving rapidly. The IT platform of distance learning courses and its graphics interface may become outdated.

IP content of the training programs of the Academy could become misaligned with emerging global challenges and developments in the IP system.

The decrease of contributions from partner institutions may impact the delivery of Continuous consultations and coordination with current and prospective new partner institutions.

> Feedback surveys from DL students and tutors. Continued investment in course review and platform modernization.

Continuous assessment and feedback from stakeholders in Member States as well as training partners, participants, tutors and experts contributing to WIPO Academy activities.

# **Expected Results and Performance Indicators**

Expected Result	Performance Indicators	Baselines	Targets
III.2 Enhanced human resource capacities able to deal with the broad range of	% of trainees who are satisfied with WIPO Academy's Professional Development Program (PDP) training programs	95% (2018)	75% of respondents
requirements for the effective use of IP for development in developing countries, LDCs and countries with economies in	% of PDP course participants using enhanced IP knowledge and skills in their work	88% (2018)	65% of respondents
transition	% increase in no. of participants following the Academy's DL courses	90,069 (2018)	10% biennial increase
	Exam pass rate in advanced DL courses	65% (2018)	68%
	No. of national start up academies created which have become sustainable	4 (cumulative)	6 (cumulative)

## Resources for Program 11

The overall resources for the Program in the 2020/21 biennium show a decrease of 3.4 per cent compared to the 2018/19 Approved Budget.

The decrease in personnel resources is primarily due to the transfer of one post to other organizational priorities.

The increase in non-personnel resources reflects additional resources for: (i) the administration and enhancement of the competitiveness of the DL courses; (ii) the transfer of responsibilities for the UNESCO/L'Oréal Program on Gender and IP Panorama to the WIPO Academy; and (iii) the enhancement of the Joint Masters' Programs on IP with partner universities.

#### Program 11: Resources by Result

(in thousands of Swiss francs)

	Expected Result No. and Description	2018/19 Approved Budget	2018/19 Budget after Transfers	2020/21 Proposed Budget
III.2	Enhanced human resource capacities able to deal with the broad range of requirements for the effective use of IP for development in developing countries, LDCs and countries with economies in transition	13,614	12,881	13,153
	Total	13,614	12,881	13,153

#### Funds in Trust Potentially Available for Programming in 2020/211

Fund-in-Trust (FIT)	Balance as of December 31, 2018	Estimated Contributions 2019 <sup>2</sup>	Estimated Expenditures end 2019	Expected Balance end 2019	Estimated Contributions 2020/21 <sup>2</sup>	Estimated Amount Available for Programming in 2020/21
Program 11						
Republic of Korea (IP Education)	503	350	300	553	700	1,253
TOTAL	503	350	300	553	700	1,253

<sup>&</sup>lt;sup>1</sup> The figures do not include interest and exchange rate adjustments. These funds generally provide for activities spanning a period of time exceeding or overlapping with a single biennium.

<sup>&</sup>lt;sup>2</sup> The estimated contributions in 2019 and 2020/21 are indicative and are based on previous funding patterns. They do not represent Member States' commitments except in those cases where the FIT Agreement includes such a commitment. Annual contributions may vary.

#### **Program 11: Resources by Cost Category**

		2018/19 Approved	2018/19 Budget after	2020/21 Proposed		from 2018/19 roved Budget
		Budget	Transfers	Budget	Amount	%
A.	Personnel Resources					
	Posts	8,064	6,695	6,874	(1,190)	-14.8%
	Temporary Staff	228	435	209	(19)	-8.4%
	Other Staff Costs	-	-	-	-	n/a
	Total A	8,293	7,130	7,084	(1,209)	-14.6%
B.	Non-personnel Resources					
	Internships and WIPO Fellowships					
	Internships	-	-	-	-	n/a
	WIPO Fellowships	-	-	-	-	n/a
	Sub-total	-	-	-	-	n/a
	Travel, Training and Grants					
	Staff Missions	576	598	500	(76)	-13.1%
	Third-party Travel	687	699	666	(21)	-3.0%
	Training & Related Travel Grants	2,020	1,698	2,020	-	0.0%
	Sub-total	3,282	2,996	3,186	(96)	-2.9%
	Contractual Services					
	Conferences	90	106	90	-	0.0%
	Publishing	46	15	-	(46)	-100.0%
	Individual Contractual Services	1,377	1,829	2,368	991	72.0%
	Other Contractual Services	335	584	256	(79)	-23.6%
	Sub-total	1,847	2,533	2,713	866	46.9%
	Finance Costs	-	-	-		
	Sub-total	-	-	-	-	n/a
	Operating Expenses					
	Premises & Maintenance	-	-	-	-	n/a
	Communication	20	119	20	-	0.0%
	Representation & Other Operating Expenses	112	3	110	(2)	-1.8%
	UN Joint Services	-	-	-	-	n/a
	Sub-total	132	122	130	(2)	-1.5%
	Equipment and Supplies					
	Furniture & Equipment	-	-	-	-	n/a
	Supplies & Materials	60	101	40	(20)	-33.3%
	Sub-total	60	101	40	(20)	-33.3%
	Total B	5,322	5,751	6,070	748	14.1%
	TOTAL	13,614	12,881	13,153	(461)	-3.4%
	POSTS	19	17	18	(1)	

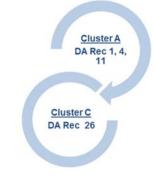
#### **PROGRAM 30**

## **SMES and Entrepreneurship Support**



## Implementation Strategies

- Facilitate the effective use of the IP system by innovation actors (SMEs, SME intermediaries, universities, academic
  and research institutions and government agencies and institutions) to accelerate the transition to an innovationbased economy;
- Develop tools and services designed to address IP management issues of relevance to innovation actors;
- Create and strengthen web presence for the sharing of information on IP management for the benefit of innovation actors as well as explore the suitability of new web-based tools to deliver more targeted and cost effective technical assistance;
- Design and deliver customized capacity building programs on IP management, focusing on the IP needs of innovation actors;
- Support governments, universities and academic institutions in enhancing their IP management capacity, including the establishment or strengthening of institutional IP policies and their IP policies for SMEs;



- · Support SME intermediaries in the provision of IP-related services to SMEs;
- Improve service delivery and ensure buy-in, accountability and sustainability at the national level by strengthening
  collaboration with national stakeholders and other international and regional organizations as well as introducing a
  project-based and gender-balanced delivery approach.

## **Cross-Program Collaboration**



# **Risks and Mitigation Actions**

Risk(s)	Mitigation Action(s)
Economic or political changes may affect the delivery of capacity building programs.	Working closely with beneficiaries, donors and Members States; planning and coordination of all IP related matters with other international organizations and partners.

# **Expected Results and Performance Indicators**

Expected Result	Performance Indicators	Baselines	Targets
III.2 Enhanced human resource capacities able to deal with the broad range of requirements for the effective use of IP for development in developing countries, LDCs and countries with economies in transition	% of participants in WIPO training and capacity building activities from TMOs in universities or research organizations who apply the enhanced knowledge and upgraded skills in their work	tbd (end 2019)	80%
III.6 Increased capacity of SMEs, universities and research institutions to successfully use IP to	Level of satisfaction of participants in WIPO training and capacity building activities	100% - 78% very satisfied - 22% satisfied (2018)	90%
support innovation	% of assisted SME support institutions that use WIPO tools and materials in their training programs and/or advisory services on IP asset management	tbd (end 2019)	85%
	No. of unique page views of the university and SME websites	Universities: 41,416 SMEs: 1,072,411 (2018)	10% increase in the biennium
	No. of academic institutions having developed and/or improved their IP policies	465 academic institutions (cumulative end 2018)	20 additional academic institutions
	No. of PCT applications originating from universities and research institutions	17,280 applications (2018)	tbd

# Resources for Program 30

The overall resources for the Program in the 2020/21 biennium show a slight increase of 0.8 per cent.

The increase in non-personnel resources reflects: (i) an enhanced focus on the delivery of customized capacity building programs on IP management, reflected under ER III.2, subsequently resulting in a decrease of resources under ER III.6; and (ii) the DA project "Increasing the Role of Women in Innovation and Entrepreneurship," reflected under ER III.6.

The number of posts reflects the addition of one post to further strengthen support activities for SMEs. The overall decrease in personnel resources primarily results from the transfer of a temporary resource from the Program.

#### Program 30: Resources by Result

	Expected Result No. and Description	2018/19 Approved Budget	2018/19 Budget after Transfers	2020/21 Proposed Budget
III.2	Enhanced human resource capacities able to deal with the broad range of requirements for the effective use of IP for development in developing countries, LDCs and countries with economies in transition	1,246	1,293	1,828
III.6	Increased capacity of SMEs, universities and research institutions to successfully use IP to support innovation	5,080	5,088	4,550
	Total	6,326	6,380	6,378

#### **Program 30: Resources by Cost Category**

	2018/19 Approved	2018/19 Budget after	2020/21 Proposed		from 2018/19 oved Budge
	Budget	Transfers	Budget	Amount	%
Personnel Resources					
Posts	4,116	4,435	4,452	337	8.2%
Temporary Staff	649	340	185	(464)	-71.5%
Other Staff Costs	-	-	-	-	n/a
Total A	4,765	4,775	4,637	(128)	-2.7%
Non-personnel Resources					
Internships and WIPO Fellowships					
Internships	60	33	60	-	0.0%
WIPO Fellowships	-	-	-	-	n/a
Sub-total	60	33	60	-	0.0%
Travel, Training and Grants					
Staff Missions	379	272	379	-	0.0%
Third-party Travel	600	501	600	-	0.0%
Training & Related Travel Grants	-	-	-	-	n/a
Sub-total	979	774	979	-	0.0%
Contractual Services					
Conferences	35	99	35	-	0.09
Publishing	2	-	2	-	0.09
Individual Contractual Services	405	423	535	130	32.19
Other Contractual Services	80	277	130	50	62.59
Sub-total	522	798	702	180	34.59
Finance Costs	-	-	-		
Sub-total	-	-	-	-	n/
Operating Expenses					
Premises & Maintenance	-	-	-	-	n/
Communication	-	-	-	-	n/
Representation & Other Operating Expenses	-	-	-	-	n/
UN Joint Services	-	-	-	-	n/
Sub-total	-	-	-	-	n/
Equipment and Supplies					
Furniture & Equipment	-	-	-	-	n/
Supplies & Materials	-	0	-	-	n/
Sub-total	-	0	-	-	n/
Total B	1,561	1,606	1,741	180	11.5%
TOTAL	6,326	6,380	6,378	52	0.89
POSTS	10	11	11	1	
of which:					
Development Agenda Project			130		

# Strategic Goal IV

# COORDINATION AND DEVELOPMENT OF GLOBAL IP INFRASTRUCTURE

Expected Result	Performance Indicators	Responsible Program(s)
IV.1	No. of modifications and information files introduced into the Nice Classification	Program 12
Updated and globally accepted	No. of amendments introduced into the IPC	Program 12
system of international classifications and WIPO standards to facilitate access, use	No. of amended or new Standards adopted	Program 12
	Successful preparation of transition to ST.26	Program 12
and dissemination of IP information among stakeholders in the world	No of users accessing the internet publications of international classifications and standards, in particular from the developing countries	Program 12
IV.2 Enhanced access to, and use of,	No. of GRs, TK and TCEs databases, inventories, registers, portals and platforms that use the WIPO IP Management Guide	Program 4
IP information by IP institutions and the public to promote innovation and creativity	No. of sustainable national networks of TISCs	Program 9 Program 14 Program 20
	No. of organizations, communities, individuals that applied and used the Appropriate Technology as a solution to identified development challenges in LDCs	Program 9
	No. of technology transfer projects/programs initiated by developing countries	Program 9
	Identified Appropriate Technology in use by local communities in developing countries and LDCs	Program 9
	Projects replicated in other local communities in developing countries and LDCs	Program 9
	Institutions established to continue working on Appropriate Technology in developing countries and LDCs	Program 9
	Utilization of Appropriate Technology for economic development included in the national innovation and IP policies and strategies in LDCs	Program 9
	Continuation and expansion of national technological capacity building programs on Appropriate Technology in LDCs	Program 9
	Level of satisfaction of users of WIPO Global Databases	Program 13
	No of unique users having performed a patent search per quarter in PATENTSCOPE	Program 13
	No. of users per quarter in Global Databases Systems	Program 13 Program 20
	No. of WIPO meetings supported by the Speech to Text application	Program 13
	No. of WIPO Lex users	Program 13
	Timeliness of data uploading	Program 13
	No. of language pairs available for translation of description and claims	Program 13
	Average no. of users serviced by TISCs per annum	Program 14
	No. of ARDI active user institutions	Program 14
	No. of ASPI active registered users	Program 14
	No. of new users accessing the WIPO Patent Information Specialized Platform	Program 14
	No. of reports viewed on the WIPO Patent Information Specialized Platform	Program 14
	No. of unique page views for the WITT website	Program 14
	No. of WITT PDF downloads	Program 14
	No. of national collections in the judgments database	Program 21
V.3	No. of records contained in PATENTSCOPE by region	Program 13
Broad geographical coverage of	No. of records contained in Global Brand Database by region	Program 13
the content and use of WIPO Global IP Databases	No. of records contained in Global Design Database by region	Program 13
	No. of National Collections in PATENTSCOPE	Program 13
	No. of national collections in Global Brand Database	Program 13

Expected Result	Performance Indicators	Responsible Program(s)
IV.4 Enhanced technical and	No. of CMOs in developing countries and LDCs participating in regional and global networks facilitated by WIPO	Program 3
knowledge infrastructure for IP Offices and other IP institutions	No. of Offices that have fully implemented the recommendations of the IP Office Diagnostic Report (Asia and the Pacific)	Program 9
leading to better services (cheaper, faster, higher quality) to their stakeholders and better	Average Service Level of IP Offices assisted (ranging from 1 to 5) through the IPAS suite of applications.	Program 9 Program 15
outcome of IP administration	No. of national Offices which have digitalized their Patent collection	Program 13
	Satisfaction of Offices in use of WIPO's system for IPO business solutions with regard to the implementation, maintenance and update of the IPAS suite of applications $\frac{1}{2}$	Program 15
	No. of Offices using WIPO CASE and DAS	Program 15
	No. of Offices using the IPAS suite of applications	Program 15
	No. of CMOs in developing countries and LDCs participating in regional and global networks facilitated by WIPO	Program 15

## PROGRAM 12 Standards

## **International Classifications and**



## Implementation Strategies

#### **IPC (International Patent Classification)**

- Enhance the IPC within the framework of the IPC Revision Roadmap adopted by the IPC Committee of Experts to
  respond to technological developments and ensure the maximum coherence internationally for patent classification
  notably by further promoting and enhancing IPCRMS (IPC Revision Management IT Solution);
- Enhance the international cooperation on reclassification of patent documents through the implementation of a reclassification management IT solution;
- Promote and facilitate a wider use of the IPC system by providing assistance for the maintenance and publication of national translations of the IPC.

#### Nice Classification (list of goods and services for the registration of trademarks)

Continue enhancing the Nice Classification under the auspices of the Nice Union
Committee of Experts with an emphasis on: (i) ensuring that the list of goods and
services takes due account of the specificities of emerging markets and the speedier
integration in the list of goods and services of new widely-used indications; (ii)
aligning the Nice Classification and the Madrid Goods and Services Databases,
where appropriate, by incorporating preferred terms into the Nice Classification
through the Revision Management IT Solution; and (iii) identify opportunities for
increased efficiencies across the system through further alignment of lists of goods
and services;



- Facilitate the revision and streamlining of publication processes through the implementation of the Revision Management IT Solution;
- Facilitate the introduction of widely accepted practices into the Nice Classification through WIPO's continued
  participation in regional and international cooperation initiatives related to trademark classification and the
  development of enhanced IT tools.

# Locarno Classification (list of goods for the registration of industrial designs) and Vienna Classification (figurative elements of trademarks)

- Enhance the Locarno Classification under the auspices of the Locarno Union Committee of Experts to allow for more
  efficient searching in design databases notably by developing the Revision Management IT Solution;
- Consider future developments in the Vienna Classification under the auspices of the Vienna Union Committee of
  Experts and develop the Publication Platform and the Revision Management IT Solution in order to streamline the IT
  support for international classifications.

#### **WIPO Standards**

- Coordinate with IP Offices to provide good practices for the processing, transmission, exchange, dissemination and sharing of IP information and documentation through the development and revision of WIPO Standards under the auspices of the Committee on WIPO Standards (CWS);
- Collaborate with IP Offices to publish up-to-date information on their practices related to WIPO Standards and assist
  the Offices in the implementation of WIPO Standards upon request.

#### Promotion of International Classifications and WIPO Standards

Provide demand-driven training for the use of Classifications and Standards, in particular in developing countries;

- Promote the use of international classifications through the development of automatic classification tool(s);
- Support the implementation of WIPO Standards through the implementation of IT support tool(s) such as the software for ST.26 (presentation of nucleotide and amino acid sequence listings).

# **Cross-Program Collaboration**



# Risks and Mitigation Actions

Risk(s)	Mitigation Action(s)
Divergent opinions between groups of countries result in limitation of technical development of standards and classifications.	Discuss and resolve political issues outside of the Committees; strengthen the technical discussions within the Committees; monitor the implementation of long term plans.
	Undertake training missions in developing countries, in particular at regional level, to increase awareness on classifications and standards; take into account regional needs in the development of classifications and standards

# **Expected Results and Performance Indicators**

Expected Result	Performance Indicators	Baselines	Targets
IV.1 Updated and globally accepted system of international classifications and WIPO standards	No. of modifications and information files introduced into the Nice Classification	676 modifications were introduced into NCL11-2019 (2018) 32 information files (2018)	Maintain 2018/19 levels
to facilitate access, use and dissemination of IP information among stakeholders in the world	No. of amendments introduced into the IPC	1,479 amendments were introduced into the 2019.01 version of the IPC (2018)	Maintain 2018/19 levels
	No. of amended or new Standards adopted	1 new Standard adopted and 4 revisions of Standards (2018)	3 amended or new Standards
	Successful preparation of transition to ST.26	Offices ready to use the ST.26 tool: none	10 Offices ready to use the ST.26 tool
	No. of users accessing the internet publications of international classifications and standards, in	IPC home: 364,004 visits of which 52% from developing countries	Maintain baseline levels (annual)
	particular from the developing countries	IPC Pub: 809,896 visits of which 42% from developing countries	Maintain baseline levels (annual)

Expected Result	Performance Indicators	Baselines	Targets
		NICE home: 642,560 visits of which 55% from developing countries	Maintain baseline levels (annual)
		NCLPub: 3,655,808 visits of which 50% from developing countries	Maintain baseline levels (annual)
		LOCARNO home: 78,542 visits of which 52% from developing countries	Maintain baseline levels (annual)
		LOCPub: 279,865 visits of which 35% from developing countries	Maintain baseline levels (annual)
		VIENNA home: 37,451 visits of which 61% from developing countries	Maintain baseline levels (annual)
		WIPO Standards (Handbook): 70,830 visits of which 50% from developing countries (2018)	Maintain baseline levels (annual)

# Resources for Program 12

A decrease of 1.1 per cent can be observed in the Program's overall resources in 2020/21 as compared to the 2018/19 Approved Budget.

The decrease in personnel resources reflects the personnel costing for 2020/21, which takes into account the reduction of the PAM for Geneva, effective on June 1, 2018. This decrease was partially offset by the reclassification of one position to strengthen the expertise on XML and related key technologies to facilitate the exchange and processing of IP data in a structured format.

Non-personnel resources in 2020/21 remain at the same level as the 2018/19 Approved Budget.

#### Program 12: Resources by Result

	Expected Result No. and Description	2018/19 Approved Budget	2018/19 Budget after Transfers	2020/21 Proposed Budget
IV.1	Updated and globally accepted system of international classifications and WIPO standards to facilitate access, use and dissemination of IP information among stakeholders in the world	7,215	7,201	7,134
	Total	7,215	7,201	7,134

#### **Program 12: Resources by Cost Category**

	2018/19 Approved	2018/19 Budget after	2020/21 Proposed	Difference t Appr	rom 2018/19 oved Budge
	Budget	Transfers	Budget	Amount	9
Personnel Resources					
Posts	5,471	5,296	5,389	(82)	-1.59
Temporary Staff	-	-	-	-	n/
Other Staff Costs	-	-	-	-	n/
Total A	5,471	5,296	5,389	(82)	-1.59
Non-personnel Resources					
Internships and WIPO Fellowships					
Internships	-	-	-	-	n,
WIPO Fellowships	-	-	-	-	n,
Sub-total	-	-	-	-	n
Travel, Training and Grants					
Staff Missions	110	110	110	-	0.0
Third-party Travel	36	36	36	-	0.0
Training & Related Travel Grants	-	-	-	-	n
Sub-total	146	146	146	-	0.0
Contractual Services					
Conferences	250	260	280	30	12.0
Publishing	-	-	-	-	n
Individual Contractual Services	44	69	44	-	0.0
Other Contractual Services	1,305	1,430	1,275	(30)	-2.3
Sub-total	1,599	1,759	1,599	-	0.0
Finance Costs	-	-	-		
Sub-total Sub-total	-	-	-	-	n
Operating Expenses					
Premises & Maintenance	-	-	-	-	n
Communication	-	-	-	-	n
Representation & Other Operating Expenses	-	-	-	-	n
UN Joint Services	-	-	-	-	n
Sub-total Sub-total	-	-	-	-	n
Equipment and Supplies					
Furniture & Equipment	-	-	-	-	n
Supplies & Materials	-	-	-	-	n
Sub-total Sub-total			-		n
Total B	1,745	1,905	1,745	-	0.0
TOTAL	7,215	7,201	7,134	(82)	-1.1
POSTS	14	14	14		

## PROGRAM 13 Global Databases



## Implementation Strategies

- Continue expanding geographical coverage of the WIPO Global Databases (PATENTSCOPE, Global Brand
  Database, Global Design Database) by increasing the national and regional data collections, as well as improving
  the quality of data and timeliness of updating;
- Continue exploring an enhanced and optimal architecture and model for geolocations of data servers for speedy
  access to Global Databases;
- Promote innovation and the worldwide dissemination of IP information for the public good by making data from the WIPO Global IP systems available free of charge to the public through the WIPO Global Databases and the provision of WIPO IP bulk data, for free of charge to IP Offices, and to other parties, for fees set at recovering the cost of providing services; encourage IP Offices to adopt the same policy for their national IP data, including by facilitating access to the data;
- Develop and further refine the WIPO Global Database search tools, including multi-lingual search systems, image similarity search and retrieval systems for trademarks and industrial designs, as well as for complex work units in patent texts using the chemical substructure search and gene and sequences search functions;
- Convert national patent data collections to full text using WIPO's Optical Character Recognition (OCR) conversion processes, notably by inviting participating patent offices that do not yet publish patent applications in full text XML to assess and use WIPO's OCR solution, ensuring quality at source and delivery of the full text front file;



- Make Dossier information available to the public through linkages with WIPO CASE and other public national, regional and global dossier systems;
- Develop a new extension of PATENTSCOPE to facilitate prior art (non-patent literature) searches;
- Expand geographical coverage and content of WIPO Lex with the addition of IP laws, IP jurisprudences, and treaty
  collections and enhance the system in terms of search functions and user interface;
- Steward the digital transformation of the Organization's work and delivery of services, including through the consolidation of the Organization's expertise on advanced technologies, such as Artificial Intelligence (AI), in the Advanced Technologies Applications Center (ATAC);
- Develop and provide Al-powered services (e.g. WIPO Translate, WIPO Speech-to-Text, WIPO Image Search for trademarks and automatic classification systems for IP applications) and establish a cost-recovery pricing model for the services.

# **Cross-Program Collaboration**



# Risks and Mitigation Actions

Risk(s)	Mitigation Action(s)
Loss of access to Global Databases owing to localized internet service disruption or technical failure at Geneva HQ.	Service duplication and geographical diversity will be achieved by redundancies at multiple locations, including the use of cloud services, in the case of local disruption in Geneva.
WIPO's Artificial Intelligence (AI) initiative represents a new area of innovation, and as such, there is an inherent risk that the return on investment may not be fully achieved.	Each project begins with an exploration phase, which uses limited resources to gauge potential value in the investment of resources, after which an evidence-based "go/no-go" decision is made. The notion "to fail fast or succeed" guides the innovation work, ensuring lessons are recorded to guide future projects.

# **Expected Results and Performance Indicators**

Expected Result	Performance Indicators	Baselines	Targets
IV.2 Enhanced access to, and use of, IP	Level of satisfaction of users of WIPO Global Databases	tbd	80%
information by IP institutions and the public to promote innovation and creativity	No of unique users having performed a patent search per quarter in PATENTSCOPE	408,132 <sup>29</sup> Q4 2018	320,000 Q4 2021
	No. of users per quarter in Global Databases Systems	GBD: 491,206 Q4 2018	GBD: 565,000
		GDD: 61,685 Q4 2018	GDD: 71,000
	No. of WIPO meetings supported by the Speech to Text application	1	3 additional
	No. of language pairs available for translation of description and claims	9 language pairs <sup>30</sup> (cumulative end 2018)	2 additional language pairs
	Timeliness of data uploading	19 days (end 2018)	17 days
	No. of WIPO Lex users	4,367,746 end 2018	20% additional by end 2021

<sup>&</sup>lt;sup>29</sup> The 2018 baseline reflects an inflated number of users due to a high level of bot attacks during Q4 2018 and is, therefore, not indicative of regular usage.

<sup>&</sup>lt;sup>30</sup> English: Arabic, Chinese, French, German, Japanese, Korean, Portuguese, Russian, Spanish.

Expected Result	Performance Indicators	Baselines	Targets
IV.3 Broad geographical coverage of the content and use of WIPO Global IP Databases	No. of records contained in PATENTSCOPE by region	67,816,988 (cumulative end 2018) - Africa (154,162) - Arab region (38,915) - Asia and the Pacific (22,255,017) - Latin America and the Caribbean (1,320,581) - Transition countries (2,685,330) - Developed countries (41,362,983)	83 million (cumulative end 2021)
	No. of records contained in Global Brand Database by region	36,154,145 (cumulative end 2018) - Arab region (804,388) - Asia and the Pacific (7,953,279) - Latin America and the Caribbean (2,037,283) - Transition countries (142,604) - Developed countries (25,216,591)	43 million (cumulative end 2021)
	No. of records contained in Global Design Database by region	10,229,938 (cumulative end 2018) - Arab region (2,193) - Asia and the Pacific (5,047,446) - Transition countries (13,748) - Developed countries (5,166,551)	12 million (cumulative end 2021)
	No. of National Collections in PATENTSCOPE	59 end 2018	70
	No. of national collections in Global Brand Database	42 end 2018	55 end 2021
IV.4 Enhanced technical and knowledge infrastructure for IP Offices and other IP institutions leading to better services (cheaper, faster, higher quality) to their stakeholders and better outcome of IP administration	No. of national Offices which have digitalized their Patent collection	5 end 2018	15 end 2021

# Resources for Program 13

The overall resources for the Program in 2020/21 show an increase of 20.4 per cent compared to the 2018/19 Approved Budget.

The increase is primarily due to: (i) the reinforcement of artificial intelligence initiatives notably under the Advanced Technology Applications Centre (ATAC) established to promote new, creative and innovative technological solutions at WIPO (reflected under ER IV.2); (ii) increased costs for the development and operation of WIPO Global Databases due to a broader geographical and language coverage; and (iii) investments to maintain the competitiveness of WIPO Global Databases through the development of new search functionalities such as for chemical compounds. The latter two increases are reflected under ER IV.3.

Resources related to WIPO's Optical Character Recognition (OCR) conversion processes for National IP Offices are reflected under ER IV.4.

#### Program 13: Resources by Result

	Expected Result No. and Description	2018/19 Approved Budget	2018/19 Budget after Transfers	2020/21 Proposed Budget
IV.2	Enhanced access to, and use of, IP information by IP institutions and the public to promote innovation and creativity	6,153	7,734	8,143
IV.3	Broad geographical coverage of the content and use of WIPO Global IP Databases	2,476	2,665	2,315
IV.4	Enhanced technical and knowledge infrastructure for IP Offices and other IP institutions leading to better services (cheaper, faster, higher quality) to their stakeholders and better outcome of IP administration	211	170	184
	Total	8,840	10,569	10,642

#### **Program 13: Resources by Cost Category**

		2018/19 Approved	2018/19 Budget after	2020/21 Proposed		from 2018/19 oved Budget
		Budget	Transfers	Budget	Amount	%
A.	Personnel Resources					
	Posts	6,407	6,715	7,035	629	9.8%
	Temporary Staff	-	1,143	1,173	1,173	n/a
	Other Staff Costs	-	-	-	-	n/a
	Total A	6,407	7,858	8,208	1,801	28.1%
B.	Non-personnel Resources					
	Internships and WIPO Fellowships					
	Internships	-	58	-	-	n/a
	WIPO Fellowships	120	420	180	60	50.0%
	Sub-total	120	478	180	60	50.0%
	Travel, Training and Grants					
	Staff Missions	100	137	100	-	0.0%
	Third-party Travel	-	-	-	-	n/a
	Training & Related Travel Grants	-	-	-	-	n/a
	Sub-total	100	137	100	-	0.0%
	Contractual Services					
	Conferences	10	10	10	-	0.0%
	Publishing	-	-	-	-	n/a
	Individual Contractual Services	300	80	500	200	66.7%
	Other Contractual Services	1,654	1,826	1,394	(260)	-15.7%
	Sub-total	1,964	1,916	1,904	(60)	-3.1%
	Finance Costs	-	-	-		
	Sub-total	-	-	-	-	n/a
	Operating Expenses					
	Premises & Maintenance	-	-	-	-	n/a
	Communication	-	-	-	-	n/a
	Representation & Other Operating Expenses	-	-	-	-	n/a
	UN Joint Services	-	-	-	-	n/a
	Sub-total	-	-	-	-	n/a
	Equipment and Supplies					
	Furniture & Equipment	250	180	250	-	0.0%
	Supplies & Materials	-	-	-	-	n/a
	Sub-total	250	180	250	-	0.0%
	Total B	2,434	2,711	2,434	-	0.0%
	TOTAL	8,840	10,569	10,642	1,801	20.4%
	POSTS	18	20	20	2	

## **PROGRAM 14**

# Services for Access to Information and Knowledge



## Implementation Strategies

- Assist Technology and Innovation Support Centers (TISCs) to become effective and sustainable institutional access
  points offering high-quality technology information services through the provision of learning resources, service
  support tools, platforms, portals, etc.;
- Support local innovation by promoting and developing TISC capacity to effectively use free-of-charge patent databases, such as PATENTSCOPE, and open-source scientific/technical literature in developing, least developed and transition countries;
- Promote and facilitate user accessibility to commercial patent and subscription-based scientific/technical literature databases through the public-private partnership programs of Access to Specialized Patent Information (ASPI) and Access to Research for Development and Innovation (ARDI) in eligible developing, least developed and transition countries;
- Reinforce long-term sustainability of TISC networks by encouraging knowledge-sharing through effectively administered national, regional and virtual networks (eTISC platform) as well as by sharing and disseminating national project reports and success stories;
- Support the provision of a broad range of enhanced value-added "TISC Clinic" services, such as: (i) patent analytics, which include drafting patent landscape reports and state of the art search reports; (ii) prosecution of patent applications through the Inventor Assistance Program (IAP); (iii) advice on IP asset management, commercialization and dispute resolution services; and (iv) determining "freedom to operate" and product development of inventions in the public domain, which will be carried out by using practical guides, the patent register portal and training materials, so as to ensure the transfer of knowledge to TISC networks;
- Complete the implementation and evaluation of the DA project on "IP Management and Transfer of Technology" on effective technology commercialization and IP management;
- Continue the development and maintenance of the WIPO Index of Specialized Patent Information Reports (WIPO INSPIRE) platform as a fundamental element of the WIPO Knowledge Network through: (i) the integration of learning tools, guides and publications on patent search and analysis and tools for creating content; and (ii) launching discussions on the integration of the eTISC platform, and the development of a web forum on technology transfer;
- Publish the WIPO Technology Trends (WITT) report to provide an in-depth analysis on innovative technologies and highlight current and future trends and developments. The publication will be based on patent analysis, scientific literature and business information, complemented by inputs and perspectives of top experts in a specific technical field to support informed decisions of policy makers, industry and academia.

# **Cross-Program Collaboration**



# Risks and Mitigation Actions

Risk(s)	Mitigation	Action(s

Inability of the host country to sustain and continue self-supporting operation of TISC network. This could lead to closure of certain TISC centers and a reduction in the number of sustainable national networks.

Support by WIPO in the formal planning, monitoring and evaluation of the national project according to the national TISC project document.

# **Expected Results and Performance Indicators**

Expected Result	Performance Indicators	Baselines	Targets
IV.2. Enhanced access to, and use of, IP information by IP institutions and the public to promote innovation and creativity	No. of sustainable <sup>31</sup> national networks of TISCs	34 sustainable national networks (cumulative as at end 2018) Maturity Level 1: (2 Total) - Africa (1) - Transition Countries (1) Maturity Level 2: (24 Total) - Africa (10 of which 7 LDCs) - Arab (3) - Asia and the Pacific (4 of which 1 LDC) - Latin America and the Caribbean (6) - Transition Countries (1) Maturity Level 3, including the provision of value-added services <sup>32</sup> : (8 Total) - Africa (1) - Arab (1) - Asia and the Pacific (2) - Latin America and the Caribbean (3) - Transition Countries (1)	42 sustainable national TISC networks (cumulative as at end 2021)

<sup>&</sup>lt;sup>31</sup> Sustainable TISCs are financially and technically self-supporting institutions to which WIPO provides advice on demand. Sustainability is measured through the following levels of maturity:

<sup>-</sup> **Maturity Level 1**- (a) Signing of a Service Level Agreement (SLA) between WIPO and the National Focal Point; (b) signing of Institutional Agreements between the National Focal Point and TISC Host Institutions; and (c) provision of at least an annual report on national TISC activities; maturity Level 1 fully achieved when a + b + c.

<sup>-</sup> Maturity Level 2- Level 1 standards having been met plus the provision of basic patent information searches, e.g. state of the art patent searches; and

<sup>-</sup> Maturity Level 3- Level 2 standards having been met plus the provision of value added IP services, e.g. drafting of patent landscape reports.

<sup>&</sup>lt;sup>32</sup> Support and advice on patent analytical services, on IP asset management and commercialization, Inventors Assistance Program (IAP), using and identifying inventions in the public domain, dispute resolution services, patent drafting.

Expected Result	Performance Indicators	Baselines	Targets
	Average no. of users serviced by TISCs per annum	4,140 users in 2018	3,700 users per annum
	No. of ARDI active user institutions	1,600 (end 2018)	1,900 per annum
	No. of ASPI active registered users	55 (end 2018)	60 per annum
	No. of new users accessing the WIPO Patent Information Specialized Platform	TBD (end 2019)	TBD (per annum)
	No. of reports viewed on the WIPO Patent Information Specialized Platform	TBD (end 2019)	TBD (per annum)
	No. of unique page views for the WITT website	TBD (end 2019)	5% growth (annual)
	No. of WITT PDF downloads	TBD (end 2019)	5% growth (annual)

# Resources for Program 14

The overall resources for the Program in 2020/21 show a decrease of 2.8 per cent compared to the 2018/19 Approved Budget.

The decrease primarily reflects the completion of the DA project "Use of Information in the Public Domain for Economic Development" (ER IV.2) and the near completion of the DA project "IP Management and Transfer of Technology: Promoting the Effective Use of IP in Developing Countries" (ER III.2). This decrease is partially offset by additional resources for: (i) the development of the WIPO Technology Trends report; (ii) the strengthening of regional TISC networks; and (iii) the operating costs related to the WIPO INSPIRE platform.

#### Program 14: Resources by Result

	Expected Result No. and Description	2018/19 Approved Budget	2018/19 Budget after Transfers	2020/21 Proposed Budget
III.2	Enhanced human resource capacities able to deal with the broad range of requirements for the effective use of IP for development in developing countries, LDCs and countries with economies in transition	509	509	75
IV.2	Enhanced access to, and use of, IP information by IP institutions and the public to promote innovation and creativity	7,341	7,312	7,551
IV.4	Enhanced technical and knowledge infrastructure for IP Offices and other IP institutions leading to better services (cheaper, faster, higher quality) to their stakeholders and better outcome of IP administration	-	203	-
	Total	7,850	8,024	7,626

#### **Program 14: Resources by Cost Category**

	2018/19 Approved		2020/21 Proposed		from 2018/19 roved Budge
	Budget	Transfers	Budget	Amount	%
Personnel Resources					
Posts	6,065	6,006	6,176	111	1.89
Temporary Staff	340	389	30	(310)	-91.29
Other Staff Costs	-	-	-	-	n/
Total A	6,405	6,394	6,206	(199)	-3.19
Non-personnel Resources					
Internships and WIPO Fellowships					
Internships	-	-	-	-	n/
WIPO Fellowships	-	-	-	-	n/
Sub-total	-	-	-	-	n/
Travel, Training and Grants					
Staff Missions	640	534	539	(101)	-15.8
Third-party Travel	349	228	130	(219)	-62.8
Training & Related Travel Grants	-	-	-	-	n
Sub-total	989	761	669	(320)	-32.3
Contractual Services					
Conferences	54	74	191	137	253.7
Publishing	50	30	40	(10)	-20.0
Individual Contractual Services	247	316	455	208	84.0
Other Contractual Services	84	436	45	(39)	-46.49
Sub-total Sub-total	435	856	731	296	67.9
Finance Costs	-	-	-		
Sub-total	-	-	-	-	n/
Operating Expenses					
Premises & Maintenance	-	-	-	-	n/
Communication	-	-	-	-	n
Representation & Other Operating Expenses	-	-	-	-	n
UN Joint Services	-	-	-	-	n/
Sub-total	-	-	-	-	n/
Equipment and Supplies					
Furniture & Equipment	-	-	-	-	n/
Supplies & Materials	20	12	20	-	0.0
Sub-total	20	12	20	-	0.09
Total B	1,444	1,629	1,420	(25)	-1.79
TOTAL	7,850	8,024	7,626	(224)	-2.89
POSTS	14	15	15	1	
of which:					
Development Agenda Project			75		

## PROGRAM 15 Business Solutions for IP Offices



## Implementation Strategies

- Further develop the WIPO IP Office Suite of applications (IPAS, WIPO File, WIPO Publish), ensuring that it meets
  the needs of IP Offices at different levels of maturity in developing, transition and least developed countries, to
  enable fully online workflow and data transactions, improved data quality, office workflows, management of IP
  registration processes and linkages between national IP systems and the global and regional IP Systems (PCT,
  Madrid and the Hague as well as ARIPO, EPO, EUIPO, OAPI respectively);
- Pilot the redesigned IPAS system in selected Offices, incorporating feedback for improvements to customization options and functionality, and launch the system for general availability to all Offices during the biennium;
- Provide fully online and paperless services to IP Offices through the enhancement of modules for online services (WIPO File and WIPO Publish) and their integration with IPAS;



- Enhance training and knowledge-transfer activities through targeted training workshops and online courses designed to certify experts in the use of WIPO products;
- Increase emphasis on capacity building for IP Office staff to make better use of WIPO-supplied tools with a view to improve examination capacity;
- Optimize the process of deploying and supporting projects in IP Offices, using a combination of WIPO staff, external
  contractors and local experts;
- Deploy the WIPO Connect solution, on demand, in additional CMOs during the biennium, and further enhance the system with a view to ensuring long-term sustainability;
- Further promote and enhance WIPO CASE based on feedback from users, ensure effective utilization of the system
  by encouraging more Offices to join as well as providing training and documentation; explore opportunities with IP
  Offices to further enhance value-added services to users.

# **Cross-Program Collaboration**



# **Risks and Mitigation Actions**

Risk(s)	Mitigation Action(s)
Inability of IP Offices to sustain and continue self-supporting operation of WIPO software systems used for their core business.	Ensure training for local IP Office staff; establish formal procedures for software support and maintenance.
Lack of access to technical and proprietary information held by relevant stakeholders, which may be required for the implementation of the WIPO Connect project, leading to being unable to meet the core objectives.	In close cooperation with Program 3, invite relevant stakeholders to participate in the WIPO Connect project to share relevant information.

# **Expected Results and Performance Indicators**

Expected Result	Performance Indicators	Baselines	Targets
IV.4 Enhanced technical and knowledge	No. of Offices using WIPO CASE and DAS	41 Offices cumulative (end 2018)	10 additional
infrastructure for IP Offices and other IP institutions leading to better	No. of Offices using the IPAS suite of applications	84 (end 2018)	6 additional
services (cheaper, faster, higher quality) to their stakeholders and better outcome of IP Administration	Average Service Level of IP Offices assisted (ranging from 1 to 5) through the IPAS suite of applications	3.3 (end 2018)	3.4
	Satisfaction of Offices in use of WIPO's system for IPO business solutions with regard to the implementation, maintenance and update of the IPAS suite of applications	4.1 out of 5 (annual survey) (end 2018)	4.3 out of 5
	No. of CMOs in developing countries and LDCs participating in regional and global networks facilitated by WIPO	7 (cumulative end 2018)	8 additional

# Resources for Program 15

The overall resources for the Program in 2020/21 show a decrease of 1.1 per cent compared to the 2018/19 Approved Budget.

The decrease in personnel resources is primarily due to: (i) the retirement of a staff member (post budgeted at a lower cost); and (ii) the reclassification downwards of a post.

The decrease in resources linked to ER VII.1 reflects the transfer of responsibilities from Program 15 to Program 25 for the provision of IT support for the WIPO GREEN and WIPO Re:Search databases.

#### Program 15: Resources by Result

	Expected Result No. and Description	2018/19 Approved Budget	2018/19 Budget after Transfers	2020/21 Proposed Budget
IV.4	Enhanced technical and knowledge infrastructure for IP Offices and other IP institutions leading to better services (cheaper, faster, higher quality) to their stakeholders and better outcome of IP administration	14,422	14,495	14,411
VII.1	IP-based platforms and tools for knowledge transfer, technology adaptation and diffusion from developed to developing countries, particularly least developed countries, to address global challenges	152	-	-
	Total	14,574	14,495	14,411

#### **Program 15: Resources by Cost Category**

	2018/19 Approved	2018/19 Budget after	2020/21 Proposed		e from 2018/19 proved Budget
	Budget	Transfers	Budget	Amount	9
Personnel Resources					
Posts	7,807	7,669	7,648	(159)	-2.09
Temporary Staff	293	287	289	(4)	-1.49
Other Staff Costs	-	-	-	-	n/
Total A	8,100	7,956	7,937	(163)	-2.0
Non-personnel Resources					
Internships and WIPO Fellowships					
Internships	-	-	-	-	n
WIPO Fellowships	-	30	-	-	n
Sub-total	-	30	-	-	n
Travel, Training and Grants					
Staff Missions	726	575	726	-	0.0
Third-party Travel	300	295	300	-	0.0
Training & Related Travel Grants	-	-	-	-	n
Sub-total	1,026	870	1,026	-	0.0
Contractual Services					
Conferences	-	-	-	-	n
Publishing	-	-	-	-	n
Individual Contractual Services	458	484	458	-	0.0
Other Contractual Services	4,989	5,153	4,989	-	0.0
Sub-total	5,447	5,637	5,447	-	0.0
Finance Costs	-	-	-		
Sub-total	-	-	-	-	n
Operating Expenses					
Premises & Maintenance	_	_	_	-	n
Communication	-	-	-	-	n
Representation & Other Operating Expenses	-	-	-	-	n
UN Joint Services	-	-	-	-	n
Sub-total	-	-	-	-	n
Equipment and Supplies					
Furniture & Equipment	-	-	-	-	n
Supplies & Materials	-	3	-	-	n
Sub-total	-	3	-	-	n
Total B	6,473	6,539	6,473	-	0.0
TOTAL	14,574	14,495	14,411	(163)	-1.1
POSTS	17	17	17		

# Strategic Goal V

# WORLD REFERENCE SOURCE FOR IP INFORMATION AND ANALYSIS

Expected Result	Performance Indicators	Responsible Program(s)
V.1	No. of searches on IP Statistics Data Center	Program 16
Wider and better use of WIPO IP	No. of downloads of annual statistics reports within 5 months of their publication	Program 16
statistical information	Difference between January forecast and actual numbers of PCT, Madrid, and Hague filings are within threshold ranges	Program 16
V.2	Annual no. of visitors to Global Innovation Index websites	Program 16
Wider and better use of WIPO economic analysis in policy	No. of downloads of World IP Report within 5 months of publication No. of downloads of economic studies	Program 16 Program 16
formulation	No. of downloads of creative economy studies	Program 16

## PROGRAM 16 Economics and Statistics



## Implementation Strategies

- Continue to expand the geographical and thematic coverage of IP statistics collected through WIPO's annual statistics survey, including statistics on the creative economy;
- Report IP statistics through statistical publications and web tools, seeking to satisfy the needs of different user communities, including policymakers, IP Offices, users of WIPO's filing systems, researchers, and the general public;
- Develop databases enabling statistical reporting and economic analysis using big data techniques, notably on IP activity in relation to gender, geography, technology, industry affiliation, and other dimensions;
- Continue to benchmark innovation performance by enriching and co-publishing the Global Innovation Index (GII) and explore opportunities for the development of other global indices that would inform decision-making on economic policies and strategies;
- Provide in-depth analysis on the role the IP system plays in the global economy by publishing thematic World Intellectual Property Reports;
- Continue to provide evidence on the socio-economic effects of IP protection in developing countries, seeking to inform relevant DA Recommendations, especially Recommendations 37 and 39;



- Generate empirical insight into the evolving face of the creative economy and provide analysis on how policy choices
  affect the performance in the creative industries;
- Maximize institutional synergies and promote research quality by continuing to coordinate the global network of IP Office economists.

# **Cross-Program Collaboration**



## **Risks and Mitigation Actions**

Risk(s)	Mitigation Action(s)
Publication of incomplete statistical information (WIPI).	Provide sufficient time for response, and contribute to building statistical capacity at the national level.
WIPO publications misreport statistical data or reflect analytical shortcomings.	Control mechanisms are instituted that identify data inconsistencies during the collection of IP statistics; all statistical publications are carefully reviewed by statistical experts and relevant WIPO Sectors; all analytical publications are externally peer reviewed.

## **Expected Results and Performance Indicators**

Expected Result	Performance Indicators	Baselines	Targets
V.1 Wider and better use of WIPO IP	No. of searches on IP Statistics Data Center	188,137 (end 2018)	5% growth (annual)
statistical information	No. of downloads <sup>33</sup> of annual statistics reports within 5 months of their	World IP Indicators 2017: 30,658 <sup>34</sup> PCT Yearly Review 2018: 6,883 <sup>35</sup>	5% growth for World IP Indicators (annual)
	publication	Madrid Yearly Review 2018: 1,030 <sup>36</sup> Hague Yearly Review 2018: 690 <sup>37</sup>	5% growth for Yearly Reviews (annual)
	Difference between January forecast and actual numbers of PCT, Madrid, and Hague filings are within threshold ranges	2018 Actual values were within the 80% confidence intervals (CIs) for PCT, Madrid and the Hague	Actual values are within 80% confidence interval of forecast
V.2 Wider and better use of WIPO economic analysis in policy formulation	Annual no. of visitors to Global Innovation Index websites	WIPO Global Innovation Index (GII) webpage: 86,889 (2018) GII-dedicated website: 236,876 (2018)	10% growth (annual)
	No. of downloads <sup>38</sup> of World IP Report within 5 months of publication	World IP Report 2017: 13,758	10% growth (biennium)
	No. of downloads of economic studies	Not available	TBD
	No. of downloads of copyright and creative economy studies	Not available	TBD

## Resources for Program 16

The overall resources for the Program in 2020/21 show an increase of 7 per cent compared to the 2018/19 Approved Budget.

The increase in non-personnel resources reflects the investments to enhance statistical reporting and economic research in relation to the creative economy and the GII.

The increase in personnel resources is primarily due to: (i) the assignment of one additional post to the Program for the reinforcement of capacities on composite indicator research; and (ii) the reclassification of three posts.

<sup>33</sup> Data are not comparable to previous reporting due to further refinements to the web analytics tool tracking filters at the end of 2018 following the enhancements done in 2017.

<sup>&</sup>lt;sup>34</sup> December 6, 2017 to May 6, 2018

<sup>35</sup> August 6, 2018 to 6 January, 2019

<sup>&</sup>lt;sup>36</sup> September 14, 2018 to February 14, 2019

<sup>&</sup>lt;sup>37</sup> July 10, 2018 to December 10, 2018

<sup>38</sup> Data are not comparable to previous reporting due to further refinements to the web analytics tool tracking filters at the end of 2018 following the enhancements done in 2017.

#### Program 16: Resources by Result

(in thousands of Swiss francs)

Ex	xpected Result No. and Description	2018/19 Approved Budget	2018/19 Budget after Transfers	2020/21 Proposed Budget
V.1	Wider and better use of WIPO IP statistical information	2,659	2,985	3,012
V.2	Wider and better use of WIPO economic analysis in policy formulation	4,259	4,309	4,393
	Total	6,918	7,294	7,405

#### **Program 16: Resources by Cost Category**

		2018/19 Approved	2018/19 Budget after	2020/21 Proposed		rom 2018/19 oved Budget
		Budget	Transfers	Budget	Amount	%
A. Pers	sonnel Resources					
I	Posts	5,748	5,862	6,205	457	7.9%
1	Temporary Staff	-	129	-	-	n/a
(	Other Staff Costs	-	-	-	-	n/a
Tota	al A	5,748	5,991	6,205	457	7.9%
B. Non	-personnel Resources					
Inter	rnships and WIPO Fellowships					
1	Internships	-	-	-	-	n/a
I	WIPO Fellowships	60	75	60	-	0.0%
Sub-	-total	60	75	60	-	0.0%
Trav	vel, Training and Grants					
	Staff Missions	230	210	230	-	0.0%
	Third-party Travel	25	20	25	-	0.0%
	Training & Related Travel Grants	-	-	-	-	n/a
Sub-	-total	255	230	255	-	0.0%
Con	tractual Services					
(	Conferences	50	50	50	-	0.0%
/	Publishing	-	-	-	-	n/a
/	Individual Contractual Services	625	768	655	30	4.8%
(	Other Contractual Services	180	180	180	-	0.0%
Sub-	-total	855	998	885	30	3.5%
Fina	nnce Costs	-	-	-		
Sub-	-total	-	-	-	-	n/a
Ope	rating Expenses					
-	Premises & Maintenance	-	-	-	-	n/a
(	Communication	-	-	-	-	n/a
1	Representation & Other Operating Expenses	-	-	-	-	n/a
l	UN Joint Services	-	-	-	-	n/a
Sub-	-total	-	-	-	-	n/a
Equi	ipment and Supplies					
1	Furniture & Equipment	-	-	-	-	n/a
5	Supplies & Materials	-	-	-	-	n/a
Sub-	-total	-	-	-	-	n/a
Tota	al B	1,170	1,303	1,200	30	2.6%
TOT	AL	6,918	7,294	7,405	487	7.0%
POS	STS	14	15	15	1	

# Strategic Goal VI

# INTERNATIONAL COOPERATION ON BUILDING RESPECT FOR IP

Expected Result	Performance Indicators	Responsible Program(s)
VI.1 Progress in the international dialogue among WIPO Member States and relevant international stakeholders on Building Respect for IP, guided by Recommendation 45 of the WIPO Development Agenda	Continued agreement by Member States on the substantive work of the Advisory Committee on Enforcement (ACE), incorporating development-oriented concerns	Program 17
VI.2 Systematic, effective and transparent cooperation and coordination between the work of WIPO and national and international organizations in the field of Building Respect for IP	No. of strategic collaborations with partner organizations on building respect for IP	Program 17

#### PROGRAM 17

### **Building Respect for IP**



### Implementation Strategies

- Organize sessions of the Advisory Committee on Enforcement (ACE), fostering the sharing of national experiences
  on legal and regulatory enforcement frameworks as well as prevention activities that take into account the socioeconomic interests in building respect for IP;
- Continue the cooperation on building respect for IP with international actors, including by facilitating coordination among national, regional and international IP enforcement agencies that aim to address enforcement challenges brought by developments in technology and globalization;
- Support the convening of a high-level conference on building respect for IP led by a partner IGO with the aim of promoting information exchange among Member States, intergovernmental and non-governmental organizations, industry associations and academic institutions;
- Provide, upon request, legislative advice to Member States relating to the enforcement of IP in line with Part III of the TRIPS Agreement;
- Support and assist Member States with a view to enhancing the capacities of law
  enforcement officials, prosecutors and judges for the enforcement of IP rights, with a
  focus on building institutional training capacities in beneficiary countries as well as
  making available accessible and reliable tools and materials on IP enforcement and for
  public awareness;
- Assist Member States in building respect for IP as part of their national IP policy frameworks, as well as in developing awareness-raising strategies, products and activities that aim to address consumer attitudes and build a sustainable environment of respect for IP;
- Be guided by Development Agenda Recommendation 45 in all its activities.

## **Cross-Program Collaboration**





Risk(s)	Mitigation Action(s)
Lack of agreement among Member States in the work of WIPO in the field of building respect for IP. WIPO's role in building respect for IP may be compromised.	Engage in regular consultations with Member States aiming at facilitating the convergence of Member State views on the relevance, the work and the policy function of the ACE and related capacity building activities. Rigorous standards are applied in all activities, ensuring high quality, transparency, neutrality and a balanced approach.
Countries/stakeholders turning away from WIPO to look towards other international or regional organizations developing activities in the area of building respect for IP.	Leverage partnerships, identify and build synergies with clear, delineated roles between the partners.
	Integrate activities and strategies on building respect for IP into IP national policies in cooperation with WIPO regional bureaus and the Department for Transition and Developed Countries.
	Focus on policy-oriented activities where WIPO can offer a distinct role and competitive advantage.

## **Expected Results and Performance Indicators**

Expected Result	Performance Indicators	Baselines	Targets
I.2 Tailored and balanced IP legislative, regulatory and policy frameworks	No. of countries/regional organizations having adopted or amended relevant frameworks towards effective IP enforcement in the light of Part III TRIPS & DA Rec. 45, or being in the process of doing so, further to WIPO assistance	3 countries (cumulative end 2018)	6 countries/regional organizations having adopted and/or amended relevant frameworks towards effective IP enforcement further to WIPO assistance
III.2 Enhanced human resource capacities able to deal with the broad range of requirements for the effective use of IP for development in developing countries, LDCs and countries with economies in transition	Level of satisfaction of participants in WIPO training and capacity-building activities	Average rate of usefulness: 95% Average rate of satisfaction: 95% (2018)	Relevance: > 85% Usefulness: > 85%
VI.1 Progress in the international dialogue among WIPO Member States and relevant international stakeholders on Building Respect for IP, guided by Recommendation 45 of the WIPO Development Agenda	Continued agreement by Member States on the substantive work of the Advisory Committee on Enforcement (ACE), incorporating development- oriented concerns	Agreement by Member States on the ACE work program was reached during the twelfth and thirteenth sessions of the ACE (WIPO/ACE/11/11 and (WIPO/ACE/12/25) (status as of December, 31, 2018)	Agreement by the Member States on the work program for the sixteenth (2021) and seventeenth (2022) ACE sessions
VI.2 Systematic, effective and transparent cooperation and coordination between the work of WIPO and national and international organizations in the field of Building Respect for IP	No. of strategic collaborations with partner organizations on building respect for IP	7 strategic collaborations (end 2018)	7 active strategic collaborations

## Resources for Program 17

The overall resources for Program 17 in 2020/21 show an increase of 12.9 per cent as compared to the 2018/19 Approved Budget, reflecting the strengthening of capacity building and technical assistance, as reflected under ER III.2.

The redistribution of resources across Expected Results is primarily due to the shift from an organizing to a supporting role in the convening of a high-level conference on building respect for IP in 2020/21, resulting in a reduction of resources under ER VI.1 and an increase in resources dedicated to: (i) the provision of legislative advice offered in the area of building respect for IP under ER I.2; and (ii) strategic collaborations with partner organizations under ER VI.2.

#### **Program 17: Resources by Cost Category**

	2018/19 Approved	Approved Budget after Propos			from 2018/19 oved Budge
	Budget	Transfers	Budget	Amount	9
. Personnel Resources					
Posts	3,261	3,636	3,688	427	13.19
Temporary Staff	-	61	-	-	n/a
Other Staff Costs	-	-	-	-	n/
Total A	3,261	3,697	3,688	427	13.19
. Non-personnel Resources					
Internships and WIPO Fellowships					
Internships	49	18	49	-	0.0
WIPO Fellowships	-	-	-	-	n/
Sub-total	49	18	49	-	0.0
Travel, Training and Grants					
Staff Missions	248	272	248	-	0.0
Third-party Travel	315	352	415	100	31.7
Training & Related Travel Grants	-	-	-	-	n
Sub-total	563	623	663	100	17.8
Contractual Services					
Conferences	121	148	121	-	0.0
Publishing	8	6	8	-	0.0
Individual Contractual Services	75	56	75	-	0.0
Other Contractual Services	-	6	-	-	n
Sub-total	204	216	204	-	0.0
Finance Costs	-	-	-		
Sub-total	-	-	-	-	n
Operating Expenses					
Premises & Maintenance	-	0	-	-	n
Communication	-	4	-	-	n
Representation & Other Operating Expenses	10	10	10	-	0.0
UN Joint Services	-	-	-	-	n
Sub-total	10	15	10	-	0.0
Equipment and Supplies					
Furniture & Equipment	5	5	5	-	0.0
Supplies & Materials	10	8	10	-	0.0
Sub-total	15	12	15	-	0.0
Total B	841	885	941	100	11.9
TOTAL	4,102	4,582	4,629	527	12.9
POSTS	8	9	9	1	

#### Program 17: Resources by Result

(in thousands of Swiss francs)

	Expected Result No. and Description	2018/19 Approved Budget	2018/19 Budget after Transfers	2020/21 Proposed Budget
1.2	Tailored and balanced IP legislative, regulatory and policy frameworks	319	451	458
III.2	Enhanced human resource capacities able to deal with the broad range of requirements for the effective use of IP for development in developing countries, LDCs and countries with economies in transition	1,519	1,822	2,057
VI.1	Progress in the international dialogue among WIPO Member States and relevant international stakeholders on Building Respect for IP, guided by Recommendation 45 of the WIPO Development Agenda	1,514	1,432	1,217
VI.2	Systematic, effective and transparent cooperation and coordination between the work of WIPO and national and international organizations in the field of Building Respect for IP	749	877	897
	Total	4,102	4,582	4,629

#### Funds in Trust Potentially Available for Programming in 2020/211

Fund-in-Trust (FIT)	Balance as of December 31, 2018	Estimated Contributions 2019 <sup>2</sup>	Estimated Expenditures end 2019	Expected Balance end 2019	Estimated Contributions 2020/21 <sup>2</sup>	Estimated Amount Available for Programming in 2020/21
Program 17 Republic of Korea (Building Respect for Copyright and Related Rights) Republic of Korea (Ministry of Justice - HR)	446	170 224	315 207	301 17	350 456	651 473
TOTAL	446	394	522	318	806	1,123

<sup>&</sup>lt;sup>1</sup> The figures do not include interest and exchange rate adjustments. These funds generally provide for activities spanning a period of time exceeding or overlapping with a single biennium.

<sup>&</sup>lt;sup>2</sup> The estimated contributions in 2019 and 2020/21 are indicative and are based on previous funding patterns. They do not represent Member States' commitments except in those cases where the FIT Agreement includes such a commitment. Annual contributions may vary.

# Strategic Goal VII ADDRESSING IP IN RELATION TO GLOBAL POLICY ISSUES

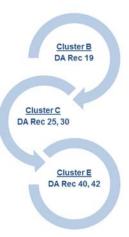
Expected Result	Performance Indicators	Responsible Program(s)
VII.1 IP-based platforms and tools for	No. of books in accessible format downloaded from the ABC Book Service by Authorized Entities	Program 3
knowledge transfer, technology adaptation and diffusion from	No. of books in accessible format loaned to library patrons through ABC participating Authorized Entities	Program 3
developed to developing countries, particularly least	Increased membership in WIPO Re:Search, including from developing countries and LDCs	Program 18
developed countries, to address global challenges	No. of agreements under WIPO Re:Search which lead to new or accelerated R&D in NTDs, malaria, and TB $$	Program 18
	Participation of stakeholders in WIPO's platforms such as WIPO GREEN and WIPO Re: Search	Program 20
	No. of records in the WIPO GREEN database	Program 18
	Increased no. of WIPO GREEN Members	Program 18
	No. of agreements catalyzed by WIPO GREEN facilitating knowledge transfer, technology adaptation, transfer and/or diffusion	Program 18
	Increased integration of food security into WIPO GREEN	Program 18

## PROGRAM 18 IP and Global Challenges



#### Implementation Strategies

- Further develop and sustain the two multi-stakeholder platforms (WIPO Re:Search and WIPO GREEN) that facilitate
  effective collaborative networks and technology and knowledge transfer relevant to global health and climate
  change, with a particular emphasis on increasing collaborations and partnerships that facilitate the global
  connectivity of developing country innovators;
- Continue implementing the 2017-2021 WIPO Re:Search Strategic Plan by more effectively
  collaborating with key stakeholders, mobilizing additional resources for capacity-building
  activities, and supporting the advancement of promising research collaborations,
  particularly with institutions based in developing countries;
- Pursue the possibility of implementing a third round of WIPO Re:Search fellowships, a capacity-building sabbatical program focused on knowledge transfer;
- Implement the WIPO GREEN Strategic Plan (2019-2023). Increase the functionality and capabilities of the WIPO GREEN database, and grow the number of green technologies listed. Expand, in a targeted manner, the WIPO GREEN Network. Enhance services and resources, aimed at wider diffusion of environmentally sound technologies;
- Organize WIPO GREEN Acceleration Events aimed at expanding technology listings in the WIPO GREEN database and generating concrete outcomes in specific thematic areas (air, water, energy, agriculture, etc.), giving due consideration to the specific needs of different regions;



- Pursue strategies to address IP and food security that build upon WIPO's ongoing activities, with a particular focus
  on enhancing the agricultural component of WIPO GREEN;
- Contribute to policy dialogues on IP and global challenges. Ensure that WIPO, as a part of the UN System, responds in a timely and quality manner to requests from Member States, the UN, and international organizations, as guided by the DA and the UN SDGs;
- Develop substantive analyses, in the form of Global Challenges Reports and Briefs, to facilitate a better
  understanding of the policy and strategic drivers of the innovation and access continuum, and highlight the value of
  IP and IP management as a development tool, including the sharing of experiences from the two platforms;
- Provide input, as appropriate, in response to requests from Member States, IGOs, civil society, and other stakeholders, in fora related to global health, environment and food security, confirming WIPO as the forum and reference point on IP and global public policy issues. In this context, continue the trilateral cooperation with the World Health Organization (WHO) and the World Trade Organization (WTO).

# **Cross-Program Collaboration**



# Risks and Mitigation Actions

Risk(s)	Mitigation Action(s)
Lack of commitment of members or partners of WIPO Re:Search and WIPO GREEN could result in insufficient collaborations and technology uploads and	WIPO Re:Search: Increase efforts to enhance member engagement and Partnership Hub resources and activities.
thus reduced credibility of the platforms.	WIPO GREEN: Ensure that the services offered are aligned with customers' needs, and that effective communications and marketing help to maintain close collaboration with existing partners/stakeholders.

# **Expected Results and Performance Indicators**

Expected Result	Performance Indicators	Baselines	Targets
I.2 Tailored and balanced IP legislative, regulatory and policy frameworks	No. of countries requesting WIPO's specific contribution on IP in relation to competition policy-related issues	4 (end 2018)	3 countries per year
III.2 Enhanced human resource capacities able to deal with the broad range of requirements for the effective use of IP for development in developing countries, LDCs and countries with economies in transition	No. of hosting arrangements for developing country scientists	14 cumulative (end 2018)	11 additional hosting arrangements
VII.1 IP-based platforms and tools for knowledge transfer, technology adaptation and diffusion from	Increased membership in WIPO Re:Search, including from developing countries and LDCs	141 Members, of which 57 from developing countries and LDCs (cumulative as at end 2018)	12 new Members, of which 4 from developing countries and LDCs
developed to developing countries, particularly least developed countries, to address global challenges	No. of agreements under WIPO Re:Search which lead to new or accelerated R&D in NTDs, malaria, and TB	140 agreements, of which 8 follow-on agreements (cumulative end 2018)	20 new agreements, of which 10 are follow-on agreements
	Increased no. of WIPO GREEN Members	86 Partners and 1,236 users (cumulative end 2018)	8 additional Partners; 350 additional users
	No. of records in the WIPO GREEN database	3,910 records (cumulative end 2018)	1,200 additional records

Expected Result	Performance Indicators	Baselines	Targets
	No. of agreements catalyzed by WIPO GREEN facilitating knowledge transfer, technology adaptation, transfer and/or diffusion		<ul> <li>Data sharing agreements: 2 additional</li> <li>Formalized Connections: 8 additional</li> <li>Agreements catalyzed: 4 additional (biennium)</li> </ul>
	Increased integration of food security into WIPO GREEN	18 food security technologies (cumulative end 2018)	30 additional food security technologies (biennium)

## Resources for Program 18

The overall resources for Program 18 in 2020/21 shows a net decrease of 13.9 per cent compared to the 2018/19 Approved Budget.

The upward adjustment in non-personnel resources reflects the strengthening of cooperation activities under WIPO Re:Search.

The shift in resources from ER VII.1 to ER III.2 reflects a greater focus in 2020/21 on building capacity and outreach in the areas IP and climate change and IP and global health, in line with the WIPO GREEN Strategy 2019-2023 and the WIPO Re:Search Strategic Plan 2017-2021, respectively.

The decrease in the number of posts and associated personnel resources reflects: (i) the redeployment of one post from the Office of the Assistant Director General to Program 21 to support WIPO's work related to the SDGs; and (ii) the personnel costing for 2020/21, which takes into account the reduction of the PAM for Geneva, effective on June 1, 2018.

Resources linked to Expected Results I.1, VI.1, VI.2, and VIII.5 under this Program reflect efforts dedicated by the Office of the Assistant Director General of the Global Issues Sector to the activities of Programs 4, 17 and 20, respectively.

#### Program 18: Resources by Result

	Expected Result No. and Description	2018/19 Approved Budget	2018/19 Budget after Transfers	2020/21 Proposed Budget
1.1	Enhanced cooperation among Member States on development of balanced international normative frameworks for IP	386	323	291
1.2	Tailored and balanced IP legislative, regulatory and policy frameworks	10	10	10
III.2	Enhanced human resource capacities able to deal with the broad range of requirements for the effective use of IP for development in developing countries, LDCs and countries with economies in transition	27	150	1,505
VI.1	Progress in the international dialogue among WIPO Member States and relevant international stakeholders on Building Respect for IP, guided by Recommendation 45 of the WIPO Development Agenda	566	466	424
VI.2	Systematic, effective and transparent cooperation and coordination between the work of WIPO and national and international organizations in the field of Building Respect for IP	192	158	145
VII.1	IP-based platforms and tools for knowledge transfer, technology adaptation and diffusion from developed to developing countries, particularly least developed countries, to address global challenges	4,260	3,773	2,331
VIII.5	WIPO effectively interacts and partners with UN and other IGO processes and negotiations	206	171	160
	Total	5,648	5,052	4,865

#### **Program 18: Resources by Cost Category**

	2018/19 Approved	2018/19 Budget after	2020/21 Proposed		from 2018/1 oved Budge
	Budget	Transfers	Budget	Amount	9
Personnel Resources					
Posts	4,276	3,313	3,467	(809)	-18.99
Temporary Staff	584	827	560	(23)	-4.09
Other Staff Costs	-	-	-	-	n/
Total A	4,860	4,140	4,027	(833)	-17.19
Non-personnel Resources					
Internships and WIPO Fellowships					
Internships	48	10	48	-	0.0
WIPO Fellowships	-	-	-	-	n
Sub-total	48	10	48	-	0.0
Travel, Training and Grants					
Staff Missions	239	172	239	-	0.0
Third-party Travel	200	10	200	-	0.0
Training & Related Travel Grants	-	-	-	-	n
Sub-total	439	182	439	-	0.0
Contractual Services					
Conferences	2	23	2	-	0.0
Publishing	-	-	-	-	n
Individual Contractual Services	182	135	182	-	0.0
Other Contractual Services	110	559	160	50	45.5
Sub-total	294	716	344	50	17.0
Finance Costs	-	-	-		
Sub-total	-	-	-	-	n
Operating Expenses					
Premises & Maintenance	-	-	-	-	n
Communication	-	-	-	-	n
Representation & Other Operating Expenses	5	4	5	-	0.0
UN Joint Services	-	-	-	-	n
Sub-total	5	4	5	-	0.0
Equipment and Supplies					
Furniture & Equipment	-	-	-	-	n
Supplies & Materials	2	1	2	-	0.0
Sub-total	2	1	2	-	0.0
Total B	788	913	838	50	6.3
TOTAL	5,648	5,052	4,865	(783)	-13.9
POSTS	10	10	9	(1)	

# Strategic Goal VIII

## A RESPONSIVE COMMUNICATIONS INTERFACE BETWEEN WIPO, ITS MEMBERS AND ALL STAKEHOLDERS

Expected Result	Performance Indicators	Responsible Program(s)
VIII.1	Brand/Reputation: Stakeholders have a positive perception of WIPO's reputation	Program 19
More effective communication to a broad and diverse public about intellectual property and WIDO's	Brand/Reputation: E-newsletter readership of communications content about major WIPO events, products, activities	Program 19
intellectual property and WIPO's role	Engagement: Global participation in World IP Day Campaign	Program 19
	Engagement: Interaction with WIPO publications and promotional materials in different languages and formats, including for under-served audiences	Program 19
	Engagement: Broad use and overall satisfaction with the WIPO website	Program 19
	Brand/Reputation: Positive coverage of major WIPO activities/achievements in media outlets around the world	Program 19
	Engagement: Positive interaction with WIPO on social and digital media	Program 19
	Engagement with WIPO multi-media content	Program 19
	Engagement: eReadership of WIPO Magazine	Program 19
	Increased traffic to the website of WIPO External Offices	Program 20
	No. of Member States participating in the WIPO Awards Program	Program 21
VIII.2	Service: Overall customer satisfaction with WIPO services	Program 19
Improved service orientation and	Service: User satisfaction with Library services	Program 19
responsiveness to inquiries	Processing time of inquiries	Program 20
VIII.3 Effective engagement with	% of Committee Meetings for which pre-Committee information meetings for Member States are held	Program 21
Member States	% of official documentation prepared by OLC that is published on time	Program 21
	Timeliness of publication of Assemblies documents	Program 21
	Satisfaction rate of Member States and stakeholders with the organization of events	Program 21
	Delegates' satisfaction levels with the organization of the Assemblies	Program 21
VIII.4	No. of permanent observer NGOs engaging in WIPO's work and vice versa	Program 20
Open, transparent and responsive interaction with non-governmental stakeholders	No. of records and sources of patent information in the Pat-INFORMED database	Program 20
VIII.5 WIPO effectively interacts and	WIPO's contributions reflected in relevant UN and IGO reports and documents from targeted processes	Program 20
partners with UN and other IGO processes and negotiations	No. of WIPO initiatives in partnership with UN and other IGOs for the implementation of the $\ensuremath{SDGs}$	Program 20
	New joint initiatives with other UN agencies/IGOs	Program 21
	% of spend through UN cooperation	Program 24
	% of locally sourced goods and services compared to total amount procured for development activity	Program 24

#### PROGRAM 19 Communications

#### Implementation Strategies

- Spread an enduring, positive narrative about WIPO's Programs, activities, flagship publications, public-private
  initiatives, and services through integrated marketing, communications and press strategies and accompanying
  multi-media content resources;
- Extend reach to target audiences worldwide and build engagement with WIPO by optimizing and expanding the
  channels, tools and activities used to communicate key messages via WIPO's owned channels (e.g. the WIPO
  website and social media channels, WIPO Wire, WIPO Magazine, Newsletters) and via third party platforms;
- Enable WIPO Programs and external stakeholders to amplify and share WIPO's key messages and content more
  effectively through new communication resources and activities;
- Enhance WIPO's reputation and brand value by ensuring the consistent use of WIPO's messaging narrative, visual identity, brand values and customer experience standards across the Organization;
- Improve the brand experience of WIPO stakeholders and customers by modernizing the infrastructure that delivers WIPO content and services (website and other digital channels, Library, Magazine, customer relationship management tools).

## Risks and Mitigation Actions

Risk(s)	Mitigation Action(s)
Reputational damage through negative publicity can cause significant harm to the credibility of the Organization and the WIPO brand and could adversely affect business and staff morale.	Public disclosure, proactive provision of information, media awareness and openness in responding to queries. Continuous monitoring of press and social media coverage to enable timely reaction if required.

## **Expected Results and Performance Indicators**

Expected Result	Performance Indicators	Baselines	Targets
VIII.1  More effective communication to a broad and diverse public about intellectual property and WIPO's	Brand/Reputation: Stakeholders have a positive perception of WIPO's reputation	85% of survey respondents agree/strongly agree, "WIPO has a good overall reputation." (2016 Perception Survey)	Positive reputation remains stable
role	Brand/Reputation: Positive coverage of major WIPO activities/achievements in media outlets around the world	99% of all articles about WIPO were positive or neutral (2018)	At least 95% of all articles about WIPO are positive or neutral
	Engagement: Positive interaction with WIPO on social and digital media	28,064 "likes"; 21,136 retweets (2018)	15% biennial increase in the number of both "likes" and retweets of WIPO Twitter content
	Brand/Reputation: E-newsletter readership of communications content about major WIPO events, products, activities	16,622 subscribers to WIPO Wire in all languages (2018)	5% increase in WIPO Wire newsletter subscriptions over the biennium (all languages)
	Engagement with WIPO multi-media content	297,535 views on the WIPO YouTube channel (excluding pre-school) (2018)	5% increase in total video views on the WIPO YouTube channel (excluding pre-school)
	Engagement: Global participation in World IP Day Campaign	135 countries (2018)	Global participation is steady at 130 countries
	Engagement: Interaction with WIPO publications and promotional materials in all official languages and formats, including for under-served audiences	Total downloads of WIPO publications (all languages: 2,559,063 (2018))	5% annual increase in total downloads of WIPO publication
	Engagement: Broad use and overall satisfaction with the WIPO website	62,410,512 unique page views (2018)	10% annual increase in unique page views

Expected Result	Performance Indicators	Baselines	Targets
	Engagement: eReadership of WIPO Magazine	1,157,116 unique views of the WIPO Magazine site (2018)	10% annual increase in unique page views
VIII.2. Improved service orientation and responsiveness to inquiries	Service: Overall customer satisfaction with WIPO services	Customer Satisfaction Index : tbd	80% satisfied and highly satisfied across WIPO services <sup>39</sup>
	Service: User satisfaction with Library services	81% of clients were highly satisfied ("excellent") (2018)	At least 80% of respondents are satisfied with Library services

## Resources for Program 19

The overall resources for the Program in 2020/21 remain stable as compared to the 2018/19 Approved Budget.

The slight decrease in personnel resources reflects the personnel costing for 2020/21, which takes into account the reduction of the PAM for Geneva, effective on June 1, 2018.

The increase in non-personnel resources is due to: (i) the implementation of the second phase of the virtual library; and (ii) the development of interactive displays for visitors, both reflected under ER VIII.1.

#### Program 19: Resources by Result

	Expected Result No. and Description	2018/19 Approved Budget	2018/19 Budget after Transfers	2020/21 Proposed Budget
VIII.1	More effective communication to a broad and diverse public about intellectual property and WIPO's role	10,693	10,610	10,890
VIII.2	Improved service orientation and responsiveness to inquiries	5,719	5,481	5,510
	Total	16,412	16,090	16,400

<sup>&</sup>lt;sup>39</sup> PCT, Madrid System, the Hague System, and the corresponding Finance-related services

#### **Program 19: Resources by Cost Category**

	2018/19 Approved	2018/19 Budget after	2020/21 Proposed		from 2018/1 roved Budge
	Budget	Transfers	Budget	Amount	Ç
Personnel Resources					
Posts	13,492	12,774	13,286	(206)	-1.59
Temporary Staff	432	569	451	19	4.4
Other Staff Costs	-	-	-	-	n
Total A	13,923	13,343	13,736	(187)	-1.3
Non-personnel Resources					
Internships and WIPO Fellowships					
Internships	48	49	75	27	54.7
WIPO Fellowships	-	48	-	-	n
Sub-total	48	97	75	27	54.7
Travel, Training and Grants					
Staff Missions	176	120	176	-	0.0
Third-party Travel	-	-	-	-	n
Training & Related Travel Grants	39	10	-	(39)	-100.0
Sub-total Sub-total	215	129	176	(39)	-18.2
Contractual Services					
Conferences	4	5	-	(4)	-100.0
Publishing	20	15	-	(20)	-100.0
Individual Contractual Services	146	319	74	(73)	-49.7
Other Contractual Services	1,852	1,986	2,132	279	15.1
Sub-total	2,022	2,325	2,205	183	9.0
Finance Costs	-	-	-		
Sub-total	-	-	-	-	n
Operating Expenses					
Premises & Maintenance	-	16	-	-	n
Communication	-	-	-	-	n
Representation & Other Operating Expenses	6	12	-	(6)	-100.0
UN Joint Services	80	84	84	4	5.0
Sub-total	86	112	84	(2)	-2.3
Equipment and Supplies					
Furniture & Equipment	37	40	51	14	36.8
Supplies & Materials	81	43	74	(7)	-8.8
Sub-total	118	83	124	6	5.5
Total B	2,489	2,747	2,664	175	7.0
TOTAL	16,412	16,090	16,400	(12)	-0.1
POSTS	37	37	37		

#### **PROGRAM 20**

# External Relations, Partnerships and External Offices



### Implementation Strategies – External Relations and Partnerships

- Strengthen partnerships, including through the WIPO Coordination Office to the United Nations in New York, with UN
  Organizations and IGOs to support the implementation of the 2030 Agenda for Sustainable Development (SDGs),
  the Addis Ababa Action Agenda (AAAA) and other shared global goals;
- Liaise closely with other Programs to facilitate timely provision of WIPO's technical contribution and information to
  relevant multilateral processes and initiatives, and to ensure that such initiatives fully benefit from WIPO's knowledge
  and expertise;
- Support the United Nations Framework Convention on Climate Change (UNFCCC)
  process, in particular, the UNFCCC Technology Mechanism, and facilitate practical
  collaboration between WIPO GREEN and the UNFCCC Climate Technology Center and
  Network (CTCN);
- Support the implementation of the Technology Facilitation Mechanism, in particular through the WIPO Coordination Office to the United Nations in New York, as a member of the Inter-Agency Team on Science, Technology and Innovation for the SDGs.
- Engage in the WIPO-WTO-WHO trilateral work on public health, innovation and IP, the
  UN Inter-agency Task Force on Non-Communicable Diseases, the World Summit on the
  Information Society (WSIS) and the Internet Governance Forum on bridging the digital
  divide;
- Create greater awareness of WIPO's programs and services amongst existing and
  potential partners so that the services are effectively utilized for achievement of shared
  objectives;
- Develop new strategic cooperation possibilities with existing and new partners and support WIPO's Programs in their efforts to mobilize resources;
- Participate in relevant meetings, including through the WIPO Coordination Office to the United Nations in New York, of major UN organs, ECOSOC and the General Assembly and engage with UN inter-agency processes and other IGOs, including, inter alia, IRENA, ISO, ITU, UNCTAD and WTO, on issues relevant to IP and innovation;
- Lead strategic and effective engagement with a wide-range of non-governmental stakeholders, including non-governmental organizations (NGOs), private enterprises and civil society, to foster policy dialogue and engagement in specific projects and events that contribute to the use of IP as a tool for development through international and multi-stakeholder cooperation.

## Risks and Mitigation Actions

Risk(s)	Mitigation Action(s)
Multilateral negotiations and meetings do not adequately consider WIPO's role.	Active engagement in major intergovernmental processes and ensuring an effective network of contacts within relevant Secretariats and stakeholders.
	Supporting balanced and inclusive IP discussions by providing space for all WIPO stakeholders to share their perspectives.

## **Expected Results and Performance Indicators**

Expected Result	Performance Indicators	Baselines	Targets
VIII.4  Open, transparent and responsive interaction with non-governmental stakeholders	No. of permanent observer NGOs engaging in WIPO's work and vice versa	Representatives of 229 permanently accredited NGOs attended 12 WIPO committee meetings in 2018	10 additional (end 2021)
	No. of records and sources of patent information in the Pat-INFORMED database	196 records from 20 industry sources (end 2018)	12% biennial increase
VIII.5 WIPO effectively interacts and partners with UN and other IGO processes and negotiations	WIPO's contributions reflected in relevant UN and IGO reports and documents from targeted processes	85% of WIPO's contributions (9 out of 11 submissions) were reflected (2018)	85%
	No. of WIPO initiatives in partnership with UN and other IGOs for the implementation of the SDGs	6 initiatives (in 2018)	7 initiatives

## Implementation Strategies – External Offices

- Ensure that the five long-established External Offices (the WIPO Brazil Office, the WIPO Office in China, the WIPO
  Japan Office, the WIPO Singapore Office and the WIPO Office in the Russian Federation) and the newly established
  External Office in Algeria form a seamless extension of the Organization in the field and are fully integrated into the
  Organization's functioning;
- Facilitate the establishment of the new WIPO Office in Nigeria (WNO), and any additional new External Offices, in accordance with the decision of the Member States;
- Ensure that WIPO's network of External Offices continue to operate on the basis of the core principles: adding value
  to what the Organization does; operating effectively and efficiently; contributing to mandate implementation in a
  complementary manner and avoiding duplication; functioning as work units which are fully integrated into the
  Organization's Results Framework; and operating on a sustainable basis;
- Focus the activities of the External Offices on those Expected Results to which they can bring a comparative
  advantage by virtue of their breadth of geographic coverage, strong relationships with a wide variety of stakeholders,
  unique position to gauge developments on the ground and quickly respond to them, and intimate knowledge of local
  needs, requirements and languages:
  - Strategic Goal I (Balanced Evolution of the International Normative Framework), Strategic Goal II (Provision of Premier Global IP Services), Strategic Goal IV (Coordination and Development of Global IP Infrastructure) and Strategic Goal VII (Addressing IP in Relation to Global Policy Issues);
  - Strategic Goal III (Facilitation of the use of IP for Development);
  - o Strategic Goal VIII (A responsive communications interface);
- Support the evaluation of the WIPO External Office network, to be conducted by the Program and Budget Committee, during 2021.

#### **WIPO Algeria Office (WAO)**

- Facilitate the use of IP for development by organizing and contributing to activities aimed at enhancing human
  resource capabilities in the area of IP in Algeria, through engagement with the Government of Algeria and targeted
  activities, promoting and providing tailored information and advice on the use of these services in Arabic;
- Develop and implement strategic communications and outreach activities aimed at building awareness of the new WIPO External Office and aimed at building awareness of IP and of WIPO's role;
- Provide services (Service Centre) to users of WIPO's Global IP Services, providing information and feedback, including to questions in Arabic;

- Promote the use of WIPO's Global IP Services in a strategic manner, reaching out to current and potential users, as
  well as relevant IP authorities, through targeted activities, promoting and providing tailored information and advice
  on the use of these services, including in Arabic;
- Support and further strengthen the existing network of 52 TISCs established in Algeria, to broaden their impact in promoting access to and use of IP information by a broad range of stakeholders, both public and private.

#### WIPO Brazil Office (WBO)

- Provide advice and assistance to the Government of Brazil, on request, to facilitate Brazil's accession to the Madrid System;
- Provide services (Service Centre) to users of WIPO's Global IP Services, providing information and feedback to questions in Portuguese;
- Expand the use of WIPO's Global IP Services in a strategic manner, reaching out to current and potential users, as
  well as relevant IP authorities, through targeted activities, promoting and providing tailored information and advice
  on the use of these services in Portuguese;
- Facilitate the use of IP for development by organizing and contributing to activities aimed at enhancing human resource capabilities in the area of IP in Brazil and in other developing countries having cooperation programs with Brazil;
- Enhance efforts, particularly with respect to the Global IP Services, through close engagement with government institutions, universities, industry and other stakeholders which the Office has developed strong ties with; expand the network of stakeholder contacts through new partnerships for the promotion of IP.

#### WIPO Office in China (WOC)

- Provide services (Service Centre) to users of WIPO's Global IP Services, providing information and feedback to questions in Chinese.
- Expand the use of WIPO's Global IP Services in a strategic manner, reaching out to current and potential users, as
  well as relevant IP authorities, through targeted activities, promoting and providing tailored information and advice
  on the use of these services in Chinese;
- Respond to rising demand for alternative dispute resolution (ADR) services in China through tailored promotional
  activities and institutionalized partnerships with a view to encouraging enhanced use of the WIPO's Arbitration and
  Mediation Center (AMC) services;
- Promote and facilitate implementation of China's accession to WIPO treaties, in particular the Geneva Act (1999) of the Hague Agreement and the Marrakesh Treaty;
- Conduct targeted outreach to regions within China, in particular the Central and Western provinces, and communicate to a broad range of stakeholders, including government, the private sector, and academic and research institutions, about IP and WIPO's role;
- Further strengthen cooperation through joint activities with the Government of China, particularly the IP-related and judicial authorities, building upon the strong foundation of relations that has been established.

#### WIPO Office in Japan (WJO)

- Provide services (Service Centre) to users of WIPO's Global IP Services by providing information and feedback to questions in Japanese;
- Expand the use of WIPO's Global IP Services in a strategic manner, reaching out to current and potential users, as
  well as relevant IP authorities, through targeted activities, promoting and providing tailored information and advice
  on the use of these services in Japanese;
- Promote wider use of WIPO GREEN and WIPO Re:Search among Japanese companies focused on environmentally-friendly and public health technologies building on the strong relationships developed with a broad range of stakeholders, including IP associations;
- Manage aspects of the Japan Funds-in-Trust aimed at building capacity and enhancing the use of IP in businesses
  in developing and least developed countries largely in the Asia Pacific region by leveraging the WJO's close
  proximity to and constructive relationships with the Government of Japan, particularly the JPO. This will involve the

implementation of projects, such as the further development of the IP Advantage database and practical training courses for IP office officials and users of WIPO's services and IP infrastructure in target countries.

#### WIPO Office in the Russian Federation (WRO)

- Provide services (Service Centre) to users of WIPO's Global IP Services by providing information and feedback to questions in Russian:
- Promote the use of WIPO's Global IP Services in a strategic manner by reaching out to current and potential users, as well as relevant IP authorities, through targeted activities, promoting and providing tailored information and advice on the use of these services in Russian;
- Further extend the existing network of 170 TISCs established in the Russian Federation to broaden their impact in promoting access to and use of IP information by a broad range of stakeholders, both public and private;
- Interact with the Russian academic and scientific institutions in order to deliver targeted capacity building programs and enhance the capacities to deal with a broad range of IP issues;
- Reinforce and enhance engagement and communication with governmental bodies, inventors' societies and other stakeholders with which the Office has developed strong and productive relationships; create new partnerships, raise awareness and build capacity in the field of IP.

#### WIPO Office in Singapore (WSO)

- Support ASEAN efforts in the implementation of the ASEAN IPR Action Plan 2016 to 2025, in particular with respect
  to Strategic Goal 3 ('An expanded and inclusive ASEAN IP Ecosystem is developed') by drawing on the extensive
  working relationships with the private sector developed by the WSO.
- Provide services (Service Centre) to users of WIPO's Global IP Services in the region by providing information and feedback to questions;
- Promote the use of WIPO's Global IP Services in a strategic manner, reaching out to current and potential users from the private sector in the region, as well as relevant IP authorities, through targeted activities;
- · Promote WIPO's ADR services offered through the Arbitration and Mediation Center in Singapore;
- Promote WIPO's platforms, tools and publications in response to the increasing importance of IP in the ASEAN Region;
- Reinforce and enhance promotional efforts through strategic and targeted communications in collaboration with various stakeholder groups with which the WSO has established strong relationships;
- Continue to organize and conduct joint activities in cooperation with the Government of Singapore under the WIPO-Singapore MoU to promote IP awareness and build capacities in countries in the Asia and Pacific region.
- Represent the organization at events and fora in the region as a cost and time effective approach to increase the awareness of WIPO and its work amongst stakeholders in the region.

## **Risks and Mitigation Actions**

Risk(s)	Mitigation Action(s)
The geographical separation of External Offices from Headquarters can potentially result in fragmentation in coordination and communication.	Maintain continuous and structured engagement to ensure that the work of the External Offices, particularly the work of those Offices recently established, is fully integrated into the work of the Organization, in a coherent and coordinated manner and in line with the Results Framework, workplans and day-to-day functioning of the Organization. <sup>40</sup>

<sup>&</sup>lt;sup>40</sup> Managed by Program 21 (Executive Management)

# **Expected Results and Performance Indicators**

Expected Result	Performance Indicators	Baselines	Targets
I.2 Tailored and balanced IP legislative, regulatory and policy frameworks	No. of countries that have ratified or acceded to the Berne Convention, WIPO Copyright Treaty (WCT), WIPO Performances and Phonograms Treaty (WPPT), Beijing Treaty and Marrakesh Treaty	<ul> <li>Berne Convention (176)</li> <li>WCT (99)</li> <li>WPPT (99)</li> <li>Beijing Treaty (23)</li> <li>Marrakesh Treaty (48 covering 75 Member States) (end 2018)</li> </ul>	<ul> <li>Berne Convention 181 (cumulative)</li> <li>WCT: 105 (cumulative)</li> <li>WPPT: 105 (cumulative)</li> <li>Beijing Treaty: 40 (cumulative)</li> <li>Marrakesh Treaty: 70 covering 97 Member States (cumulative)</li> </ul>
	No. of ratifications/accessions to the Singapore Treaty	47 Contracting Parties (end 2018)	5 new accessions/ratifications
II.1 Wider and more effective use of the PCT system for filing international patent applications, including by developing countries and LDCs	% of policy makers, government officials, and IP practitioners and participants in targeted workshops with enhanced understanding of PCT and related topics	87% (WBO) 80% (WOC) 90% (WJO) 89% (WRO) 85% (WSO) (2018)	85% (all Offices)
II.3 Wider and more effective use of the	Membership of the Geneva (1999) Act	58 members (end 2018)	70 members (cumulative)
Hague System, including by developing countries and LDCs	% of policy makers, government officials, and IP practitioners and participants in targeted workshops with enhanced understanding of the Hague System	no events (WBO) 80% (WOC) 81% (WJO) 75% (WSO) (2018)	75%
II.5 Wider and more effective use of the	Total Membership of the Madrid System	103 members (end 2018)	109 members (cumulative)
Madrid System, including by developing countries and LDCs	% of policy makers, government officials, IP practitioners and participants in targeted workshop with enhanced understanding of the Madrid System	94% (WJO) 100% (WRO) 90% (WSO) (2018)	90%
II.9 Wider and more effective use of the Lisbon System, including by developing countries and LDCs	No. of international registrations from developing countries and LDCs in force under the Lisbon System	128 out of 1,012 (end 2018)	141 out of 1,062
III.2 Enhanced human resource capacities able to deal with the broad range of requirements for the effective use of IP for development in developing countries, LDCs and countries with economies in transition	% of policy makers, governments officials, IP practitioners and other targeted groups, including universities, CMOs, journalists, with enhanced understanding of IP policies, and how to effectively use IP development	91% (WBO) 80% (WOC) 95% (WJO) 91% (WRO) 85% (WSO) (2018)	85%
IV.2 Enhanced access to, and use of, IP information by IP institutions and the public to promote innovation and creativity	No. of users per quarter in Global Databases Systems	PATENTSCOPE searches: 408,132 <sup>41</sup> GBD: 491,206 GDD: 61,685 (Q4 2018)	320,000 565,000 71,000
	No. of sustainable <sup>42</sup> national networks of TISCs	34 sustainable national networks (cumulative end 2018)	40 sustainable national TISC networks (cumulative)
VII.1 IP-based platforms and tools for knowledge transfer, technology adaptation and diffusion from developed to developing countries, particularly least developed countries, to address global challenges	Participation of stakeholders in WIPO's platforms such as WIPO GREEN and WIPO Re: Search	WIPO Re:Search: 18 WIPO GREEN: 340 (end 2018)	20% increase both WIPO GREEN and Re:Search (end 2021)

<sup>&</sup>lt;sup>41</sup> The 2018 baseline reflects an inflated number of users due to a high-level of bot attacks during Q4 2018 and is, therefore, not indicative of regular usage.

 $<sup>^{42}</sup>$  Sustainable TISCs are financially and technically self-supporting institutions to which WIPO provides advice on demand

Expected Result	ult Performance Indicators Baselines		Targets
VIII.1. More effective communication to a broad and diverse public about intellectual property and WIPO's role	Increased traffic to the website of WIPO External Offices <sup>43</sup>	8,341 (WBO) 7,553 (WOC) 16,272 (WJO) 7,359 (WRO) 3,985 (WSO) (2018)	5% annual increase (all Offices)
VIII.2 Improved service orientation and responsiveness to inquiries	Processing time of inquiries	% of responses prepared within: WBO: 90% within 24h WOC: 95% within 24h WJO: 97% within 24h WRO: 95% within 24h WSO: 100% within 24h (2018)	90% within 24h (all Offices)

#### Resources for Program 20

The overall resources for Program 20 in 2020/21 shows an increase of 14.8 per cent compared to the 2018/19 Approved Budget, including an upward adjustment in non-personnel resources to further strengthen the network of External Offices.

The increase in the number of posts and personnel resources reflects: (i) the redeployment of two posts for the WAO and the WNO (ER III.2); (ii) the regularization of one post in the WOC, reflected across Expected Results; (iii) one temporary position to support the demands of the WRO, reflected across Expected Results; and (iv) one additional post to support engagement with NGOs (ER VIII.4).

Variations in resources across Expected Results as compared to the 2018/19 Approved Budget are largely the result of more accurately aligning resources to the results for all WIPO External Offices for the 2020/21 biennium.

Program 20: Resources by Result

	Expected Result No. and Description	2018/19 Approved Budget	2018/19 Budget after Transfers	2020/21 Proposed Budget
1.2	Tailored and balanced IP legislative, regulatory and policy frameworks	1,022	1,066	709
II.1	Wider and more effective use of the PCT system for filing international patent applications	471	406	525
II.3	Wider and more effective use of the Hague system, including by developing countries and LDCs	611	485	708
II.5	Wider and more effective use of the Madrid System, including by developing countries and LDCs	293	466	568
II.7	International and domestic intellectual property disputes are increasingly prevented or resolved through WIPO mediation, arbitration and other alternative dispute resolution methods	-	97	163
11.9	Wider and more effective use of the Lisbon system, including by developing countries and LDCs	-	-	25
III.2	Enhanced human resource capacities able to deal with the broad range of requirements for the effective use of IP for development in developing countries, LDCs and countries with economies in transition	2,070	2,654	3,582
IV.2	Enhanced access to, and use of, IP information by IP institutions and the public to promote innovation and creativity	451	330	401
IV.4	Enhanced technical and knowledge infrastructure for IP Offices and other IP institutions leading to better services (cheaper, faster, higher quality) to their stakeholders and better outcome of IP administration	53	40	55
VII.1	IP-based platforms and tools for knowledge transfer, technology adaptation and diffusion from developed to developing countries, particularly least developed countries, to address global challenges	615	535	603
VIII.1	More effective communication to a broad and diverse public about intellectual property and WIPO's role	1,283	1,188	1,193
VIII.2	Improved service orientation and responsiveness to inquiries	1,409	1,396	1,441
VIII.4	Open, transparent and responsive interaction with non-governmental stakeholders	786	1,184	1,296
VIII.5	WIPO effectively interacts and partners with UN and other IGO processes and negotiations	4,190	4,430	3,951
	Total	13,255	14,278	15,220

<sup>&</sup>lt;sup>43</sup> The data reflect the traffic to External Offices' homepages for all available languages.

#### **Program 20: Resources by Cost Category**

	2018/19 Approved	2018/19 Budget after	2020/21 Proposed		from 2018/19 roved Budge
	Budget	Transfers	Budget	Amount	%
Personnel Resources					
Posts	8,855	9,798	10,237	1,382	15.6%
Temporary Staff	706	509	515	(192)	-27.19
Other Staff Costs	-	-	-	-	n/a
Total A	9,561	10,306	10,751	1,190	12.49
Non-personnel Resources					
Internships and WIPO Fellowships					
Internships	149	81	149	-	0.09
WIPO Fellowships	50	25	50	-	0.00
Sub-total	199	106	199	-	0.00
Travel, Training and Grants					
Staff Missions	767	821	1,009	242	31.69
Third-party Travel	615	717	493	(122)	-19.99
Training & Related Travel Grants	15	20	211	196	1306.79
Sub-total	1,397	1,558	1,713	316	22.69
Contractual Services					
Conferences	298	247	376	78	26.29
Publishing	15	15	25	10	66.79
Individual Contractual Services	345	481	666	321	93.09
Other Contractual Services	100	310	58	(42)	-42.0
Sub-total	758	1,052	1,125	367	48.49
Finance Costs	-	-	-		
Sub-total	-	-	-	-	n/
Operating Expenses					
Premises & Maintenance	1,041	1,057	950	(91)	-8.79
Communication	65	72	36	(29)	-45.09
Representation & Other Operating Expenses	139	65	337	198	142.49
UN Joint Services	1	1	-	(1)	-100.09
Sub-total	1,246	1,195	1,323	77	6.19
Equipment and Supplies					
Furniture & Equipment	26	11	48	22	86.29
Supplies & Materials	67	50	60	(7)	-10.49
Sub-total	93	60	108	15	16.69
Total B	3,693	3,972	4,468	775	21.09
TOTAL	13,255	14,278	15,220	1,965	14.89
POSTS	24	29	28	4	

# Strategic Goal IX

# EFFICIENT ADMINISTRATIVE AND FINANCIAL SUPPORT

Expected Result	Performance Indicators	Responsible Program(s)
IX.1	% of queries for legal advice and services that receive prompt responses from OLC	Program 21
Effective, efficient, quality and customer-oriented support	Timely provision of financial and management reports and analysis required by senior management, Program Managers and Member States	Program 22
services both to internal clients and to external stakeholders	% of PBC documents published on time	Program 22
and to external stakenoiders	WIPO's ERP system (AIMS) is operating efficiently and being managed according to best practices	Program 22
	Ongoing enhancements to AIMS are introduced efficiently and respond to business needs	Program 22
	Enhanced and new automated processes in the HR Operations Service	Program 23
	Collective Medical Insurance Protection rate	Program 23
	Cost savings for goods and services procured by WIPO	Program 24
	% of expenditure with corporate entities through use of Long Term Agreements (LTAs)	Program 24
	% of user satisfaction with the tendering process	Program 24
	Processing time of TaM requests	Program 24
	Processing time Visa	Program 24
	Average air ticket fare	Program 24
	Average service fee	Program 24
	% compliance with the advance purchase rule	Program 24
	WIPO premises and installations remain fit for purpose	Program 24
	WIPO premises are effectively used and occupied	Program 24
	ICT systems are designed, developed and implemented against WIPO agreed standards for data, applications and technology	Program 25
	Increase in the number of common ICT components used in the implementation of IP Platforms	Program 25
	ICT platforms are cost-effectively hosted and managed in line with business demands	Program 25
	Customer satisfaction	Program 25
	ICT projects are managed in accordance with the WIPO project management and service transition guidelines	Program 25
	% of internal and external participants satisfied with WIPO Conference Services	Program 27
	% of Committees and Working Group documents published on time (i.e two months before the relevant meeting)	Program 27
	Cost per word of translation	Program 27
	Cost effective printing	Program 27
	Compliance with records and archives management principles and good practices	Program 27
	% of staff aware of their information security responsibilities, security policies and best practices	Program 28
IX.2	Improved Organizational Resilience and Preparedness	Program 21
An agile and smooth functioning Secretariat with a well-managed and appropriately skilled	Satisfactory financial report from the External Auditors confirms the conformity of financial operations to the provisions of the applicable WIPO conventions and treaties, the WIPO Financial Regulations and Rules and IPSAS	Program 22
workforce which is effectively delivering results	Return on invested funds in line with benchmarks established by the Advisory Committee Investments (ACI) or by the investment policy	Program 22
	Enhanced maturity of managing for results (RBM) (including Risk Management)	Program 22
	% of WIPO operational units that have substantively completed the gender marker coding in the annual workplans	Program 22
	Payments to commercial suppliers made on time	Program 22
	Increased participation from receiving Offices (ROs) and increased volume of search fees in the PCT-Fee netting pilot program	Program 22
	Reduction in the no. of claims related to rule 16.1(e) from International Searching Authority (ISAs)	Program 22
	Geographical diversity: % of staff per region	Program 23
	Recruitment lead time	Program 23

Expected Result	Performance Indicators	Responsible Program(s)
	% of staff whose performance is evaluated against their individual objectives and competencies	Program 23
	No. of days to: (i) notify staff of decisions on grievances (ii) notify staff of decisions on rebuttals (iii) provide responses to requests for advice	Program 23
	Gender balance: % of women from P4 to D2 levels	Program 23
	Enhanced maturity of HR Planning	Program 23
	% of staff who have completed the mandatory training programs	Program 23
	Increase in applications from unrepresented Member States	Program 23
IX.3	% of WIPO staff being aware of WIPO ethics principles and policies	Program 21
An enabling working environment supported by an effective	% of staff members that have signed a statement attesting that they have read and intend to abide by the WIPO Code of Ethics	Program 21
regulatory framework and appropriate channels to address	% of relevant staff members who comply with WIPO's Financial Disclosure Policy	Program 21
staff concerns	Enhanced management awareness and accountability for the application of the regulatory framework	Program 22
IX.4	Improved physical access to the WIPO Campus	Program 24
An environmentally and socially	Reduced impact of WIPO activities on the environment	Program 24
responsible Organization in which WIPO staff, delegates, visitors and	WIPO Offices meet standards derived from security risk assessments	Program 28
information and physical assets are safe and secure	% of information risks, including third party risks, reported and managed consistently within WIPO's risk tolerances	Program 28
	Information Security vulnerabilities are remediated within agreed timelines	Program 28
	Compliance with the UN Security Management Framework of Accountability	Program 28
	Increased compliance with Information Security policies	Program 28
	Enhanced capability to detect and respond to information security threats ensuring minimal business disruption	Program 28
IX.5	No interference and perceived independence by key stakeholders	Program 26
Improved accountability,	% of Oversight work completed and reported in a timely manner	Program 26
organizational learning, value for money, stewardship, internal	% of internal stakeholders who perceive that IOD recommendations are SMART	Program 2
control and corporate governance	% of internal stakeholders who perceive that Oversight work is relevant	Program 2
through assistance from effective and independent oversight	No. of Oversight recommendations accepted	Program 26

### PROGRAM 21 Executive Management

### Implementation Strategies

- Strengthen engagement with Member States: Undertake regular, targeted communications with Member States to disseminate information and garner feedback on program implementation to further reinforce transparency;
- Strengthen internal coherence: Champion and support decisive, integrated and accountable management
  focused on the delivery of results while fostering ethical conduct and governance responsibility. Ensure the effective
  coordination of WIPO's activities contributing to the UN Sustainable Development Goals (SDGs). Coordinate the
  functioning of WIPO's External Offices aiming at ensuring that the network adds value, efficiency and effectiveness
  to program delivery in a coordinated and complimentary manner and ensuring the smooth expansion of the network
  in line with the decisions of the Member States;
- Deliver prompt and reliable legal advice and services: Provide effective support and advice to the Director General, the Secretariat, and Member States on a wide range of constitutional, contract, treaty, and administrative law matters, consistent with statutory requirements and applicable law with a view to ensuring the effective administration and performance of the Organization and its overall body of laws, including the smooth functioning of the meetings of its constituent organs;
- Develop WIPO's systematic approach in the area of the judicial administration of IP through the WIPO
   Judicial Institute: Support the efficient and effective judicial administration of IP in Member States, aligned with
   national legal traditions, and economic and social circumstances. Provide online and offline platforms for the
   exchange of IP information and practices of common concern among national and regional judiciaries. Support
   Member States in strengthening the human and institutional capacities of the judiciary for IP adjudication. Conduct
   and coordinate research and studies on judicial systems and decisions on IP. Maximize institutional synergies by
   building formal and informal cooperation mechanisms with and among national and regional judicial and quasi judicial bodies working in IP;
- Enhance the organization of the WIPO Assemblies: Ensure efficient and timely internal and external coordination, planning and preparation of the Assemblies to facilitate the work of Member States and observers in WIPO's governing bodies;
- Further develop WIPO's comprehensive ethics and integrity system: Further develop standards and principles
  that meet best practices in the United Nations System, building on WIPO's ethics and integrity principles as laid
  down in its Code of Ethics. Undertake awareness raising and sensitization activities to further enhance the
  Organization's ethical culture and strengthen ethical conduct by all staff at all levels of the Organization. Provide
  advisory services to WIPO managers; further develop follow-up procedures and other related services;
- Improve WIPO's overall operational resilience: Continue to develop policy, plans and guidance, to further strengthen the capabilities required to ensure operational processes when exposed to a broad range of risks. Organize targeted training exercises for the Crisis Management Team and critical staff teams. Conduct key awareness raising activities along with continued collaboration on security training and disaster recovery exercises;
- Build WIPO's contribution to the United Nations Chief Executive Board (CEB): Strengthen WIPO's active role
  in the CEB to facilitate coordination and cooperation within the United Nations System, including through its
  contribution to the system-wide-strategy for the realization of the SDGs. Engage in UN-wide initiatives to promote
  innovation and creativity including sharing of good practices and lessons learned;
- Provide event-related services to Member States and other stakeholders: Support Member States and other stakeholders in organizing high-level events to increase the visibility and raise awareness of the role of IP in fostering economic, social and cultural development;
- Improve the prevention and handling of grievances and conflict: Conduct targeted outreach to staff, including
  through bilateral talks, staff meetings, training courses, round table discussions through a peer-support group
  ('Relays' network), to build awareness and encourage recourse to conflict resolution mechanisms, notably mediation,
  when appropriate, with a view to fostering a harmonious and effective work environment.

# Risks and Mitigation Actions

Risk(s)	Mitigation Action(s)
The geographical separation of External Offices from Headquarters can potentially result in fragmentation in coordination and communication.	Maintain continuous and structured engagement to ensure that the work of the External Offices, particularly the work of those offices recently established, is fully integrated into the work of the Organization in a coherent and coordinated manner and in line with the Results Framework, workplans and day-to-day functioning of the Organization. <sup>44</sup>
WIPO's effective engagement with Member States is of paramount importance to the achievement of timely results. At risk is reduced progress in WIPO's intergovernmental processes, including in normative discussions, and increased cost or extended schedules for implementing related Programs. As the international rule-making body for IP, such a situation would negatively impact WIPO's credibility.	Continued close, trusted and transparent coordination between the Secretariat and Member States.

# **Expected Results and Performance Indicators**

Expected Result	Performance Indicators	Baselines	Targets	
I.1 Enhanced cooperation among Member States on development of balanced international normative frameworks for IP	% of treaty notifications that are promptly processed by OLC	92% of treaty notifications are processed by OLC within 3 days (2018)	95%	
I.2 Tailored and balanced IP legislative, regulatory and policy frameworks	Level of sustained engagement by Member State judiciaries	64 countries represented in the Judges Forum (2018)	65 countries represented per Judges Forum	
III.2. Enhanced human resource capacities able to deal with the broad range of requirements for the effective use of IP for development in developing countries, LDCs and countries with economies in transition	Level of satisfaction of participants in 89% judicial training  r the ent		> 85%	
IV.2. Enhanced access to, and use of, IP information by IP institutions and the public to promote innovation and creativity	anced access to, and use of, IP judgments database relation by IP institutions and public to promote innovation		8	
VIII.1 More effective communication to a broad and diverse public about intellectual property and WIPO's role	No. of Member States participating in 42 (2018) e effective communication to a the WIPO Awards Program ad and diverse public about llectual property and WIPO's		45 per year	
VIII.3 Effective engagement with Member States	% of Committee Meetings for which pre-Committee information meetings for Member States are held	87%	90%	
	Satisfaction rate of Member States and stakeholders with the organization of events	90% (2018)	85%	
	% of official documentation prepared by OLC that is published on time	<ul><li>95% on time</li><li>5% within 1 week after the due date (2018)</li></ul>	95% on time	
	Timeliness of publication of Assemblies documents	89% on time (2018)	90% on time	
	Delegates' satisfaction levels with the organization of the Assemblies	93% overall satisfaction (2018)	80% overall satisfaction	

<sup>&</sup>lt;sup>44</sup> See Program 20 (External Relations, Partnerships and External Offices)

Expected Result	Performance Indicators	Baselines	Targets	
VIII.5 WIPO effectively interacts and partners with UN and other IGO processes and negotiations	New joint initiatives with other UN 1 additional (2018) agencies/IGOs		2 additional in 2020/21	
IX.1 Effective, efficient, quality and customer-oriented support services both to internal clients and to external stakeholders	% of queries for legal advice and services that receive prompt responses from OLC	95% of requests for legal advice are responded to within the timeframe requested, or within 3 days when no deadline is specified (2018)	95%	
IX.2  An agile and smooth functioning Secretariat with a well managed and appropriately skilled workforce which is effectively delivering results	Improved Organizational Resilience and Preparedness	Draft Business Continuity Plans (BCPs) drawn up and shared with: (i) Critical business functions: - Procurement and travel - Communications - DPPF, HRMD, ICTD, OLC, PID, SIAD (ii) and critical applications / data sources were covered in the draft BCPs for: - Global Brands Databases, IPOBS, UPOV (2018)	100% of organizational BCPs for critical business and support functions are updated annually	
IX.3  An enabling working environment supported by an effective regulatory framework and appropriate channels to address staff concerns	% of WIPO staff being aware of WIPO ethics principles and policies	86% (2016 Ethics Office Survey)	Maintain	
	% of staff members that have signed a statement attesting that they have read and intend to abide by the WIPO Code of Ethics	tbd (end 2019)	75%	
	% of relevant staff members who comply with WIPO's Financial Disclosure Policy	100% of relevant staff: -38% female -62% male	95%	

## Resources for Program 21

The overall resources for Program 21 in 2020/21 show an increase of 31 per cent compared to the 2018/19 Approved Budget, reflecting: (i) WIPO's increased engagement related to the SDGs (ER VIII.5), resulting in a shift in resources from ER IX.2; (ii) the centralization of WIPO events and protocol-related activities (ER VIII.3); (iii) an increased demand for legal services (ER IX.1); (iv) the creation of a program dedicated to the judicial administration of IP (ERs I.2, III.2 and IV.2); and (vi) the transfer of messenger and driver services from Program 27 (ER IX.1).

In addition, the increased resources dedicated to ER IX.3 address the needs for the WIPO ethics function, including provisions for the Financial Disclosure and Declaration of Interests (FDDI) and the Protection against Retaliation (PaR).

The shift in resources from ER I.1 to ER IX.1 is due to more accurately aligning personnel resources with the demands of the Office of the Legal Counsel.

The decrease of temporary staff resources reflects the regularization of two continuing functions.

#### Program 21: Resources by Result

(in thousands of Swiss francs)

	Expected Result No. and Description	2018/19 Approved Budget	2018/19 Budget after Transfers	2020/21 Proposed Budget
1.1	Enhanced cooperation among Member States on development of balanced international normative frameworks for IP	607	565	550
1.2	Tailored and balanced IP legislative, regulatory and policy frameworks	-	587	1,217
III.2	Enhanced human resource capacities able to deal with the broad range of requirements for the effective use of IP for development in developing countries, LDCs and countries with economies in transition	-	420	927
IV.2	Enhanced access to, and use of, IP information by IP institutions and the public to promote innovation and creativity	-	195	331
VIII.1	More effective communication to a broad and diverse public about intellectual property and WIPO's role	194	144	129
VIII.3	Effective engagement with Member States	7,342	8,242	8,013
VIII.5	WIPO effectively interacts and partners with UN and other IGO processes and negotiations	141	686	1,085
IX.1	Effective, efficient, quality and customer-oriented support services both to internal clients and to external stakeholders	3,854	6,144	6,586
IX.2	An agile and smooth functioning Secretariat with a well managed and appropriately skilled workforce which is effectively delivering results	6,969	5,420	6,072
IX.3	An enabling working environment supported by an effective regulatory framework and appropriate channels to address staff concerns	941	1,115	1,354
	Total	20,047	23,518	26,262

#### Funds in Trust Potentially Available for Programming in 2020/211

Fund-in-Trust (FIT)	Balance as of December 31, 2018	Estimated Contributions 2019 <sup>2</sup>	Estimated Expenditures end 2019	Expected Balance end 2019	Estimated Contributions 2020/21 <sup>2</sup>	Estimated Amount Available for Programming in 2020/21
Program 21						
Australia <sup>3</sup>	575	-	575	-	-	-
Total	575	-	575	-	-	-

<sup>&</sup>lt;sup>1</sup> The figures do not include interest and exchange rate adjustments. These funds generally provide for activities spanning a period of time exceeding or overlapping with a single biennium.

<sup>&</sup>lt;sup>2</sup> The estimated contributions in 2019 and 2020/21 are indicative and are based on previous funding patterns. They do not represent Member States' commitments except in those cases where the FIT Agreement includes such a commitment. Annual contributions may vary.

<sup>&</sup>lt;sup>3</sup> This FIT includes several activities carried out under Programs 1, 3, 5, 9, 15, 16, 18 and 30. The Government of Australia is currently considering a possible FIT III.

#### **Program 21: Resources by Cost Category**

	2018/19 2018/19 Approved Budget after	Approved Budget after Pro		Difference from 2018/19 Approved Budget	
	Budget	Transfers	Budget	Amount	9
Personnel Resources					
Posts	15,034	17,546	19,730	4,696	31.29
Temporary Staff	1,745	1,443	1,427	(318)	-18.29
Other Staff Costs	-	-	-	-	n/
Total A	16,780	18,988	21,157	4,378	26.19
Non-personnel Resources					
Internships and WIPO Fellowships					
Internships	-	51	-	-	n
WIPO Fellowships	-	-	24	24	n,
Sub-total	-	51	24	24	n
Travel, Training and Grants					
Staff Missions	822	902	957	135	16.4
Third-party Travel	10	81	610	600	6000.0
Training & Related Travel Grants	5	5	128	123	2460.0
Sub-total	837	988	1,695	858	102.5
Contractual Services					
Conferences	60	198	100	40	66.7
Publishing	7	8	7	-	0.0
Individual Contractual Services	855	637	1,110	255	29.8
Other Contractual Services	85	961	542	457	537.6
Sub-total	1,007	1,803	1,759	752	74.7
Finance Costs	-	-	-		
Sub-total	-	-	-	-	n
Operating Expenses					
Premises & Maintenance	-	10	220	220	n
Communication	-	-	30	30	n
Representation & Other Operating Expenses	800	912	750	(50)	-6.3
UN Joint Services	80	105	80	-	0.0
Sub-total	880	1,027	1,080	200	22.7
Equipment and Supplies					
Furniture & Equipment	-	189	20	20	n
Supplies & Materials	544	472	528	(16)	-3.0
Sub-total	544	661	548	4	0.6
Total B	3,268	4,530	5,105	1,838	56.2
TOTAL	20,047	23,518	26,262	6,215	31.0
POSTS	35	47	51	16	

## PROGRAM 22 Program and Resource Management

### Implementation Strategies

- Manage investments, under the oversight of the Advisory Committee on Investments (ACI). With the assistance of
  investment advisors, the Organization will manage its core and strategic cash in accordance with the Organization's
  investment policy as well as carefully monitor and manage the Organization's operating cash within the context of
  persistent negative interest rates for the Swiss franc;
- Strengthen management of foreign exchange risks by gradually extending the netting solution for foreign exchange flows between IP Offices and the IB to include additional Offices beyond those included in the pilot in 2018/19.
   Examine the feasibility of extending the solution to include flows beyond those related to PCT, such as those relating to Madrid and the Hague Systems;
- Provide efficient and quality services to fee-paying customers of WIPO's Global IP systems through modernized
  payment systems, customer-driven account management tools, a strengthened finance service desk and the
  deployment of a Contracting Party e-portal for distribution reporting. Expand the integration and implementation of
  the global payment platform (adopted as part of the Global IP Platform Project) to all revenue-generating sectors;
- Continue to operate the results-based system to enhance performance and cost-effectiveness of WIPO operations
  and strengthen management accountability. Mainstream gender perspectives in WIPO policies and programs,
  including the identification and monitoring of applicable gender-sensitive performance indicators. Identify
  opportunities for the simplification of processes and systems;
- Continue to advance the maturity of risk management and internal controls through: (i) progress on the activities set
  out in the anti-fraud roadmap; (ii) enhancing the use of data analytics/ICT systems to monitor and strengthen
  controls; (iii) systematic follow-up of audit and oversight recommendations; and (iv) the facilitation of the work of the
  Risk Management Group;
- Provide robust support and services to users of the Enterprise Resource Planning (ERP) and Enterprise Performance Management (EPM) Systems that are being mainstreamed in 2018/19. The expanded footprint and high dependence of multiple critical business processes on the ERP systems will necessitate a further increase in maturity to ensure the effective operation of the ERP system and its ongoing evolution to respond to business needs. This will require the completion of the transformation of structure, processes and skill sets as well as establishment of a resource model that provides for quality and sustainability Planning and preparations for the shift of the ERP systems to the cloud will also be undertaken in the biennium.

## Risks and Mitigation Actions

Risk(s)	Mitigation Action(s)
There is a risk that the value of some or all of the investments made under the investment strategies that were approved by Member States for operating, core and strategic cash pools could decrease, either temporarily or permanently, which could result in a reduction in net assets (reserves). The potential for a greater loss will be higher as the cash holdings in each of these cash pools increase over time.	Investments held for operating, core and strategic cash will be diversified in accordance with the guidelines permitted by the policy on investments, following its revision in 2017. Each cash pool's investment performance will be closely monitored by the ACI and by the Organization's investment advisors regularly, with adjusting action taken when necessary.

### **Expected Results and Performance Indicators**

Expected Result	Performance Indicators	Baselines	Targets
IX.1. Effective, efficient, quality and customer-oriented support services	Timely provision of financial and management reports and analysis required by senior management,	Monthly closure completed 10 working days after month end for 9 out of 10 months <sup>45</sup> (2018)	Monthly closure completed 10 working days after month end except for January and December
both to internal clients and to external stakeholders	Program Managers and Member States		

<sup>&</sup>lt;sup>45</sup> January and December are excluded due to the financial closure process.

Expected Result	Performance Indicators	Baselines	Targets
	WIPO's ERP system (AIMS) is operating efficiently and being managed according to best practices	<ul> <li>uptime: 99.9%</li> <li>average time to close high priority incidents: 2.49 days (2018)</li> <li>ITIL compliant processes: 3</li> <li>average cost per incident: 2,461 CHF (2018)</li> </ul>	<ul> <li>uptime: 99.90%</li> <li>average time to close high priority incidents: 2 days</li> <li>ITIL compliant processes: 6</li> <li>average cost per incident: 2,000 CHF</li> </ul>
	Ongoing enhancements to AIMS are introduced efficiently and respond to business needs	<ul> <li>Average cost per change request: tbd</li> <li>Level of user satisfaction: 72% (2018)</li> </ul>	<ul><li>Average cost per change request: 3,250 CHF</li><li>Level of user satisfaction: 80%</li></ul>
	% of PBC documents published on time	<ul> <li>43% on time</li> <li>14% within 1 week after the due date</li> <li>29% within 4 weeks after the due date</li> <li>(2018)</li> </ul>	60% on time
IX.2  An agile and smooth functioning Secretariat with a well managed and appropriately skilled workforce which is effectively delivering results	Satisfactory financial report from the External Auditors confirms the conformity of financial operations to the provisions of the applicable WIPO conventions and treaties, the WIPO Financial Regulations and Rules and IPSAS	Clean audit report received for 2017 and answers provided to all financial audit recommendations	Clean audit report for both years of the biennium
	Return on invested funds in line with benchmarks established by the Advisory Committee Investments (ACI) or by the investment policy	Investments are held in accordance with the investment policy and are in line with benchmarks established by the policy/ACI	Return on invested funds is in line with the benchmark established by the investment policy/ACI
	Increased participation from Receiving Offices (ROs) and increased volume of search fees in the PCT-Fee netting pilot program	30 ROs, representing approximately 65.8% of PCT search fee volume in relation to 3 ISAs (end 2018)	Participating ROs represent all of PCT search fee volume in relation to participating ISAs (end 2021)
	Reduction in the no. of claims related to rule 16.1(e) from International Searching Authority (ISAs).	5 ISAs submitted claims related to rule 16.1(e) in 2018, of which three ISAs were participants in the netting pilot program (2018)	Claims related to rule 16.1(e) from participating ISAs will be eliminated by end 2021
	Payments to commercial suppliers made on time	<ul> <li>Net 30-day payments: 94% paid on time based on the invoice date indicated by the supplier</li> <li>Immediate payments: 94% paid within 1 week of the receipt date (2017)</li> </ul>	<ul> <li>90% of net 30-day payments are paid on time based on the invoice date indicated by the supplier</li> <li>90% of immediate payments are paid within 1 week of the receipt date</li> </ul>
	Enhanced maturity of managing for results (RBM) (including Risk Management) <sup>46</sup>	Maturity Level 4 (2016/17)	Maturity level 4.5 (end 2021)
	% of WIPO operational units that have substantively completed the gender marker coding in the annual workplans	46 operational units (47%) out of 97 units substantively completed the gender marker coding in the 2018 workplan (end 2018)	At least 60% of WIPO's operational units have substantively completed the gender marker
IX.3.  An enabling working environment supported by an effective regulatory framework and appropriate channels to address staff concerns	Enhanced management awareness and accountability for the application of the regulatory framework	tbd	tbd

<sup>&</sup>lt;sup>46</sup> The scale and ratings are based on the Joint Inspection Unit System-wide Review of RBM in the UN System. The rating scale: Stage 1-Not started; Stage 2- Exploration for mainstreaming; Stage 3- In the process of mainstreaming; Stage 4- Fully mainstreamed and continuous learning for refinement/adjustment; Stage 5- Evaluation and renewal.

## Resources for Program 22

The overall resources for the Program in 2020/21 show an increase of 4.4 per cent compared to the 2018/19 Approved Budget.

The number of posts remain stable in the 2020/21 biennium. The decrease in personnel resources reflects the personnel costing for 2020/21, which takes into account the reduction of the PAM for Geneva, effective on June 1, 2018, as well as costing adjustments due to differences in the occupancy of posts. The slight increase in temporary resources primarily reflects additional temporary administrative support within the Finance Division.

The increase in non-personnel resources reflects additional resources to cover: (i) ongoing operations, user support and enhancements of WIPO's ERP systems (AIMS), reflected under ER IX.1; (ii) the provision for anticipated negative interest rates on Swiss franc deposits, reflected under ER IX.2; and (iii) the possible extension of the netting solution, reflected under ER IX.2.

The resources dedicated to ER IX.3 reflect the increased emphasis on advancing the maturity of risk management and internal controls.

#### Program 22: Resources by Result

	Expected Result No. and Description	2018/19 Approved Budget	2018/19 Budget after Transfers	2020/21 Proposed Budget
IX.1	Effective, efficient, quality and customer-oriented support services both to internal clients and to external stakeholders	17,561	17,112	18,398
IX.2	An agile and smooth functioning Secretariat with a well managed and appropriately skilled workforce which is effectively delivering results	17,615	18,177	18,158
IX.3	An enabling working environment supported by an effective regulatory framework and appropriate channels to address staff concerns	1,165	1,407	1,522
IX.5	Improved accountability, organizational learning, value for money, stewardship, internal control and corporate governance through assistance from effective and independent oversight	1,862	1,789	1,820
	Total	38,203	38,485	39,898

#### **Program 22: Resources by Cost Category**

		2018/19 2018/19 Approved Budget after	2020/21 Proposed	Difference from 2018/19 Approved Budget		
		Budget	Budget Transfers	Budget	Amount	%
۹.	Personnel Resources					
	Posts	24,237	23,013	23,892	(345)	-1.4%
	Temporary Staff	883	902	992	109	12.4%
	Other Staff Costs	-	-	-	-	n/a
	Total A	25,120	23,915	24,884	(236)	-0.99
3.	Non-personnel Resources					
	Internships and WIPO Fellowships					
	Internships	-	3	-	-	n/
	WIPO Fellowships	-	-	-	-	n/
	Sub-total	-	3	-	-	n/
	Travel, Training and Grants					
	Staff Missions	90	126	118	29	31.89
	Third-party Travel	407	389	407	-	0.0
	Training & Related Travel Grants	23	20	110	87	378.3
	Sub-total	519	535	635	116	22.3
	Contractual Services					
	Conferences	41	70	51	11	25.9
	Publishing	-	-	-	-	n
	Individual Contractual Services	815	821	1,377	562	69.0
	Other Contractual Services	9,398	10,579	11,240	1,842	19.6
	Sub-total	10,254	11,471	12,668	2,415	23.6
	Finance Costs	1,702	1,851	1,066		
	Sub-total	1,702	1,851	1,066	(636)	-37.4
	Operating Expenses					
	Premises & Maintenance	9	107	9	-	0.0
	Communication	-	-	-	-	n
	Representation & Other Operating Expenses	401	439	435	34	8.4
	UN Joint Services	190	163	198	8	4.2
	Sub-total	600	709	642	42	6.9
	Equipment and Supplies					
	Furniture & Equipment	-	1	-	-	n
	Supplies & Materials	9	1	4	(5)	-52.9
	Sub-total	9	3	4	(5)	-52.9
	Total B	13,083	14,570	15,015	1,931	14.8
Ī	TOTAL	38,203	38,485	39,898	1,695	4.4
	POSTS	72	72	72	-	
		·-	·-	·-		

# PROGRAM 23 Human Resources Management and Development

### Implementation Strategies

- Continue to develop an enabling environment for a more agile workforce through skills realignment and career support, in line with the strategic goals of the Organization; streamline HR processes;
- Reinforce WIPO as an employer of choice through competitive conditions of employment, a harmonious and respectful workplace, opportunities for professional growth, promotion of staff well-being and work-life balance;
- Strengthen HRMD's role as a business partner, providing support and advice to managers and staff;
- Build a culture of commitment and accountability towards effective people management by providing relevant guidance and training to managers;
- Maintain a sound, modern and up-to-date regulatory framework for human resources management that supports
  operational efficiency and meets the evolving needs of the Organization and its staff;
- Continue to work towards a more equitable geographical representation and gender balance through broader and enhanced recruitment outreach programs and initiatives in partnership with Member States;
- Ensure effective and responsive communication of HR initiatives to staff and managers; optimize channels of
  communication to staff, the staff representative body and other bodies that have a mandate relating to personnel
  administration and staff welfare;
- Continue the modernization and integration of ERP systems related to HR processes to gain further operational efficiencies and provide high-quality data for decision-making purposes while, at the same time, fostering the proficiency of staff and managers in the use of such systems.

### Risks and Mitigation Actions

Risk(s)	Mitigation Action(s)
WIPO's business needs and operations continue to evolve, reflecting a change in required job profiles, especially for language and technology related skills and expertise. Competitiveness in recruitment capabilities is critical in these areas of global skill shortages, and the UN common system's approach can represent	HRMD, in partnership with the business areas involved, will pursue more proactive and flexible recruitment practices and will look to fully utilize the mechanisms available (e.g. recruitment incentive) in this respect.
hindrances to securing the right skills within the timeframes required. A further constraint may be posed by the Organization's inability to address profile changes at the pace required as a result of the implementation of the new retirement policy.	HRMD will dynamically manage workforce realignment to reflect the Organization's needs, utilizing the mechanisms provided under the SRRs.

## **Expected Results and Performance Indicators**

Expected Result	Performance Indicators	Baselines	Targets
IX.1 Effective, efficient, quality and customer-oriented support services both to internal clients and to external stakeholders	Staff perception of WIPO Core Values	tbd	tbd
	% of staff satisfied with HR services	tbd	tbd

Expected Result	Performance Indicators	Baselines	Targets
IX.2 An agile and smooth functioning Secretariat with a well managed and appropriately skilled workforce which is effectively delivering results	Geographical diversity: % of staff <sup>47</sup> per region	Africa: 10% Asia & the Pacific: 19.7% Eastern & Central Europe & Central Asia: 8.6% Latin America & the Caribbean: 7.3% Middle East: 1.9% North America: 10.5% Western Europe: 41.9% (as at December 2018)	Agreement among Member States on WIPO's policy on geographical distribution
	Gender balance: % of women from P4 to D2 levels	P4 – 46.4% P5 – 34.0% D1 – 36.4% D2 – 15.4% (end 2018)	P4 - 50% P5 - 43% D1 - 37% D2 - 24%
	Recruitment lead time	18.63 weeks <sup>48</sup> (2018)	18 weeks
	Enhanced maturity of HR Planning <sup>49</sup>	Stage 3 (end 2017)	Stage 4
	Increase in applications from unrepresented Member States	7.1%	8%
	PMSDS compliance rate	2018: 90% (as of April 30 in every following year)	100%
	% of staff who have completed the mandatory training programs	tbd end 2019	100%
	No. of days to: (i) notify staff of decisions on grievances (ii) notify staff of decisions on rebuttals (iii) provide responses to requests for advice	(i) 60 days from receipt of response to grievance (ii) 30 days from receipt of response to rebuttal (iii) Out of 392 requests for advice received in 2018, a response was provided within: - 1 day in 83.7% of cases, - 2 to 5 days in 15.3% of cases, and - more than 5 working days in 1% of the cases. (2018)	(i) 60 days from receipt of response to grievance (ii) 30 days from receipt of response to rebuttal (iii) 5 working days from receipt of request for advice

## Resources for Program 23

The overall resources for the Program in 2020/21 show an increase of 13.9 per cent compared to the 2018/19 Approved Budget.

The net increase in non-personnel resources is due to a combination of reduced costs as a result of insourcing medical services and additional resources for: (i) the promotion of gender equality and more equitable geographical representation; and (ii) an organization-wide training on staff well-being.

The increase in personnel resources reflects: (i) the enhancement of the WIPO Rewards and Recognition Program, including the WIPO Performance Reward<sup>50</sup>; (ii) the assignment of additional posts to support the WIPO Medical Unit as well as the human resources operations, planning and classification functions; and (iii) the reclassification of three posts.

<sup>&</sup>lt;sup>47</sup> Only posts in the Professional and higher categories are subject to geographical distribution.

<sup>&</sup>lt;sup>48</sup> Regular-funded staff on fixed-term, permanent and continuing appointments, based on post grade.

<sup>&</sup>lt;sup>49</sup> The scale and ratings are based on the Joint Inspection Unit System-wide Review of RBM in the UN System (see Program 22).

<sup>50</sup> In line with ICSC document A/72/30.

#### Program 23: Resources by Result

(in thousands of Swiss francs)

i	Expected Result No. and Description	2018/19 Approved Budget	2018/19 Budget after Transfers	2020/21 Proposed Budget
IX.1	Effective, efficient, quality and customer-oriented support services both to internal clients and to external stakeholders	12,006	12,781	12,613
IX.2	An agile and smooth functioning Secretariat with a well managed and appropriately skilled workforce which is effectively delivering results	12,624	12,938	15,437
	Total	24,630	25,719	28,050

#### Funds In Trust Potentially Available for Programming in 2020/211

Fund-in-Trust (FIT)	Balance as of December 31, 2018	Estimated Contributions 2019 <sup>2</sup>	Estimated Expenditures end 2019	Expected Balance end 2019	Estimated Contributions 2020/21 <sup>2</sup>	Estimated Amount Available for Programming in 2020/21
Program 23						
Republic of Korea (Professional Officers) <sup>3</sup>	1,020	173	728	466	776	1,242
TOTAL	1,020	173	728	466	776	1,242

<sup>&</sup>lt;sup>1</sup>The figures do not include interest and exchange rate adjustments. These funds generally provide for activities spanning a period of time exceeding or overlapping with a single biennium.

<sup>&</sup>lt;sup>2</sup> The estimated contributions in 2019 and 2020/21 are indicative and are based on previous funding patterns. They do not represent Member States' commitments except in those cases where the FIT Agreement includes such a commitment. Annual contributions may vary.

<sup>&</sup>lt;sup>3</sup> Includes Professional Officers hired under Programs 5, 9 and 11.

## **Program 23: Resources by Cost Category**

A. Personnel Resources  Posts 16,274  Temporary Staff 637  Other Staff Costs 2,120	2018/19 2020/21 et after Proposed		ce from 2018/1 proved Budge
Posts 16,274 Temporary Staff 637 Other Staff Costs 2,120  Total A 19,030  3. Non-personnel Resources Internships and WIPO Fellowships Internships	nnsfers Budget	Amount	9
Temporary Staff Other Staff Costs 2,120  Total A 19,030  Non-personnel Resources Internships and WIPO Fellowships Internships  Internships  WIPO Fellowships  Sub-total 49  Travel, Training and Grants Staff Missions 247 Third-party Travel 65 Training & Related Travel Grants  Sub-total 312  Contractual Services Conferences 25 Publishing 23 Individual Contractual Services 31,410 Sub-total 4,289  Finance Costs Sub-total  Operating Expenses Premises & Maintenance Communication Representation & Other Operating Expenses Funiture & Equipment Sub-total 865  Equipment and Supplies Furniture & Equipment Supplies & Materials Sub-total 85 Sub-total 85 Sub-total 865			
Total A 19,030  Non-personnel Resources Internships and WIPO Fellowships Internships Internship Internships Internship Internships Interns	16,374 17,096	822	5.19
Total A 19,030  Non-personnel Resources Internships and WIPO Fellowships  Internships	1,102 533	(104)	-16.39
Internships and WIPO Fellowships Internships	2,120 4,808	2,688	126.89
Internships and WIPO Fellowships  Internships  MIPO Fellowships  Sub-total  Travel, Training and Grants  Staff Missions  Staff Missions  Training & Related Travel Grants  Sub-total  Contractual Services  Conferences  Publishing  23  Individual Contractual Services  3,410  Sub-total  Sub-total  312  Contractual Services  Conferences  Prublishing  23  Individual Contractual Services  3,410  Sub-total  4,289  Finance Costs  Sub-total  Operating Expenses  Premises & Maintenance  Communication  Representation & Other Operating Expenses  THUN Joint Services  Typ1  Sub-total  Equipment and Supplies  Furniture & Equipment  Supplies & Materials  55  Sub-total  85	19,596 22,436	3,406	17.9
Internships WIPO Fellowships Sub-total  Travel, Training and Grants Staff Missions At 247 Third-party Travel 65 Training & Related Travel Grants Sub-total  Contractual Services Conferences Publishing 23 Individual Contractual Services 3,410 Sub-total  At 289  Finance Costs Sub-total  Operating Expenses Premises & Maintenance Communication Representation & Other Operating Expenses T4 UN Joint Services Furniture & Equipment Supplies & Materials Sub-total  Equipment and Supplies Furniture & Equipment Sub-total  85 Sub-total 85 Sub-total 86 Sub-total 86			
WIPO Fellowships       -         Sub-total       49         Travel, Training and Grants       247         Staff Missions       247         Third-party Travel       65         Training & Related Travel Grants       -         Sub-total       312         Contractual Services       25         Publishing       23         Individual Contractual Services       831         Other Contractual Services       3,410         Sub-total       4,289         Finance Costs       -         Sub-total       -         Operating Expenses       -         Premises & Maintenance       -         Communication       -         Representation & Other Operating Expenses       74         UN Joint Services       791         Sub-total       865         Equipment and Supplies       55         Furniture & Equipment       30         Supplies & Materials       55         Sub-total       85			
Sub-total       49         Travel, Training and Grants       247         Staff Missions       247         Third-party Travel       65         Training & Related Travel Grants       -         Sub-total       312         Contractual Services       25         Publishing       23         Individual Contractual Services       831         Other Contractual Services       3,410         Sub-total       4,289         Finance Costs       -         Sub-total       -         Operating Expenses       -         Premises & Maintenance       -         Communication       -         Representation & Other Operating Expenses       74         UN Joint Services       791         Sub-total       865         Equipment and Supplies       Furniture & Equipment       30         Supplies & Materials       55         Sub-total       85	685 49	-	0.0
Travel, Training and Grants  Staff Missions 247 Third-party Travel 65 Training & Related Travel Grants - Sub-total 312  Contractual Services  Conferences 25 Publishing 23 Individual Contractual Services 831 Other Contractual Services 3,410 Sub-total 4,289  Finance Costs - Sub-total - Operating Expenses Premises & Maintenance Communication Representation & Other Operating Expenses 74 UN Joint Services 791 Sub-total 865  Equipment and Supplies Furniture & Equipment Supplies & Materials 55 Sub-total 85		-	n
Staff Missions         247           Third-party Travel         65           Training & Related Travel Grants         -           Sub-total         312           Contractual Services         25           Publishing         23           Individual Contractual Services         831           Other Contractual Services         3,410           Sub-total         4,289           Finance Costs         -           Sub-total         -           Operating Expenses         -           Premises & Maintenance         -           Communication         -           Representation & Other Operating Expenses         74           UN Joint Services         791           Sub-total         865           Equipment and Supplies         Furniture & Equipment           Supplies & Materials         55           Sub-total         85	685 49	-	0.0
Third-party Travel         65           Training & Related Travel Grants         -           Sub-total         312           Contractual Services         25           Publishing         23           Individual Contractual Services         831           Other Contractual Services         3,410           Sub-total         4,289           Finance Costs         -           Sub-total         -           Operating Expenses         -           Premises & Maintenance         -           Communication         -           Representation & Other Operating Expenses         74           UN Joint Services         791           Sub-total         865           Equipment and Supplies         Furniture & Equipment           Supplies & Materials         55           Sub-total         85			
Training & Related Travel Grants         -           Sub-total         312           Contractual Services         25           Publishing         23           Individual Contractual Services         831           Other Contractual Services         3,410           Sub-total         4,289           Finance Costs         -           Sub-total         -           Operating Expenses         -           Premises & Maintenance         -           Communication         -           Representation & Other Operating Expenses         74           UN Joint Services         791           Sub-total         865           Equipment and Supplies         Furniture & Equipment           Supplies & Materials         55           Sub-total         85	231 267	20	8.1
Sub-total         312           Contractual Services         25           Publishing         23           Individual Contractual Services         831           Other Contractual Services         3,410           Sub-total         4,289           Finance Costs         -           Sub-total         -           Operating Expenses         -           Premises & Maintenance         -           Communication         -           Representation & Other Operating Expenses         74           UN Joint Services         791           Sub-total         865           Equipment and Supplies         Furniture & Equipment           Supplies & Materials         55           Sub-total         85	63 95	30	46.2
Contractual Services           Conferences         25           Publishing         23           Individual Contractual Services         831           Other Contractual Services         3,410           Sub-total         4,289           Finance Costs         -           Sub-total         -           Operating Expenses         -           Premises & Maintenance         -           Communication         -           Representation & Other Operating Expenses         74           UN Joint Services         791           Sub-total         865           Equipment and Supplies         Furniture & Equipment           Supplies & Materials         55           Sub-total         85	-	-	n
Conferences         25           Publishing         23           Individual Contractual Services         831           Other Contractual Services         3,410           Sub-total         4,289           Finance Costs         -           Sub-total         -           Operating Expenses         -           Premises & Maintenance         -           Communication         -           Representation & Other Operating Expenses         74           UN Joint Services         791           Sub-total         865           Equipment and Supplies         -           Furniture & Equipment         30           Supplies & Materials         55           Sub-total         85	293 362	50	16.0
Publishing       23         Individual Contractual Services       831         Other Contractual Services       3,410         Sub-total       4,289         Finance Costs       -         Sub-total       -         Operating Expenses       -         Premises & Maintenance       -         Communication       -         Representation & Other Operating Expenses       74         UN Joint Services       791         Sub-total       865         Equipment and Supplies         Furniture & Equipment       30         Supplies & Materials       55         Sub-total       85			
Individual Contractual Services         831           Other Contractual Services         3,410           Sub-total         4,289           Finance Costs         -           Sub-total         -           Operating Expenses         -           Premises & Maintenance         -           Communication         -           Representation & Other Operating Expenses         74           UN Joint Services         791           Sub-total         865           Equipment and Supplies         Furniture & Equipment           Supplies & Materials         55           Sub-total         85	23 25	-	0.0
Other Contractual Services         3,410           Sub-total         4,289           Finance Costs         -           Sub-total         -           Operating Expenses         -           Premises & Maintenance         -           Communication         -           Representation & Other Operating Expenses         74           UN Joint Services         791           Sub-total         865           Equipment and Supplies           Furniture & Equipment         30           Supplies & Materials         55           Sub-total         85	36 23	-	0.0
Sub-total         4,289           Finance Costs         -           Sub-total         -           Operating Expenses         -           Premises & Maintenance         -           Communication         -           Representation & Other Operating Expenses         74           UN Joint Services         791           Sub-total         865           Equipment and Supplies           Furniture & Equipment         30           Supplies & Materials         55           Sub-total         85	777 831	-	0.0
Finance Costs         -           Sub-total         -           Operating Expenses         -           Premises & Maintenance         -           Communication         -           Representation & Other Operating Expenses         74           UN Joint Services         791           Sub-total         865           Equipment and Supplies           Furniture & Equipment         30           Supplies & Materials         55           Sub-total         85	3,310 3,250	(160)	-4.7
Sub-total         -           Operating Expenses         -           Premises & Maintenance         -           Communication         -           Representation & Other Operating Expenses         74           UN Joint Services         791           Sub-total         865           Equipment and Supplies         -           Furniture & Equipment         30           Supplies & Materials         55           Sub-total         85	4,146 4,129	(160)	-3.7
Operating Expenses  Premises & Maintenance  Communication  Representation & Other Operating Expenses  74  UN Joint Services  791  Sub-total 865  Equipment and Supplies  Furniture & Equipment  Supplies & Materials  55  Sub-total 85			
Premises & Maintenance - Communication - Representation & Other Operating Expenses 74 UN Joint Services 791 Sub-total 865  Equipment and Supplies Furniture & Equipment 30 Supplies & Materials 55 Sub-total 85		-	n
Premises & Maintenance - Communication - Representation & Other Operating Expenses 74 UN Joint Services 791 Sub-total 865  Equipment and Supplies Furniture & Equipment 30 Supplies & Materials 55 Sub-total 85			
Representation & Other Operating Expenses 74 UN Joint Services 791 Sub-total 865  Equipment and Supplies Furniture & Equipment 30 Supplies & Materials 55 Sub-total 85		-	n
UN Joint Services       791         Sub-total       865         Equipment and Supplies       30         Furniture & Equipment       30         Supplies & Materials       55         Sub-total       85	-	-	n
Sub-total         865           Equipment and Supplies         30           Furniture & Equipment         30           Supplies & Materials         55           Sub-total         85	126 150	76	101.6
Equipment and SuppliesFurniture & Equipment30Supplies & Materials55Sub-total85	796 791	-	0.0
Furniture & Equipment 30 Supplies & Materials 55 Sub-lotal 85	922 941	76	8.7
Supplies & Materials 55 Sub-total 85			
Sub-total 85	30 30	-	0.0
Sub-total 85	48 103	48	87.3
Total B 5,600	78 133	48	56.5
	6,123 5,614	14	0.2
TOTAL 24,630 2	25,719 28,050	3,420	13.9
POSTS 44	48 48	4	

## PROGRAM 24 General Support Services

## Implementation Strategies

#### **Procurement and Travel**

- Implement a strategic and proactive approach to WIPO's sourcing of activities to ensure efficient, customer-oriented
  and compliant processes for procuring goods, services, individual contractors, travel and meeting-associated
  requirements, using additional IT tools or enhanced ERP functionalities, as appropriate;
- Consolidate the monitoring of the use of Long Term Agreements and enhance cooperation with other international
  organizations to reduce the time to procure and maximize savings through economies of scale and negotiations;
- Adapt the regulatory framework to enable the Organization to better address the need for innovation technologies;
- Enhance maturity of vendor performance management, working closely with contract managers in the Programs, with a view to obtain the best value for money during the contract duration;
- Further reduce the costs of travel and meetings through integration of IT tools, compliance monitoring and airline fare negotiations;
- Develop outreach capabilities for the identification of individual contractors worldwide through the extended use of social networks, while ensuring monitoring and compliance controls.

#### **Premises and Environment and Social Responsibility**

- Carry out regular quality maintenance of the premises and technical installations on the WIPO Campus, with a view
  to preserve optimal working conditions and reduce the need for delayed, emergency and costly repairs and
  interventions;
- Ensure organizational resilience and continuity of critical facilities and installations, in case of unexpected and unforeseen interruption, incident or accident, and examine feasibility for further upgrading the extent and types of redundancies, in line with potential future needs or expectations;
- Update and monitor capital investments under a long-term capital master plan for renovations, transformations and major upgrading or replacement of facilities and installations;
- Integrate environmental considerations in all building and technical maintenance and renovation projects to reduce WIPO's environmental footprint in accordance with the Host Country regulatory framework and the UN-wide context. Foster and implement initiatives and measures aimed at, inter alia, reducing carbon emissions caused by WIPO's activities within the framework of the climate neutrality goal established in 2014/15 for the Organization for the period 2014-2020; prepare for implementation of the new UN-wide context as of 2021 expected to be announced in 2020;
- Integrate social responsibility considerations, inter alia, in all building maintenance and renovation projects, in order to continue to improve physical accessibility to and on the WIPO Campus;
- Manage workspace and other types of spaces with a view to ensuring that the WIPO Campus remains fit for purpose with WIPO's evolving business needs.

## Risks and Mitigation Actions

Risk(s)	Mitigation Action(s)
Targeted efficiencies in the area of travel are not achieved due to under- optimized travel processes and/or external political factors.	Close monitoring of travel trends and conditions, alongside implementation of new technology tools, to enhance administrative efficiency.
Procurement and contract management processes underperform with relation to transparency, provision of value, or compliance.	Enhance the ability of contract managers to effectively manage supplier performance through the expansion of a contract manager training program.
Loss of safe access to, or inability to occupy, one or more buildings for a period of at least 7 days due to major building infrastructure breakdown.	Periodic verification of all key technical installations according to the established schedule and standard operating procedures, in line with organizational resilience plans; continued assessment of the need to undertake major preventive maintenance or renovation of key technical installations; regular review of adequacy of established standard operating procedures in place for periodical technical verifications of key installations, vis-à-vis the Organization's evolving resilience plans.

# **Expected Results and Performance Indicators**

Expected Result	Performance Indicators	Baselines	Targets
VIII.5 WIPO effectively interacts and	% of spend through UN cooperation	4.8% (2018)	10% per year <sup>51</sup>
partners with UN and other IGO processes and negotiations	% of locally sourced goods and services compared to total amount procured for development activity	84% (2018)	70% per year
IX.1 Effective, efficient, quality and customer-oriented support services	Cost savings for goods and services procured by WIPO	4,626,829 CHF (2018)	6,000,000 CHF (biennium)
both to internal clients and to external stakeholders	% of expenditure with corporate entities through use of Long Term Agreements (LTAs)	58.3% (preliminary 2018)	10% biennial increase
	% of user satisfaction with the tendering process	70% (preliminary 2018)	75%
	Processing time of TaM52 requests	95% less than 4 hours (end 2018)	95% less than 4 hours
	Processing time Visa	95% less than 24 hours (end 2018)	95% less than 24 hours
	Average air ticket fare	1,269 CHF (end 2018)	3% biennial decrease
	Average service fee	71 CHF (end 2018)	3% biennial decrease
	% compliance with the advance purchase rule	83% (end 2018)	85%
	WIPO premises and installations remain fit for purpose	Maximum of 1 working day per year with a breakdown of a technical installation (electricity, water, heating, cooling, ventilation) affecting WIPO core activities (2018)	Maintain maximum of 1 working day per year with a breakdown of a technical installation (electricity, water, heating, cooling, ventilation) affecting WIPO core activities
	WIPO premises are effectively used and occupied	80 rented workplaces 2 offsite storage/archiving areas (2018)	Maintain 80 rented workplaces

 $<sup>^{51}</sup>$  Includes UNICC-related expenditure as from 2020.  $^{52}$  Travel and Meeting requests

Expected Result	Performance Indicators	Baselines	Targets
IX.4 An environmentally and socially responsible Organization in which	Improved physical access to the WIPO Campus	Implementation of the recommendations in accordance with the defined Roadmap to be finalized in 2019	Implementation of the recommendations in accordance with the defined Roadmap
WIPO staff, delegates, visitors and information and physical assets are safe and secure	Reduced impact of WIPO activities on the environment	Energy consumption for all HQ buildings and rented buildings in Geneva:  - electricity (7,511,018 KwH) water (32,824 m3)  - natural gas for heating (2,828 KWh/HDD <sup>53</sup> )  - Geneva Lake Water system for cooling (8,319 KWh/CDD <sup>54</sup> ) (end 2018)	Maintain energy consumption at end 2017 levels: (+/- 2% for electricity and water) (+/- 5% for heating and cooling energy sources)
		Carbon emissions: 7,445 tons CO <sub>2</sub> , of which 100% was offset <sup>55</sup> (end 2018)	Maintain carbon emissions at 2017 <sup>56</sup> levels (+/- 2%)

## Resources for Program 24

The overall resources for the Program in 2020/21 show an increase of 3 per cent compared to the 2018/19 Approved Budget.

The increase in non-personnel resources is primarily due to: (i) an anticipated increase in the rental costs for the CAM building as reflected under ER IX.1; (ii) enhancement of procurement processes, in particular, the automation of the RFP process, reflected under ER IX.1; and (iii) strengthened representation at UN high-level meetings, reflected under ER VIII.5.

The decrease in personnel resources is the result of the reassignment of one post from the Program to support priorities in other areas of the Organization, reflected under both ER IX.1 and ER IX.4.

#### Program 24: Resources by Result

	Expected Result No. and Description	2018/19 Approved Budget	2018/19 Budget after Transfers	2020/21 Proposed Budget
VIII.5	WIPO effectively interacts and partners with UN and other IGO processes and negotiations	1,820	1,788	2,023
IX.1	Effective, efficient, quality and customer-oriented support services both to internal clients and to external stakeholders	35,899	36,268	36,903
IX.4	An environmentally and socially responsible Organization in which WIPO staff, delegates, visitors and information and physical assets are safe and secure	914	791	866
	Total	38,634	38,847	39,791

<sup>&</sup>lt;sup>53</sup> Heating Degree-Days Unified (HDD) is the technical performance indicator recognized by and utilized in the industry context.

Cooling Degree-Days Unified (CDD) is the technical performance indicator recognized by and utilized in the industry context.
 The emissions declared and the offsetting done relate to emissions caused by WIPO facilities (approximately 25 per cent of total

emissions) and financed travel (staff and third party) (approximately 75 per cent of total emissions).

56 WIPO receives the final validated count of annual emissions from the United Nations Environment Programme (UNEP) in October of the following year.

## **Program 24: Resources by Cost Category**

		2018/19 Approved	2018/19 Budget after	2020/21 Proposed		e from 2018/19 proved Budget
		Budget	Transfers	Budget	Amount	%
٩.	Personnel Resources					
	Posts	16,879	16,734	16,813	(67)	-0.4%
	Temporary Staff	228	402	195	(33)	-14.5%
	Other Staff Costs	-	-	-	-	n/a
	Total A	17,108	17,136	17,008	(100)	-0.6%
	Non-personnel Resources					
	Internships and WIPO Fellowships					
	Internships	24	-	24	-	0.0%
	WIPO Fellowships	-	-	-	-	n/a
	Sub-total	24	-	24	-	0.0%
	Travel, Training and Grants					
	Staff Missions	188	165	186	(2)	-1.1%
	Third-party Travel	-	-	-	-	n/a
	Training & Related Travel Grants	-	10	2	2	n/a
	Sub-total	188	175	188	-	0.0%
	Contractual Services					
	Conferences	-	2	-	-	n/a
	Publishing	-	-	-	-	n/a
	Individual Contractual Services	110	65	190	80	72.7%
	Other Contractual Services	1,838	2,211	2,600	762	41.4%
	Sub-total	1,948	2,277	2,790	842	43.2%
	Finance Costs	-	-	-		
	Sub-total	-	-	-	-	n/a
	Operating Expenses					
	Premises & Maintenance	18,078	18,551	18,648	570	3.2%
	Communication	-	-	-	-	n/a
	Representation & Other Operating Expenses	14	20	14	-	0.0%
	UN Joint Services	60	58	69	9	14.3%
	Sub-total	18,152	18,628	18,731	579	3.2%
	Equipment and Supplies					
	Furniture & Equipment	704	208	704	-	0.0%
	Supplies & Materials	511	422	347	(164)	-32.1%
	Sub-total	1,214	630	1,051	(164)	-13.5%
	Total B	21,526	21,711	22,783	1,257	5.8%
	TOTAL	38,634	38,847	39,791	1,157	3.0%
	POSTS	50	50	49	(1)	

## PROGRAM 25 Information and Communication Technology

## Implementation Strategies

- Provide reliable, secure and cost-effective ICTD infrastructure services to WIPO's key business sectors and users at WIPO Headquarters in Geneva and in External Offices in compliance with WIPO's security and risk management framework; review and re-align ICTD processes, structure and service delivery models to enhance responsiveness to business needs;
- Ensure cost-effectiveness of ICTD operations and services through optimization of existing infrastructure and services, including through migration to the cloud; strategic sourcing of new ICT services, including the incorporation of cloud services; and strengthened vendor and service provider management;
- Support business systems and projects through: (i) Identity and Access Management (IAM) capabilities to strengthen the security of access to WIPO information systems and assets in a uniform manner across the Organization; and (ii) Enterprise Content Management (ECM) capabilities, to improve Organization-wide knowledgesharing and information;
- Continue the delivery of Enterprise Architecture services to key ongoing initiatives related to WIPO's IP systems
  including the Global IP Platform, the Hague Platform, the common payment platform and the Madrid Platform
  initiatives;
- Continue to ensure state-of-the-art end-user computing facilities through hardware refresh and software upgrades; enhance end-user mobility; maintain reliable and modern conference technologies and audio visual services;
- Continue to enhance ICT service continuity and resilience.

## Risks and Mitigation Actions

Risk(s)	Mitigation Action(s)
Critical information systems experience unacceptable levels of interruption, resulting in a negative impact on the key activities of the Organization, including, inter alia, loss of vital records, filing data and reputational damage for the Organization.	Maintain, develop and annually test the ICT service continuity measures put in place as part of WIPO's organizational resilience strategy and ensure continued alignment between ICT capabilities and business continuity plans.
With the migration of WIPO's IT business applications to the cloud, there is a potential overlap of service provision and related costs between the UN International Computing Centre (UNICC) and WIPO's cloud service provider.	Maintain close collaboration between WIPO and UNICC to ensure that, as applications are migrated to the cloud, the corresponding service is decommissioned in a timely manner by UNICC.

## **Expected Results and Performance Indicators**

Performance Indicators	Baselines	Targets
ICT systems are designed, developed and implemented against WIPO agreed standards for data, applications and technology	5 (end 2018)	10 (cumulative)
Increase in the number of common ICT components used in the implementation of IP Platforms	4 (end 2018)	10 (cumulative)
ICT platforms are cost-effectively TBD end 2019 hosted and managed in line with	TBD end 2019	TBD
business demands	1.33 service incidents with medium or high impact per month (2018)	No increase in service incidents of medium or high impact in spite of planned major ICT transformation projects
Customer satisfaction	76% of Business Sectors satisfied with ICTD services (2017)	Maintain level of user satisfaction
	95.5% satisfied with Service Desk services (2018)	Maintain level of user satisfaction
	ICT systems are designed, developed and implemented against WIPO agreed standards for data, applications and technology Increase in the number of common ICT components used in the implementation of IP Platforms ICT platforms are cost-effectively hosted and managed in line with business demands	ICT systems are designed, developed and implemented against WIPO agreed standards for data, applications and technology Increase in the number of common ICT components used in the implementation of IP Platforms ICT platforms are cost-effectively hosted and managed in line with business demands  TBD end 2019  1.33 service incidents with medium or high impact per month (2018)  Customer satisfaction  76% of Business Sectors satisfied with ICTD services (2017)  95.5% satisfied with Service Desk

Expected Result	Performance Indicators	Baselines	Targets
	ICT projects are managed in accordance with the WIPO project management and service transition guidelines	<ul> <li>100% (3 out of 3) of ICTD projects applied PRINCE2 methodology (2018)</li> <li>100% (3 out of 3) of ICTD projects follow agreed Service Transition guidelines (2017)</li> </ul>	<ul> <li>100% of ICTD projects apply PRINCE2 methodology</li> <li>100% of ICTD projects follow agreed Service Transition guidelines No exceptions</li> </ul>

## Resources for Program 25

The overall resources for the Program in 2020/21 show a decrease of 4 per cent compared to the 2018/19 Approved Budget.

The number of posts remain stable in 2020/21. The slight increase in personnel resources reflects the difference in costing due to a higher occupancy of posts and statutory personnel cost increases for staff in the General Service category.

The decrease in non-personnel resources primarily reflects a downward adjustment for the hosting of major business systems, following the implementation of the cloud first strategy and progress in the migration of existing WIPO applications to the cloud.

#### Program 25: Resources by Result

	Expected Result No. and Description	2018/19 Approved Budget	2018/19 Budget after Transfers	2020/21 Proposed Budget
IX.1	Effective, efficient, quality and customer-oriented support services both to internal clients and to external stakeholders	52,088	52,251	50,030
	Total	52,088	52,251	50,030

## **Program 25: Resources by Cost Category**

	2018/19 Approved	2018/19 Budget after	2020/21 Proposed		from 2018/19 roved Budget	
	Budget	Transfers	Budget	Amount	9	
. Personnel Resources						
Posts	13,631	13,690	13,856	225	1.79	
Temporary Staff	-	74	-	-	n/	
Other Staff Costs	-	-	-	-	n/	
Total A	13,631	13,764	13,856	225	1.79	
. Non-personnel Resources						
Internships and WIPO Fellowships						
Internships	-	-	-	-	n/	
WIPO Fellowships	-	-	-	-	n/	
Sub-total	-	-	-	-	n/	
Travel, Training and Grants						
Staff Missions	74	74	74	(0)	-0.79	
Third-party Travel	-	-	-	-	n/	
Training & Related Travel Grants	-	-	-	-	n/	
Sub-total	74	74	74	(0)	-0.7	
Contractual Services				,		
Conferences	50	50	-	(50)	-100.0	
Publishing	-	-	-	-	n,	
Individual Contractual Services	-	35	_	-	n,	
Other Contractual Services	31,477	31,435	28,558	(2,919)	-9.3	
Sub-total	31,527	31,520	28,558	(2,969)	-9.4	
Finance Costs	-	-	-	, , ,		
Sub-total	-	-	-	-	n	
Operating Expenses						
Premises & Maintenance	4,273	4,273	4,914	640	15.0	
Communication	1,570	1,570	1,839	269	17.19	
Representation & Other Operating Expenses	-	-	-	-	n	
UN Joint Services	-	-	-	-	n,	
Sub-total	5,844	5,844	6,753	909	15.69	
Equipment and Supplies						
Furniture & Equipment	450	487	-	(450)	-100.0	
Supplies & Materials	563	563	790	227	40.4	
Sub-total	1,013	1,050	790	(223)	-22.0	
Total B	38,457	38,488	36,174	(2,283)	-5.9	
TOTAL	52,088	52,251	50,030	(2,058)	-4.0	
POSTS	35	35	35			

## PROGRAM 26 Internal Oversight

## Implementation Strategies

- Strengthen accountability, value for money, stewardship, internal control and corporate governance in WIPO to
  assist Management in the effective discharge of their responsibilities and achievement of WIPO's mission, goals and
  objectives;
- Enhance and protect organizational value by providing, in an independent manner, risk-based and objective
  assurance, advice and insight as to whether WIPO's operations are in conformity with its governing regulations
  through assessing the adequacy and effectiveness of internal controls, risk management and governance
  processes;
- Foster institutional learning and accountability through transparent and participatory oversight processes;
- Continue to support management in the development and implementation of an efficient and effective Integrity
  Framework within which duties, roles, responsibilities and rights of all WIPO staff are clearly defined, through internal
  audits, evaluations and investigations conducted in a timely manner and in accordance with established rules,
  guidelines and good practices;
- Improve internal oversight service delivery by building on the results and recommendations of the external quality
  assessments of the audit, evaluation and investigation functions, strengthening their synergies through common
  planning, training and follow-up activities; continue developing and updating appropriate oversight tools, such as
  manuals, policies and guidelines;
- Continue to provide professional support and advice through continuous auditing, consulting and advisory services
  to all relevant Program Managers;
- Contribute to effective oversight coverage in close cooperation with the organizational units, which have a role as a second line of defense function;
- Identify unreported instances of fraud or abuse and propose controls to mitigate the consequences of such actions
  through audit activities and/or proactive investigations and continue to administer a "hot line" for reporting
  wrongdoing and possible misconduct in WIPO;
- Ensure that internal oversight at WIPO contributes to, and benefits from, the latest developments in the area of
  oversight by continuing to cooperate and coordinate with the External Auditor, other oversight assurance providers,
  the UN internal oversight community and international and professional associations;
- Monitor and report on progress in implementation of oversight recommendations to the Director General, the Independent Advisory Oversight Committee (IAOC) and the WIPO Assemblies.

## **Risks and Mitigation Actions**

Risk(s)	Mitigation Action(s)
Internal oversight activity is perceived to be or is not wholly objective and independent; impartiality and credibility of the work and trust in the oversight function is diminished.	Adherence to the Internal Oversight Charter and professional code of ethics and conduct, as well as strict adherence to Institute of Internal Auditors (IIA) standards, including guidance on consulting and advisory services; regularly scheduled reports to the IAOC and General Assembly on independence; periodic external quality assessments of oversight functions.

## **Expected Results and Performance Indicators**

Expected Results	Performance Indicators	Baselines	Targets
IX.5 Improved accountability,	No interference and perceived independence by key stakeholders	No interference	No interference
organizational learning, value for money, stewardship, internal control	% of Oversight work completed and reported in a timely manner	60% of audit reports issued in less than 4 months	80% of planned audits completed and reported within 4 months
and corporate governance through assistance from effective and independent oversight		83% of evaluation reports issued in less than 6 months	80% of planned evaluations completed and reported within 6 months
		80% of investigation reports issued by Investigation Policy deadline of 6 months	80% of full-fledged investigations closed within 6 months
	% of internal stakeholders who perceive that IOD recommendations are SMART	84% of managers perceived that IOD recommendations were SMART	85% of managers perceive that IOD recommendations are SMART
	% of internal stakeholders who perceive that Oversight work is relevant	80% of respondents perceived that Oversight work is relevant	80% of surveyed internal stakeholders
	No. of oversight recommendations accepted	100% of IOD recommendations accepted	90% of IOD recommendations accepted

## Resources for Program 26

The overall resources for the Program in the 2020/21 biennium show a decrease of 9.5 per cent as compared to the 2018/19 Approved Budget.

The increase in non-personnel resources reflects two external quality assessments (EQAs) planned for the audit and investigation functions in the biennium 2020/21 and the need for external IT audit expertise.

The number of posts remain stable in 2020/21. The overall decrease in personnel resources is the result of a change in the staff composition in the Program. The decrease in resources for temporary staff is the result of the regularization of two continuing functions to strengthen the audit and administrative capacity within the Program.

#### Program 26: Resources by Result

	Expected Result No. and Description	2018/19 Approved Budget	2018/19 Budget after Transfers	2020/21 Proposed Budget
IX.5	Improved accountability, organizational learning, value for money, stewardship, internal control and corporate governance through assistance from effective and independent oversight	5,550	5,072	5,022
	Total	5,550	5,072	5,022

## **Program 26: Resources by Cost Category**

	2018/19 Approved	2018/19 Budget after	2020/21 Proposed		from 2018/19 oved Budget
	Budget	Transfers	Budget	Amount	%
Personnel Resources					
Posts	4,072	3,655	3,954	(118)	-2.9%
Temporary Staff	777	430	233	(545)	-70.1%
Other Staff Costs	-	-	-	-	n/a
Total A	4,849	4,085	4,186	(663)	-13.7%
Non-personnel Resources					
Internships and WIPO Fellowships					
Internships	25	0	25	-	0.0%
WIPO Fellowships	-	-	-	-	n/a
Sub-total	25	0	25	-	0.0%
Travel, Training and Grants					
Staff Missions	140	133	150	10	7.1%
Third-party Travel	10	8	10	-	0.0%
Training & Related Travel Grants	-	-	-	-	n/a
Sub-total	150	141	160	10	6.7%
Contractual Services					
Conferences	60	27	60	-	0.0%
Publishing	-	-	-	-	n/a
Individual Contractual Services	260	312	345	85	32.7%
Other Contractual Services	150	459	180	30	20.0%
Sub-total	470	797	585	115	24.5%
Finance Costs	-	-	-		
Sub-total	-	-	-	-	n/a
Operating Expenses					
Premises & Maintenance	-	-	-	-	n/a
Communication	-	-	-	-	n/a
Representation & Other Operating Expenses	5	1	5	-	0.0%
UN Joint Services	-	-	-	-	n/a
Sub-total	5	1	5	-	0.0%
Equipment and Supplies					
Furniture & Equipment	24	48	34	10	40.9%
Supplies & Materials	26	-	26	-	0.0%
Sub-total	50	48	60	10	19.89
Total B	700	987	835	135	19.39
TOTAL	5,550	5,072	5,022	(528)	-9.5%
POSTS	10	10	10	_	

## PROGRAM 27 Conference and Language Services

## Implementation Strategies

- Provide high-quality translation and interpretation services in a timely and cost-effective manner, in line with the WIPO Language Policy and treaty obligations; continue to promote and implement the policy of multilingualism within the Secretariat;
- Adopt new translation technologies and best practices with a view to optimizing the use of internal and external
  resources and ensuring consistent quality and legal certainty of translations. This will consist of further developing
  Computer-Assisted-Translation (CAT) tools and the multilingual IP terminology database;
- Improve the planning and forecasting of translation needs and contain translation volumes through the rigorous
  application of rationalization and control measures; improve the efficiency of translation workflows and strengthen
  quality control measures for both in-house and outsourced translations;
- Enhance forecasting of interpretation needs and the engagement of freelance interpreters by improving the interpretation management database;
- Enhance the efficiency of conference management through an Integrated Conference Services Platform to automate
  internal workflows and replace stand-alone applications, including for conference document management, contactdata management and room bookings;
- Implement a new online registration system for delegates attending WIPO meetings to improve customer experience and process-efficiency;
- Facilitate access to the outputs of WIPO meetings through indexed and searchable video, audio and text content, and user-friendly, external interfaces;
- Maintain cost-efficient mailing services;
- Improve efficiency and quality of printing services, and reduce paper documentation by encouraging 'print-on demand';
- Improve the management of digital records, information and knowledge throughout the Organization through the
  implementation of upgraded policies, procedures and best practices; and through the roll-out of the Enterprise
  Content Management (ECM) platform.

## Risks and Mitigation Actions

Risk(s)	Mitigation Action(s)
Provision of interpretation services is compromised resulting in meeting disruption due to reliance on external interpreters and a scarcity of such skills and services in Geneva.	Appropriate planning and strategies to provide potential interpretation surge capacity in line with meeting needs.
The migration to the new conference management system causes unanticipated issues for meeting participants, affecting service delivery.	The legacy services will run in parallel for some months until the new platform is fully deployed and tested; communications and feedback mechanisms regarding the usage of the new system will be in place and pilot testing will ensure technical robustness.

## **Expected Results and Performance Indicators**

Expected Result	Performance Indicators	Baselines	Targets
IX.1 Effective, efficient, quality and customer-oriented support services	% of internal and external participants satisfied with WIPO Conference Services	98% of participants satisfied with services (end 2018)	95% or higher
both to internal clients and to external stakeholders	% of Committees and Working Group documents published on time (i.e. two months before the relevant meeting)	<ul> <li>36% by the due date</li> <li>41% within 1 week after the due date</li> <li>65% within 4 weeks after the due date</li> <li>(2018)</li> </ul>	65% by the due date
	Cost per word of translation	0.46 CHF per word (2018 preliminary)	Maintain cost per word
	Cost effective printing	0.132 CHF per page (2017)	Maintain rate
	Compliance with records and archives management principles and good practices	Level 2 (In Development) 57 (2018)	Level 3 (Essential) <sup>58</sup>

## Resources for Program 27

The overall resources for the Program in 2020/21 show a decrease of 8.2 per cent compared to the 2018/19 Approved Budget.

The decrease is primarily driven by the reduction in the number of posts and associated personnel resources resulting from: (i) the transfer of the responsibility for messenger and driver services to Program 21; (ii) streamlining and increased productivity in the delivery of printing services; (iii) adjustment of mailroom personnel in line with lower mailing volumes, and (iv) the transfer of translation technology support services to the PCT.

The slight decrease in non-personnel resources is due to the transfer of the responsibility for messenger and driver services to Program 21, partially offset by increased print production costs and the replacement of some posts in printing services by agency contracts.

#### Program 27: Resources by Result

Ex	pected Result No. and Description	2018/19 Approved Budget	2018/19 Budget after Transfers	2020/21 Proposed Budget
IX.1	Effective, efficient, quality and customer-oriented support services both to internal clients and to external stakeholders	39,136	36,212	35,925
	Total	39,136	36,212	35,925

<sup>&</sup>lt;sup>57</sup> Levels 1 – 5 indicate the maturity level of the records management program, assessed against criteria for integrity, availability and retention of records as defined by ARMA International ("Generally Accepted Recordkeeping Principles")
<sup>58</sup> Ibid.

## **Program 27: Resources by Cost Category**

		2018/19 Approved	2018/19 Budget after	2020/21 Proposed		from 2018/19 oved Budget
		Budget	Transfers	Budget	Amount	9
١.	Personnel Resources					
	Posts	27,737	23,648	24,797	(2,940)	-10.69
	Temporary Staff	1,650	2,161	1,472	(177)	-10.89
	Other Staff Costs	-	-	-	-	n/a
	Total A	29,386	25,809	26,269	(3,117)	-10.6%
3.	Non-personnel Resources					
	Internships and WIPO Fellowships					
	Internships	-	-	-	-	n/
	WIPO Fellowships	-	-	-	-	n/
	Sub-total Sub-total	-	-	-	-	n/
	Travel, Training and Grants					
	Staff Missions	43	39	80	37	86.0
	Third-party Travel	-	-	-	-	n,
	Training & Related Travel Grants	10	7	15	5	50.0
	Sub-total	53	45	95	42	79.2
	Contractual Services					
	Conferences	551	590	551	-	0.0
	Publishing	-	-	-	-	n
	Individual Contractual Services	6,399	6,544	6,289	(110)	-1.7
	Other Contractual Services	384	815	644	260	67.7
	Sub-total Sub-total	7,335	7,949	7,485	150	2.0
	Finance Costs	-	-	-		
	Sub-total	-	-	-	-	n
	Operating Expenses					
	Premises & Maintenance	956	1,292	904	(52)	-5.4
	Communication	733	761	733	-	0.0
	Representation & Other Operating Expenses	-	2	-	-	n
	UN Joint Services	-	-	-	-	n
	Sub-total	1,689	2,055	1,637	(52)	-3.1
	Equipment and Supplies					
	Furniture & Equipment	309	58	135	(174)	-56.2
	Supplies & Materials	365	295	305	(60)	-16.5
	Sub-total	673	353	440	(234)	-34.7
	Total B	9,750	10,403	9,656	(94)	-1.0
	TOTAL	39,136	36,212	35,925	(3,211)	-8.2
	POSTS	82	72	70	(12)	

#### Information Assurance, Safety, and Security PROGRAM 28

## Implementation Strategies

- Continue to progress the implementation of information assurance (IA) strategies focusing on strengthening current IA capabilities. Develop a next generation 3-5 year IA strategy considering new business requirements and the evolving threat environment;
- Operate a security-focused culture through the continued enactment of strengthened Security and Information Assurance (SIA) governance, security/safety awareness and training of staff, and actionable SIA metrics to inform decisions on information risk management;
- Limit exposure and protect areas of highest risks to WIPO's business by enhancing organizational capabilities to proactively identify threats and vulnerabilities to WIPO's information assets allowing for prioritized remediation efforts;
- Provide greater assurance of internal control effectiveness in protecting WIPO's information assets and ensure continuous compliance to IA policies and mandates by maintaining certification to industry standards like ISO 27001;
- Protect WIPO's sensitive information assets by continuing to enforce the information classification and handling policy. Implement risk-based protection mechanisms enhancing resilience of PCT and other sensitive business systems;
- Provide a WIPO Digital Time-Stamp Service for users of the Global IP Systems and other innovation actors to establish digital records of the possession and integrity of IP-related data;
- Improve WIPO's cyber-security operations by continually expanding knowledge of actionable internal and external threat intelligence and 24/7 security monitoring. Enhance WIPO's response capability to ensure rapid containment and minimal business disruption following information security incidents. Expand coverage to include WIPO's cloud presence and new business environments;
- Continue the implementation of plans for safety and security aiming at optimizing existing investments in physical security and safety systems and building new capabilities focusing on prevention, preparedness and resilience. Enhance protection of staff, visitors and delegates from likely threat scenarios by enhancing security capabilities such as continuous threat monitoring, risk analysis and risk-based protection mechanisms. Align these plans with the mandatory requirements of the UN Security Management System (UNSMS) and commercial security standards;
- Support organizational resilience and ensure alignment and integration of safety and security risks and scenarios into WIPO's Crisis Management and Enterprise Risk Management capabilities. Reduce operational risks by mainstreaming safety, security and risk management into business processes of the Organization.

## Risks and Mitigation Actions

#### Risk(s)

Like other organizations, WIPO is exposed to the risk of cyber-attacks and the risk of malicious or accidental breach of data leading to unauthorized disclosure or misuse of WIPO's confidential information, or disruption of business operations. Such an event can potentially impact WIPO's reputation as a trusted advisor and service provider to its membership and clients.

WIPO is accountable to protect the information assets and entrusted to it, as well The service provider security policies and processes provide the basis for as its own. With the move to the cloud, there is an increased reliance on external service providers and with that, a resultant increase in the risk of an unauthorized access, modification, or loss of data.

#### Mitigation Action(s)

Phased implementation of fit-for-purpose information assurance strategies will allow WIPO to continue to strengthen its information security posture and its organizational resilience in the areas of IA governance, people, process and

external service provider information risk management throughout the lifecycle of the engagement. External service providers are required to maintain and continuously demonstrate appropriate levels of security for WIPO data intrusted to them. Embedding security testing into the certification and accreditation process further mitigates the risk associated with outsourcing services to third parties, including those providing cloud-base services.

Risk(s)	Mitigation Action(s)
Risk of a terrorist attack against WIPO.	Development of regular, timely and accurate operational security and risk information reports in regard to relevant country locations or threat types.
	Provide security threat information briefings and updates on developing global, regional, national or local threats, which could affect or impact WIPO personnel, delegates, visitors, operations, facilities, travel and assets.

## **Expected Results and Performance Indicators**

Expected Result	Performance Indicators	Baselines	Targets
IX.1 Effective, efficient, quality and customer-oriented support services	% of staff aware of their information security responsibilities, security policies and best practices	38% of WIPO staff report simulated phishing attacks (2018)	50% of WIPO staff report simulated phishing attacks
both to internal clients and to external stakeholders		95% of WIPO users with a WIPO email address have completed the computer- based training (CBT) within 30 days of engagement (2018)	95% of WIPO users with a WIPO email address to have completed the computer-based training within 30 days of engagement
IX.4  An environmentally and socially responsible Organization in which WIPO staff, delegates, visitors and information and physical assets are safe and secure	WIPO Offices meet standards derived from security risk assessments	50% of WIPO Offices were assessed to be compliant with applicable measures outlined in the United Nations country security risk management assessments (2018)	Greater than 90% of WIPO Offices (end 2021)
	Compliance with the UN Security Management Framework of Accountability	WIPO is 70% compliant with the UN Security Management Framework of Accountability (2018)	Greater than 90% compliance with the UN Security Management Framework of Accountability by end 2021
	% of information risks, including third party risks, reported and managed consistently within WIPO's risk tolerances	All relevant contracts (100%) with external service providers were assessed for third party risks in 2018.	All new relevant contracts with external service providers are assessed for third party risks
	Information Security vulnerabilities are remediated within agreed timelines	90% of critical and high risk vulnerabilities on sensitive systems were remediated (2018)	90% of critical and high risk vulnerabilities on sensitive systems are remediated
	Increased compliance with Information Security policies	ISO 27001 compliance and certification covered PCT, the Hague, Madrid and the Arbitration and Mediation Center, the "Hire to Retire" and the "Procure to Pay" processes (cumulative end 2018).	2 additional business process areas become ISO 27001 certified
	Enhanced capability to detect and respond to information security threats ensuring minimal business disruption	Mean time to detect a potential security incident 24/7: 2 hours or less (2018)	Mean time to detect a potential security incident 24/7: 2 hours or less

## Resources for Program 28

The total resources for the Program in 2018/19 represent an increase of 6.6 per cent as compared to the 2018/19 Approved Budget.

The decrease in personnel resources is the result of the redeployment of one temporary resource to support other organizational priorities. The increase in the number of posts results from the conversion of four temporary positions due to the continuous nature of their roles in the implementation of information assurance strategies.

The increase in non-personnel resources as compared to the 2018/19 Approved Budget reflects an increased focus on: (i) the implementation of a WIPO Digital Time-Stamp Service; (ii) the enhancement of capabilities to detect and respond to information security threats; (iii) the optimization of governance risk and compliance processes; and (iv) the strengthening of duty of care safety and security services to WIPO personnel worldwide, including at WIPO headquarters. These increases are reflected under ER IX.4.

The slight increase in resources dedicated to ER IX.1 is due to the redistribution of personnel resources from ER IX.4 and reflects the emphasis in the biennium 2020/21 on enhancing staff awareness on information security responsibilities, policies and best practices.

## Program 28: Resources by Result

(in thousands of Swiss francs)

	Expected Result No. and Description	2018/19 Approved Budget	2018/19 Budget after Transfers	2020/21 Proposed Budget
IX.1	Effective, efficient, quality and customer-oriented support services both to internal clients and to external stakeholders	2,129	2,349	2,281
IX.4	An environmentally and socially responsible Organization in which WIPO staff, delegates, visitors and information and physical assets are safe and secure	20,976	20,372	22,349
	Total	23,104	22,722	24,630

## **Program 28: Resources by Cost Category**

Temporary Staff   1,671   628   289   (1,382)   82.7     Other Staff Costs			2018/19 Approved	2018/19 Budget after	2020/21 Proposed		from 2018/19 oved Budget
Posts   1,069   2,62   1,671   628   289   (1,382)   82.7     Total A   5,754   5,051   5,442   (313)   -5,445     Non-personnel Resources   Internships and WIPO Fellowships   -5,754   -5,051   -5,442   (313)   -5,445     Non-personnel Resources   Internships and WIPO Fellowships   -5,754   -5,051   -5,442   (313)   -5,445     Non-personnel Resources   Internships and WIPO Fellowships   -5,754   -5,051   -5,442   (313)   -5,445     Non-personnel Resources   -5,754   -5,051   -5,442   (313)   -5,445     Non-personnel Resources   -5,754   -5,051   -5,462   -5,665     Internships   -5,754   -5,051   -5,462   -5,665     Non-personnel Resources   -5,754   -5,462   -5,462   -5,462     Non-personnel Resources   -5,754   -5,462   -5,462   -5,462     Travel, Training and Grants   -5,754   -5,462   -5,462     Sub-lotal Grants   -5,754   -5,754   -5,754   -5,754     Non-personnel Resources   -5,754   -5,75			Budget	Transfers	Budget	Amount	%
Temporary Staff   1,671   628   289   (1,382)   82.7   Other Staff Costs	A.	Personnel Resources					
Total A		Posts	4,084	4,423	5,153		26.2%
Non-personnel Resources   Internships and WIPO Fellowships			1,671	628	289	(1,382)	-82.7%
B.   Non-personnel Resources   Internships and WIPO Fellowships		Other Staff Costs	-	-	-	-	n/a
Internships and WIPO Fellowships		Total A	5,754	5,051	5,442	(313)	-5.4%
Internships   9   9   9   9   1   1   1   1   1   1	B.	Non-personnel Resources					
WIPO Fellowships         -		Internships and WIPO Fellowships					
Sub-total   -		Internships	-	9	9	9	n/a
Travel, Training and Grants   Staff Missions   -		,	-	-	-	-	n/a
Staff Missions         -         33         130         130         resident of the part of th		Sub-total	-	9	9	9	n/a
Third-party Travel         -							
Training & Related Travel Grants         -         13         28         28         r           Sub-total         -         46         158         158         r           Confractual Services         -			-	33	130	130	n/a
Sub-total   General Services   Conferences   Conference			-	-	-	-	n/a
Contractual Services   Conferences   -		•	-	13			n/a
Conferences         -         -         -         -         -         -         r         r         -         -         -         -         r         r         r         r         -         -         -         -         r         r         r         r         r         -         -         -         -         r         r         r         - <th< td=""><td></td><td></td><td>-</td><td>46</td><td>158</td><td>158</td><td>n/a</td></th<>			-	46	158	158	n/a
Publishing         -         -         -         -         -         r		Contractual Services					
Individual Contractual Services			-	-	-	-	n/a
Other Contractual Services         12,986         9,173         4,601         (8,385)         -64.6           Sub-total         14,864         10,577         5,001         (9,863)         -66.4           Finance Costs         -			-	-	-	-	n/a
Sub-total         14,864         10,577         5,001         (9,863)         -66.4           Finance Costs         -         -         -         -         -         -           Sub-total         -         -         -         -         -         r         r           Operating Expenses           Premises & Maintenance         1,466         5,809         13,273         11,806         805.2           Communication         -         51         54         54         r           Representation & Other Operating Expenses         -         87         178         178         r           UN Joint Services         -         46         46         46         r         r           Sub-total         1,466         5,994         13,550         12,084         824.1           Equipment and Supplies         -         2         5         5         r           Furniture & Equipment         -         2         5         5         r           Sub-total         1,019         1,043         464         (555)         -54.5           Sub-total         1,019         1,045         469         (550)         -54.0				·		· · /	-78.7%
Finance Costs         -         <				· ·	·		-64.6%
Sub-total         -         -         -         -         -         refr           Operating Expenses           Premises & Maintenance         1,466         5,809         13,273         11,806         805.2           Communication         -         51         54         54         refr           Representation & Other Operating Expenses         -         87         178         178         refr           UN Joint Services         -         46         46         46         46         refr           Sub-total         1,466         5,994         13,550         12,084         824.1           Equipment and Supplies         -         2         5         5         refr           Supplies & Materials         1,019         1,043         464         (555)         -54.5           Sub-total         1,019         1,045         469         (550)         -54.6           Total B         17,350         17,671         19,188         1,838         10.6           TOTAL         23,104         22,722         24,630         1,526         6.6			14,864	10,577	5,001	(9,863)	-66.4%
Operating Expenses           Premises & Maintenance         1,466         5,809         13,273         11,806         805.2           Communication         -         51         54         54         r           Representation & Other Operating Expenses         -         87         178         178         r           UN Joint Services         -         46         46         46         46         r           Sub-total         1,466         5,994         13,550         12,084         824.1           Equipment and Supplies         Furniture & Equipment         -         2         5         5         r           Sub-total         1,019         1,043         464         (555)         -54.5           Sub-total         1,019         1,045         469         (550)         -54.0           Total B         17,350         17,671         19,188         1,838         10.6           TOTAL         23,104         22,722         24,630         1,526         6.6			-	-	-		
Premises & Maintenance         1,466         5,809         13,273         11,806         805.2           Communication         -         51         54         54         r           Representation & Other Operating Expenses         -         87         178         178         r           UN Joint Services         -         46         46         46         46         r           Sub-total         1,466         5,994         13,550         12,084         824.1           Equipment and Supplies         Furniture & Equipment         -         2         5         5         r           Supplies & Materials         1,019         1,043         464         (555)         -54.5           Sub-total         1,019         1,045         469         (550)         -54.0           Total B         17,350         17,671         19,188         1,838         10.6           TOTAL         23,104         22,722         24,630         1,526         6.6		Sub-total Sub-total	-	-	-	-	n/a
Communication         -         51         54         54         r           Representation & Other Operating Expenses         -         87         178         178         r           UN Joint Services         -         46         46         46         46         r           Sub-total         1,466         5,994         13,550         12,084         824.1           Equipment and Supplies         Furniture & Equipment         -         2         5         5         r           Supplies & Materials         1,019         1,043         464         (555)         -54.5           Sub-total         1,019         1,045         469         (550)         -54.0           Total B         17,350         17,671         19,188         1,838         10.6           TOTAL         23,104         22,722         24,630         1,526         6.6							
Representation & Other Operating Expenses         -         87         178         178         r           UN Joint Services         -         46         46         46         46         r           Sub-total         1,466         5,994         13,550         12,084         824.1           Equipment and Supplies         Furniture & Equipment         -         2         5         5         r           Supplies & Materials         1,019         1,043         464         (555)         -54.5           Sub-total         1,019         1,045         469         (550)         -54.0           Total B         17,350         17,671         19,188         1,838         10.6           TOTAL         23,104         22,722         24,630         1,526         6.6		Premises & Maintenance	1,466	5,809	13,273	11,806	805.2%
UN Joint Services         -         46         46         46         r           Sub-total         1,466         5,994         13,550         12,084         824.1           Equipment and Supplies           Furniture & Equipment         -         2         5         5         r           Supplies & Materials         1,019         1,043         464         (555)         -54.5           Sub-total         1,019         1,045         469         (550)         -54.0           Total B         17,350         17,671         19,188         1,838         10.6           TOTAL         23,104         22,722         24,630         1,526         6.6		Communication	-	51		54	n/a
Sub-total         1,466         5,994         13,550         12,084         824.1           Equipment and Supplies           Furniture & Equipment         -         2         5         5         r           Supplies & Materials         1,019         1,043         464         (555)         -54.5           Sub-total         1,019         1,045         469         (550)         -54.0           Total B         17,350         17,671         19,188         1,838         10.6           TOTAL         23,104         22,722         24,630         1,526         6.6		Representation & Other Operating Expenses	-	87	178	178	n/a
Equipment and Supplies           Furniture & Equipment         -         2         5         5         r           Supplies & Materials         1,019         1,043         464         (555)         -54.5           Sub-lotal         1,019         1,045         469         (550)         -54.0           Total B         17,350         17,671         19,188         1,838         10.6           TOTAL         23,104         22,722         24,630         1,526         6.6		UN Joint Services	-				n/a
Furniture & Equipment         -         2         5         5         r           Supplies & Materials         1,019         1,043         464         (555)         -54.5           Sub-total         1,019         1,045         469         (550)         -54.0           Total B         17,350         17,671         19,188         1,838         10.6           TOTAL         23,104         22,722         24,630         1,526         6.6		Sub-total	1,466	5,994	13,550	12,084	824.1%
Supplies & Materials         1,019         1,043         464         (555)         -54.5           Sub-total         1,019         1,045         469         (550)         -54.0           Total B         17,350         17,671         19,188         1,838         10.6           TOTAL         23,104         22,722         24,630         1,526         6.6							
Sub-total         1,019         1,045         469         (550)         -54.0           Total B         17,350         17,671         19,188         1,838         10.6           TOTAL         23,104         22,722         24,630         1,526         6.6		, ,	-				n/a
Total B         17,350         17,671         19,188         1,838         10.6           TOTAL         23,104         22,722         24,630         1,526         6.6		Supplies & Materials		·		, ,	-54.5%
TOTAL 23,104 22,722 24,630 1,526 6.6							-54.0%
		Total B	17,350	17,671	19,188	1,838	10.6%
POSTS 11 13 15 4		TOTAL	23,104	22,722	24,630	1,526	6.6%
		POSTS	11	13	15	4	

# III. ANNEXES

## **ANNEX I** Table 8: 2018/19 Budget after Transfers by Program

		2018/19		Transfers*		Transfers as	Transfers as	2018/19
	Program (2018/19 structure)	Approved Budget	Transfers In	Transfers Out	Total Net Transfers	% of Approved Budget of a Program	% of Total Approved Budget	Budget after Transfers
1	Patent Law	4,965	459	(66)	393	7.9%	0.1%	5,358
2	Trademarks, Industrial Designs and Geographical Indications	4,925	240	(518)	(278)	-5.6%	0.0%	4,647
3	Copyright and Related Rights	16,680	1,596	(1,676)	(81)	-0.5%	0.0%	16,599
4	Traditional Knowledge, Traditional Cultural Expressions and Genetic Resources	7,057	154	(341)	(188)	-2.7%	0.0%	6,869
5	The PCT System	213,107	2,102	(5,839)	(3,737)	-1.8%	-0.5%	209,370
6	Madrid System	58,839	1,895	(3,426)	(1,531)	-2.6%	-0.2%	57,308
7	WIPO Arbitration and Mediation Center	11,322	81	(134)	(53)	-0.5%	0.0%	11,269
8	Development Agenda Coordination	3,455	415	(212)	203	5.9%	0.0%	3,658
9	Africa, Arab, Asia and the Pacific, Latin America and the Caribbean Countries, Least Developed Countries	30,785	425	(2,164)	(1,739)	-5.6%	-0.2%	29,046
10	Transition and Developed Countries	8,679	1,036	(1,186)	(151)	-1.7%	0.0%	8,528
11	The WIPO Academy	13,614	539	(1,272)	(733)	-5.4%	-0.1%	12,881
12	International Classifications and Standards	7,215	151	(166)	(15)	-0.2%	0.0%	7,201
13	Global Databases	8,840	2,344	(615)	1,729	19.6%	0.2%	10,569
14	Services for Access to Information and Knowledge	7,850	280	(106)	174	2.2%	0.0%	8,024
15	Business Solutions for IP Offices	14,574	1,561	(1,640)	(79)	-0.5%	0.0%	14,495
16	Economics and Statistics	6,918	1,111	(735)	376	5.4%	0.1%	7,294
17	Building Respect for IP	4,102	565	(85)	480	11.7%	0.1%	4,582
18	IP and Global Challenges	5,648	41	(637)	(595)	-10.5%	-0.1%	5,052
19	Communications	16,412	16	(338)	(322)	-2.0%	0.0%	16,090
20	External Relations, Partnerships and External Offices	13,255	2,032	(1,008)	1,024	7.7%	0.1%	14,278
21	Executive Management	20,047	5,267	(1,796)	3,471	17.3%	0.5%	23,518
22	Program and Resource Management	38,203	1,145	(864)	282	0.7%	0.0%	38,485
23	Human Resources Management and Development	24,630	2,150	(1,060)	1,089	4.4%	0.2%	25,719
24	General Support Services	38,634	2,046	(1,832)	214	0.6%	0.0%	38,847
25	Information and Communication Technology	52,088	377	(214)	163	0.3%	0.0%	52,251
26	Internal Oversight	5,550	286	(763)	(478)	-8.6%	-0.1%	5,072
27	Conference and Language Services	39,136	1,140	(4,064)	(2,924)	-7.5%	-0.4%	36,212
28	Information Assurance, Safety and Security	23,104	108	(491)	(382)	-1.7%	-0.1%	22,722
30	SMEs and Entrepreneurship Support	6,326	1,208	(1,154)	54	0.9%	0.0%	6,380
31	The Hague System	11,193	5,377	(1,155)	4,221	37.7%	0.6%	15,414
32	Lisbon System	1,347	-	(9)	(9)	-0.7%	0.0%	1,339
	Unallocated	7,357	13,369	(13,947)	(578)	-7.9%	-0.1%	6,778
	GRAND TOTAL	725,857	49,514	(49,514)	-	0.0%	0.0%	725,857

<sup>\*</sup> WIPO Financial Regulations and Rules provide for the possibility of transfer of resources under Regulation 5.5: "The Director General may make transfers from one program of the program and budget to another for any given financial period, up to the limit of five per cent of the amount corresponding to the biennial appropriation of the receiving program, or to one per cent of the total budget, whichever is higher, when such transfers are necessary to ensure the proper functioning of the services."

# **ANNEX II** 2020/21 Proposed Resources by Program

Table 9: 2020/21 Budget by Program

		201	8/19 Approved Budget		•	19 Budget after Transfer	· · · · · · · · · · · · · · · · · · ·	202	20/21 Proposed Budget		Difference from 2		Difference from 2	
	Program (2020/21 structure) —	Personnel Resources	Non-Personnel Resources	Total	Personnel Resources	Non-Personnel Resources	Total	Personnel Resources	Non-Personnel Resources	Total	Approved Bud Amount	dget %	Budget after Tra Amount	ansters %
1	Patent Law	3,567	1,398	4,965	3,950	1,408	5,358	4,197	1,825	6,022	1,057	21.3%	664	12.4%
2	Trademarks, Industrial Designs and Geographical Indications	4,053	872	4,925	3,567	1,080	4,647	3,845	1,430	5,275	349	7.1%	627	13.5%
3	Copyright and Related Rights	10,135	6,545	16,680	9,793	6,807	16,599	9,521	7,410	16,931	251	1.5%	332	2.0%
4	Traditional Knowledge, Traditional Cultural Expressions and Genetic Resources	4,524	2,534	7,057	4,366	2,503	6,869	4,525	2,594	7,119	62	0.9%	250	3.6%
5	The PCT System	132,025	81,082	213,107	128,063	81,307	209,370	129,629	89,253	218,882	5,776	2.7%	9,513	4.5%
6	Madrid System	42,521	16,319	58,839	40,949	16,359	57,308	41,823	19,701	61,524	2,685	4.6%	4,215	7.4%
7	WIPO Arbitration and Mediation Center	8,140	3,182	11,322	8,058	3,211	11,269	9,001	3,640	12,641	1,319	11.6%	1,372	12.2%
8	Development Agenda Coordination	2,246	1,209	3,455	2,456	1,203	3,658	2,221	1,470	3,691	236	6.8%	33	0.9%
9	Africa, Arab, Asia and the Pacific, Latin America and the Caribbean Countries, Least Developed Countries	22,297	8,488	30,785	20,487	8,559	29,046	20,234	8,588	28,823	(1,963)	-6.4%	(223)	-0.8%
10	Transition and Developed Countries	6,781	1,898	8,679	6,706	1,822	8,528	6,764	1,998	8,762	83	1.0%	233	2.7%
11	The WIPO Academy	8,293	5,322	13,614	7,130	5,751	12,881	7,084	6,070	13,153	(461)	-3.4%	272	2.1%
12	International Classifications and Standards	5,471	1,745	7,215	5,296	1,905	7,201	5,389	1,745	7,134	(82)	-1.1%	(67)	-0.9%
13	Global Databases	6,407	2,434	8,840	7,858	2,711	10,569	8,208	2,434	10,642	1,801	20.4%	73	0.7%
14	Services for Access to Information and Knowledge	6,405	1,444	7,850	6,394	1,629	8,024	6,206	1,420	7,626	(224)	-2.8%	(398)	-5.0%
15	Business Solutions for IP Offices	8,100	6,473	14,574	7,956	6,539	14,495	7,937	6,473	14,411	(163)	-1.1%	(84)	-0.6%
16	Economics and Statistics	5,748	1,170	6,918	5,991	1,303	7,294	6,205	1,200	7,405	487	7.0%	111	1.5%
17	Building Respect for IP	3,261	841	4,102	3,697	885	4,582	3,688	941	4,629	527	12.9%	47	1.0%
18	IP and Global Challenges	4,860	788	5,648	4,140	913	5,052	4,027	838	4,865	(783)	-13.9%	(187)	-3.7%
19	Communications	13,923	2,489	16,412	13,343	2,747	16,090	13,736	2,664	16,400	(12)	-0.1%	310	1.9%
20	External Relations, Partnerships and External Offices	9,561	3,693	13,255	10,306	3,972	14,278	10,751	4,468	15,220	1,965	14.8%	942	6.6%
21	Executive Management	16,780	3,268	20,047	18,988	4,530	23,518	21,157	5,105	26,262	6,215	31.0%	2,744	11.7%
22	Program and Resource Management	25,120	13,083	38,203	23,915	14,570	38,485	24,884	15,015	39,898	1,695	4.4%	1,413	3.7%
23	Human Resources Management and Development	19,030	5,600	24,630	19,596	6,123	25,719	22,436	5,614	28,050	3,420	13.9%	2,331	9.1%
24	General Support Services	17,108	21,526	38,634	17,136	21,711	38,847	17,008	22,783	39,791	1,157	3.0%	943	2.4%
25	Information and Communication Technology	13,631	38,457	52,088	13,764	38,488	52,251	13,856	36,174	50,030	(2,058)	-4.0%	(2,221)	-4.3%
26	Internal Oversight	4,849	700	5,550	4,085	987	5,072	4,186	835	5,022	(528)	-9.5%	(50)	-1.0%
27	Conference and Language Services	29,386	9,750	39,136	25,809	10,403	36,212	26,269	9,656	35,925	(3,211)	-8.2%	(286)	-0.8%
28	Information Assurance, Safety and Security	5,754	17,350	23,104	5,051	17,671	22,722	5,442	19,188	24,630	1,526	6.6%	1,908	8.4%
30	SMEs and Entrepreneurship Support	4,765	1,561	6,326	4,775	1,606	6,380	4,637	1,741	6,378	52	0.8%	(2)	0.0%
31	The Hague System	8,767	2,426	11,193	9,223	6,191	15,414	10,300	2,598	12,898	1,705	15.2%	(2,516)	-16.3%
32	Lisbon System	1,136	211	1,347	1,128	211	1,339	1,160	211	1,371	24	1.8%	33	2.4%
	Unallocated	5,357	2,000	7,357	6,100	678	6,778	8,079	6,600	14,679	7,322	99.5%	7,900	116.6%
	GRAND TOTAL	460,000	265,857	725,857	450,075	275,781	725,857	464,406	291,682	756,088	30,231	4.2%	30,231	4.2%

164

Table 10: 2020/21 Posts by Program

			2018/19	Approved	d Budget		201	8/19 Bud	get after	Transfers		2	2020/21 P	roposed	Budget		Difference b		1 and 201 Idget	.8/19 App	roved
		DG/DDG /ADG	D	Р	G	Total	DG/DDG /ADG	D	Р	G	Total	DG/DDG /ADG	D	Р	G	Total	DG/DDG /ADG	D	Р	G	Total
1	Patent Law	-	1	5	3	9	-	1	5	3	9	-	1	5	3	9	-	-	-	-	-
2	Trademarks, Industrial Designs and Geographical Indications	-	1	6	2	9	-	1	6	2	9	-	1	6	2	9	-	-	-	-	-
3	Copyright and Related Rights	1	4	12	5	22	1	3	12	5	21	1	3	13	5	22	-	(1)	1	-	-
4 5	Traditional Knowledge, Traditional Cultural Expressions and Genetic Resources The PCT System	- 1	2	5 153	3 212	10 374	- 1	2	5 159	3 206	10 374	- 1	2	5 159	3 205	10 373	-	-	-	(7)	(1)
6	Madrid System	1	5	47	63	116	1	6	46	62	115	1	6	46	66	119	_	1	(1)	3	3
7	WIPO Arbitration and Mediation Center		1	12	6	19		1	12	6	19		1	13	7	21	_		1	1	2
8	Development Agenda Coordination		1	2	3	6		1	4	2	7		1	3	2	6			1	(1)	_
9	Africa, Arab, Asia and the Pacific, Latin America and the	1	6	26	15	48	1	6	26	14	47	1	6	26	14	47		_	'	(1)	(1)
10	Caribbean Countries, Least Developed Countries Transition and Developed Countries	-	1	11	5	17	-	2	11	4	17	-	2	10	4	16	-	1	(1)	(1)	(1)
11	The WIPO Academy	-	3	10	6	19	-	2	9	6	17	-	2	10	6	18	-	(1)	-	-	(1)
12	International Classifications and Standards	-	1	10	3	14	-	1	10	3	14	-	1	10	3	14	-	-	_	_	_
13	Global Databases	-	1	12	5	18	-	1	15	4	20	-	1	15	4	20	-	_	3	(1)	2
14	Services for Access to Information and Knowledge	1	1	8	4	14	1	2	8	4	15	1	2	8	4	15	-	1	-	-	1
15	Business Solutions for IP Offices	-	1	14	2	17	-	1	14	2	17	-	1	14	2	17	-	-	-	-	-
16	Economics and Statistics	-	1	11	2	14	-	2	11	2	15	-	2	11	2	15	-	1	-	-	1
17	Building Respect for IP	-	1	5	2	8	-	1	6	2	9	-	1	6	2	9	-	-	1	-	1
18	IP and Global Challenges	1	1	4	4	10	1	1	4	4	10	1	1	3	4	9	-	-	(1)	-	(1)
19	Communications	-	1	21	15	37	-	1	21	15	37	-	1	21	15	37	-	-	-	-	-
20	External Relations, Partnerships and External Offices	-	6	13	5	24	-	8	17	4	29	-	8	16	4	28	-	2	3	(1)	4
21	Executive Management	2	3	16	14	35	2	7	15	23	47	2	7	19	23	51	-	4	3	9	16
22	Program and Resource Management	-	4	34	34	72	-	5	33	34	72	-	5	33	34	72	-	1	(1)	-	-
23	Human Resources Management and Development	-	2	18	24	44	-	2	21	25	48	-	2	21	25	48	-	-	3	1	4
24	General Support Services	1	2	17	30	50	1	2	18	29	50	1	2	18	28	49	-	-	1	(2)	(1)
25	Information and Communication Technology	-	3	17	15	35	-	3	18	14	35	-	3	18	14	35	-	-	1	(1)	-
26	Internal Oversight	-	1	8	1	10	-	1	7	2	10	-	1	7	2	10	-	-	(1)	1	-
27	Conference and Language Services	-	2	32	48	82	-	2	33	37	72	-	2	33	35	70	-	-	1	(13)	(12)
28	Information Assurance, Safety and Security	-	1	6	4	11	-	1	8	4	13	-	1	10	4	15	-	-	4	-	4
30	SMEs and Entrepreneurship Support	-	-	8	2	10	-	1	8	2	11	-	1	8	2	11	-	1	-	-	1
31	The Hague System	=	1	9	10	20	-	2	11	11	24	-	2	11	11	24	=	1	2	1	4
32	Lisbon System	-	1	1	-	2	-	1	1	1	3	-	1	1	1	3	-	-	-	1	1
	Unallocated	=	-	3	26	29	-	-	3	6	9	-	-	3	4	7	=	-	-	(22)	(22)
	Total Posts	9	67	556	573	1,205	9	78	577	541	1,205	9	78	582	540	1,209	-	11	26	(33)	4

# ANNEX III 2020/21 Allocation of Income and Expenditure by Unions

#### Introduction

In accordance with WIPO's Financial Regulations and Rules (Regulation 2.3), this Annex presents the Organization's Program and Budget 2020/21 for each Union. The Unions include the contribution-financed (CF) Unions (Paris, Berne, International Patent Classification (IPC), Nice, Locarno, and Vienna) and the WIPO Convention, and the four Unions of the international registration systems (PCT, Madrid, the Hague and Lisbon). Strictly applying the methodology for the allocation of income and expenditure to the Unions in the context of the Program and Budget 2020/21 as per the methodology used for the Program and Budget 2018/19, in particular the capacity to pay principle, would result in the majority of the Unions, i.e. the CF, the Hague and Lisbon Unions, not being able to bear any indirect Union or indirect administrative expenses. In order to ensure a minimum contribution of all Unions towards common expenses, an allocation principle has been applied whereby the CF, the Hague and Lisbon Unions would contribute a nominal one per cent of their revenue towards common expenses. As regards the allocation of direct and indirect Union expenses, as per past practice, the calculations have been refined to better reflect the evolution of the work of the Organization enabled by the ERP/EPM systems. Tables 11, 12 and 13 provide an overview of the 2020/21 Allocation of Income and Expenditure by Union, the 2020/21 Income Estimates by Union and the 2020/21 Budget by Program and Union.

## Allocation of Income by Union

The allocation of income to the Unions is based on the following allocation methodology:

- Income from Member States' contributions is allocated to the CF Unions;
- Fee income from the PCT, Madrid, the Hague and Lisbon registration systems is allocated to the respective Unions:
- Income from publications is allocated to the CF, PCT and Madrid Unions on the basis of the estimated publications revenue for each of the Unions;
- Income from the Arbitration and Mediation Center is allocated to the Unions based on estimations by the Program Manager;
- Miscellaneous income is allocated equally across all Unions; and
- IPSAS adjustments to income on a budgetary basis are allocated equally across all Unions.

## Allocation of Expenditure by Union

#### **Allocation Principles**

Expenditure is allocated to the Unions under the following four categories:

- (i) "direct Union expenses" (e.g. the expenditure incurred by Program 5 the PCT System is a "direct Union" expenditure of the PCT Union);
- (ii) "indirect Union expenses" (e.g. the part of the expenditure of Program 9 Regional Bureaus and LDCs that is borne by the PCT Union is an "indirect Union" expenditure);
- (iii) "direct administrative expenses" (e.g. the expenditure of Program 23 HRMD that is incurred for human resources related support provided to Program 5 is a "direct administrative" expenditure of the PCT Union); and
- (iv) "indirect administrative expenses" (e.g. the part of the expenditure of Program 23 that is incurred for human resources related support provided to Program 9 borne by the PCT Union is an "indirect administrative" expenditure).

Direct Union expenses are allocated to Unions either fully or on the basis of estimates by Program Manager. Direct administrative expenses are allocated to the Unions based on relative headcount shares.

Indirect Union expenses and indirect administrative expenses are allocated to the Unions based on the "capacity-to-pay" principle. If the Union has a reserve level above its reserve target, it is deemed to be able to support indirect activities. The "capacity to pay" is calculated as the difference between a Union's projected biennial income and its Direct Union

and Direct Admin expenses. The extent to which this support can be provided by each Union is calculated by considering the relative extent to which the Union's income exceeds its direct expenditure. Those Unions which do not have a "capacity-to-pay" contribute a nominal one per cent of their revenue towards common expenses (see Introduction).

#### Allocation of 2020/21 Expenditure by Allocation Category

The table below summarizes the allocation of the 2020/21 expenditure to the Unions based on the four allocation categories. Indirect expenditure is allocated to the PCT and Madrid Unions based on their "capacity-to-pay".

CF Unions	PCT Union	Madrid Union	The Hague Union	Lisbon Union		
Direct Union	Direct Union	Direct Union	Direct Union	Direct Union		
Direct Admin	Direct Admin	Direct Admin	Direct Admin	Direct Admin		
Indirect Union	Indirect Union	Indirect Union	Indirect Union	Indirect Union		
Indirect Admin	Indirect Admin	Indirect Admin	Indirect Admin	Indirect Admin		
IPSAS adjustments to expenditure						

#### Allocation of Expenditure by Expected Results (ER)

WIPO's activities are implemented in accordance with a Program-based structure. Programs undertake activities that contribute to the Organization's Expected Results (ERs).

Expenditure related to activities contributing to ER I.1 "Enhanced cooperation among Member States on development of balanced international normative frameworks for IP" implemented by the following Programs:

Program 1 (Patent Law)

Program 2 (Trademarks, Industrial Designs and Geographical Indications)

Program 3 (Copyright and Related Rights)

Program 4 (TK, TCEs and GRs)

Program 18 (IP and Global Challenges)

is allocated as "direct Union" and "indirect Union" expenses as shown below.

<b>CF Unions</b> Direct Union Expense	PCT Union Direct Union Expense	Madrid Union Direct Union Expense	The Hague Union Direct Union Expense			
Program 1 - SCP (10% - estimate by PM)	Program 1 - SCP (90% - estimate by PM)	Program 2 - SCT (65% - estimate by PM)	Program 2 - SCT (15% - estimate by PM)			
Program 2 - SCT (20% - estimate by PM)						
Program 3 - SCCR						
Program 4 - IGC						
Indirect Union expenses: Program 1 (capacity building) and Program 18						

Expenditure related to activities contributing to ER I.2 "Tailored and balanced IP legislative, regulatory and policy frameworks" implemented by the following Programs:

Program 1 (Patent Law)

Program 2 (Trademarks, Industrial Designs and Geographical Indications)

Program 3 (Copyright and Related Rights)

Program 9 (Regional Bureaus and LDCs)

Program 10 (Transition and Developed Countries)

Program 17 (Building Respect for IP)

Program 18 (IP and Global Challenges)

Program 20 (External Relations, Partnerships and External Offices)

is allocated as "direct Union" and "indirect Union" expenses as shown below.

<b>CF Unions</b> Direct Union Expense	PCT Union Direct Union Expense	Madrid Union Direct Union Expense	The Hague Union Direct Union Expense			
Program 1 - promotion of PLT & Budapest treaty (10% - estimate by PM)	Program 1 - promotion of PLT & Budapest treaty (90% - estimate by PM)	Program 2 – promotion of Singapore treaty (65% - estimate by PM)	Program 2 – promotion of Singapore treaty (15% - estimate by PM)			
Program 2 – promotion of Singapore treaty (20% - estimate by PM)						
Program 3 - promotion of treaties (Beijing, Marrakesh, WCT, WPPT, etc.)						
	Indirect Union expenses: Programs 1 (legislative advice), 9, 10, 17, 18 and 20					

Expenditure related to activities contributing to ER I.3 "Increased security and certainty for the protection of State emblems and names and emblems of International Intergovernmental Organizations" implemented by Program 2 (Trademarks, Industrial Designs and Geographical Indications) is allocated as "direct Union" expenses as shown below.

<b>CF Unions</b> Direct Union Expense	Madrid Union Direct Union Expense	The Hague Union Direct Union Expense	
Program 2 – Article 6 <i>ter</i> (20% - estimate by PM)	Program 2 - Article 6 <i>ter</i> (65% - estimate by PM)	Program 2 - Article 6 <i>ter</i> (15% - estimate by PM)	

Expenditure related to activities contributing to ER I.4 "Growing interest in WIPO as a forum for analysis of issues in relation to the international protection of patents, utility models, layout designs (topographies) of integrated circuits and confidential information" implemented by Program 1 (Patent Law) is allocated as "direct Union" expenses as shown below.

<b>CF Unions</b> Direct Union Expense	PCT Union Direct Union Expense
Direct Union Expense Program 1 – confidential	Direct Union Expense Program 1 - confidential
information	information
(10% - estimate by PM)	(90% - estimate by PM)

Expenditure related to activities contributing to ER II.1 "Wider and more effective use of the PCT system for filing international patent applications" implemented by the following Programs:

Program 5 (PCT)

Program 9 (Regional Bureaus and LDCs)

Program 10 (Transition and Developed Countries)

Program 20 (External Relations, Partnerships and External Offices)

is allocated as "direct Union" expenses as shown below.

PCT Union Direct Union Expense	
Program 5 – PCT Assembly, PCT Working Group, PCT legal and promotion activities	
Program 9 – Promotion of the PCT	
Program 10 – Promotion of the PCT	
Program 20 – Promotion of the PCT	

Expenditure related to activities contributing to ER II.2 "Improved productivity and service quality of PCT operations" implemented by Program 5 (PCT) is allocated as "direct Union" expenses to the PCT Union.

# PCT Union Direct Union Expense

Program 5 – PCT processing, translation and information system services

Expenditure related to activities contributing to ER II.3 "Wider and more effective use of the Hague System, including by developing countries and LDCs" implemented by the following programs:

Program 9 (Regional Bureaus and LDCs)

Program 10 (Transition and Developed Countries)

Program 20 (External Relations and External Offices)

Program 31 (The Hague System)

is allocated as "direct Union" expenses as shown below.

The Hague Union Direct Union Expense
Program 31 – The Hague Working Group, the Hague legal and promotion activities
Program 9 – Promotion of the Hague
Program 10 – Promotion of the Hague
Program 20 – Promotion of the Hague

Expenditure related to activities contributing to ER II.4 "Improved productivity and service quality of the Hague operations" implemented by Program 31 (The Hague System) is allocated as "direct Union" expenses to the Hague Union.

The Hague Union Direct Union Expense
Program 31 – The Hague system processing and information system services

Expenditure related to activities contributing to ER II.5 "Wider and more effective use of the Madrid System, including by developing countries and LDCs" implemented by the following Programs:

Program 6 (Madrid System)

Program 9 (Regional Bureaus and LDCs)

Program 10 (Transition and Developed Countries)

Program 20 (External Relations and External Offices)

is allocated as "direct Union" expenses as shown below.

Madrid Union  Direct Union Expense
Program 6 – Madrid Assembly, Madrid Working Group, Madrid legal and promotion activities
Program 9 – Promotion of Madrid
Program 10 – Promotion of Madrid
Program 20 – Promotion of Madrid

Expenditure related to activities contributing to ER II.6 "Improved productivity and service quality of Madrid operations" implemented by Program 6 (Madrid System) is allocated as "direct Union" expenses to the Madrid Union.

Madrid Union Direct Union Expense	
Program 6 – Madrid System processing, translation and information system services <sup>59</sup>	

Expenditure related to activities contributing to ER II.7 "International and domestic intellectual property disputes are increasingly prevented or resolved through WIPO mediation, arbitration and other alternative dispute resolution methods" and ER II.8 "Effective intellectual property protection in the gTLDs and the ccTLDs" implemented by the following Programs:

Program 7 (WIPO Arbitration and Mediation Center)

Program 9 (Regional Bureaus and LDCs)

Program 10 (Transition and Developed Countries)

Program 20 (External Relations and External Offices)

is allocated as "direct Union" and "indirect Union" expenses as shown below.

CF Unions Direct Union Expense	PCT Union Direct Union Expense	Madrid Union Direct Union Expense	The Hague Union Direct Union Expense					
Program 7 – alternative dispute resolution (ADR) services (18% - estimate by PM)	Program 7 – alternative dispute resolution (ADR) services (17% - estimate by PM)	Program 7 – alternative dispute resolution (ADR) services (46% - estimate by PM)	Program 7 – alternative dispute resolution (ADR) services (19% - estimate by PM)					
Indirect Union expenses: Programs 9, 10 and 20								

Expenditure related to activities contributing to ER II.9 "Wider and more effective use of the Lisbon System, including by developing countries and LDCs" implemented by Program 32 (Lisbon System) is allocated as "direct Union" expenses to the Lisbon Union implemented by the following Programs:

Program 9 (Regional Bureaus and LDCs)

Program 10 (Transition and Developed Countries)

Program 20 (External Relations and External Offices)

Program 32 (The Lisbon Registry)

is allocated as "direct Union" expenses as shown below.

Lisbon Union Direct Union Expense
Program 32 – Lisbon System processing and IT development, Lisbon Working Group, promotion
Program 9 – Promotion of Lisbon
Program 10 – Promotion of Lisbon
Program 20 – Promotion of Lisbon

<sup>&</sup>lt;sup>59</sup> The share of resources in Program 6 supporting the operations of the Hague system is allocated to the Hague Union

Expenditure related to activities contributing to ER II.10 "Improved productivity and service quality of Lisbon operations" implemented by Program 32 (Lisbon System) is allocated as "direct Union" expenses to the Lisbon Union.

Lisbon Union
Direct Union Expense

Program 32 – Lisbon System processing and IT development, Lisbon Working Group, promotion

Expenditure related to activities contributing to ER III.2 "Enhanced human resource capacities able to deal with the broad range of requirements for the effective use of IP for development in developing countries, LDCs and countries with economies in transition" implemented by the following Programs:

Program 2 (Trademarks, Industrial Designs and Geographical Indications)

Program 3 (Copyright and Related Rights)

Program 4 (Traditional Knowledge, Traditional Cultural Expressions, and Genetic Resources)

Program 8 (Development Agenda Coordination)

Program 9 (Regional Bureaus and LDCs)

Program 10 (Transition and Developed Countries)

Program 11 (The WIPO Academy)

Program 14 (Information and Knowledge)

Program 17 (Building Respect for IP)

Program 18 (IP and Global Challenges)

Program 20 (External Relations and External Offices)

Program 30 (SMEs)

is allocated as "direct Union" and "indirect Union" expenses as shown below.

CF Unions Direct Union Expense	Madrid Union The Hague Union  Direct Union Expense Direct Union Expense
Program 2 – TM, ID, GI capacity building (20% - estimate by PM) Program 3 – ABC	Program 2 - TM, ID, Gl capacity building (65% - estimate by PM)  Program 2 - TM, ID, Gl capacity building (15% - estimate by PM)
Program 4 – TK, TCEs & GRs capacity building	
	Indirect Union expenses: Program 3 (copyright development), 8, 9, 10, 11, 14, 17, 18, 20 and 30

Expenditure related to activities contributing to ER III.4 "Strengthened cooperation arrangements with institutions in developing countries, LDCs and countries in transition tailored to their needs" implemented by the following Programs:

Program 3 (Copyright and Related Rights)

Program 9 (Regional Bureaus and LDCs)

Program 10 (Transition and Developed Countries)

is allocated as "direct Union" and "indirect Union" expenses as shown below.

CF Unions
Direct Union Expense
Program 3 – capacity building
CMOs
Indirect Union expenses: Program 3 (copyright development), 9, 10

Expenditure related to activities contributing to ER IV.1 "Updated and globally accepted system of international classifications and WIPO standards to facilitate access, use and dissemination of IP information among stakeholders in

the world" implemented by Program 12 (International Classifications and Standards) is allocated as "direct Union" expenses as shown below.

CF Unions PCT Union Madrid Union The Hague Union Direct Union Expense Direct Union Expense Direct Union Expense
Program 12 – int. Program 12 – int. Program 12 – int. classifications & WIPO classifications & WIPO standards standards (9% - estimate by PM) (70% - estimate by PM) (70% - estimate by PM) (70% - estimate by PM) (1% - estimate by PM) (1% - estimate by PM)

Expenditure related to activities contributing to ER IV.2 "Enhanced access to, and use of, IP information by IP institutions and the public to promote innovation and creativity" implemented by the following Programs:

Program 4 (Traditional Knowledge, Traditional Cultural Expressions, and Genetic Resources)

Program 9 (Regional Bureaus and LDCs)

Program 13 (Global Databases)

Program 14 (Information and Knowledge)

Program 20 (External Relations and External Offices)

is allocated as "direct Union" and "indirect Union" expenses as shown below.

<b>CF Unions</b> Direct Union Expense	PCT Union Direct Union Expense	Madrid Union Direct Union Expense	The Hague Union Direct Union Expense	
Program 4 –TK, TCEs & GRs databases	Program 13 – Global database infrastructure, search tools & machine translation (59.4% - estimate by PM)	Program 13 – Global database infrastructure, search tools & machine translation (31.7% - estimate by PM)	Program 13 – Global database infrastructure, search tools & machine translation (8.9% - estimate by PM)	
	Program 14 – Global IP data dissemination (59.4% - income share)	Program 14 – Global IP data dissemination (31.7% - income share)	Program 14 – Global IP data dissemination (8.9% - income share)	
	Indirect Union ex	penses: Programs 9, 13 (WIPO I	Lex), 14 and 20	

Expenditure related to activities contributing to ER IV.3 "Broad geographical coverage of the content and use of WIPO Global IP Databases" implemented by Program 13 (Global Databases) is allocated as "direct Union" expenses as shown below.

PCT Union Direct Union Expense	Madrid Union Direct Union Expense	The Hague Union Direct Union Expense	
Program 13 – Global databases expansion of	Program 13 – Global databases expansion of	Program 13 – Global databases expansion of	
coverage <i>(59.4% - estimate by PM)</i>	coverage (31.7% - estimate by PM)	coverage (8.9% - estimate by PM)	

Expenditure related to activities contributing to ER IV.4 "Enhanced technical and knowledge infrastructure for IP Offices and other IP institutions leading to better services (cheaper, faster, higher quality) to their stakeholders and better outcome of IP administration" implemented by the following Programs:

Program 3 (Copyright and Related Rights)

Program 9 (Regional Bureaus and LDCs)

Program 13 (Global Databases)

Program 15 (Business Solutions for IP Offices)

Program 20 (External Relations and External Offices)

is allocated as "direct Union" and "indirect Union" expenses as shown below.

CF Unions Direct Union Expense	PCT Union Direct Union Expense	Madrid Union Direct Union Expense	The Hague Union Direct Union Expense	
Program 3 - digital data management systems	Program 13 – OCR systems in national offices (59.4% - estimate by PM)	Program 13 – OCR systems in national offices (31.7% - estimate by PM)	Program 13 – OCR systems in national offices (8.9% - estimate by PM)	
	Indirect	Union expenses: Programs 9, 15	5 and 20	

Expenditure related to activities contributing to ER VII.1 "IP-based platforms and tools for knowledge transfer, technology adaptation and diffusion from developed to developing countries, particularly least developed countries, to address global challenges" implemented by the following Programs:

Program 3 (Copyright and Related Rights)

Program 4 (Traditional Knowledge, Traditional Cultural Expressions, and Genetic Resources)

Program 18 (IP and Global Challenges)

Program 20 (External Relations and External Offices)

is allocated as "direct Union" and "indirect Union" expenses as shown below.

#### **CF Unions**

Direct Union Expense

Program 3 – ABC Book Service, ABC inclusive publishing Program 4 - support for WIPO Re:Search, WIPO GREEN

Indirect Union expenses: Programs 18 and 20

Expenditure related to activities contributing to ERs III.1, III.3, III.6, V.1, V.2, VI.1, VI.2, VIII.1, VIII.2, VIII.4 and VIII.5 is allocated as "Indirect Union" expenses based on the "capacity to pay" principle.

Expenses for ERs I.1, I.2. III.2, IV.2, VIII.1, VIII.3 implemented by Program 21 and for ER VIII.5 implemented by Programs 21 and 24 are allocated in the same way as the expenses for administrative and management-related activities.

Expenditure related to activities contributing to Strategic Goal IX "Efficient Administrative and Financial Support Structure to enable WIPO to Deliver its Programs" (ERs IX.1-IX.5), implemented by the Programs shown below, is allocated as "Direct Admin" expenses to all Unions as follows: (a) direct attribution to the Unions of administrative costs such as the share of cost of server hosting at UNICC and share of cost of the Income Section in Finance; and (b) attribution to the Unions of the remaining "direct administrative" costs based on relative headcount shares. The administration related expenses that are not allocated as "Direct Admin" expenses are allocated as "Indirect Admin" expenses based on the "capacity-to-pay" principle.

#### Direct Admin/Indirect Admin

Program 21 (Executive Management)

Program 22 (Program and Resource Management)

Program 23 (HRMD)

Program 24 (General Support Services)

Program 25 (ICTD)

Program 26 (Internal Oversight)

Program 27 (Conference and Language Services)

Program 28 (Information Assurance, Safety and Security)

#### Allocation of IPSAS Adjustments by Union

IPSAS adjustments to expenditure are allocated pro-rata among the Unions based on relative expenditure shares. IPSAS adjustments include after-service employee benefits, buildings and equipment depreciation, software and land surface rights amortization and capitalization.

Table 11: Overall Scenario by Union

(in thousands of Swiss francs)

	CF Unions	PCT Union	Madrid	Union Hague U	nion Lisbon Ur	nion Total	
2020/21 Income	36,084	674,122	164,491	13,319	779	888,795	
2020/21 Expenditure							
Direct Union	25,218	238,966	77,736	19,455	1,542	362,917	
Direct Admin	12,604	116,319	55,606	11,654	837	197,020	
Sub-total, Direct	37,822	355,284	133,342	2 31,109	2,378	559,936	
Indirect Union	237	117,113	11,441	l 88	5	128,884	
Indirect Admin	124	61,124	5,971	46	3	67,268	
Sub-total, Indirect	361	178,237	17,413	3 133	8	196,151	
Total, 2020/21 Expenditure	38,183	533,522	150,755	31,242	2,386	756,088	
Estimated IPSAS adjustment to budget	984	13,753	3,886	5 805	62	19,490	
Total Expenditure after IPSAS adjustments	39,167	547,274	154,641	32,048	2,448	775,578	
Operating Result	(3,083)	126,848	9,850	(18,729)	(1,669)	113,217	
RWCF Target*	19,091	50% 133,380	25% 37,689	25% 4,686	15% -	n/a 194,847	25.8%

<sup>\*</sup>RWCF targets are calculated by applying the PBE factors, as per the Revised Policy on Reserves (WO/PBC/23/8), to the biennial expenditure for each Union

Table 12: Income Estimates by Union

	CF Uni	ions	PCT U	nion	Madrid	Union	Hague I	Jnion	Lisbon	Jnion	Tota	al
	Amount	%	Amount	%	Amount	%	Amount	%	Amount	%	Amount	%
Income on accrual basis												
Fees	-	-	672,132	99.7%	162,184	98.6%	11,963	89.8%	50	6.4%	846,329	95.2%
Income on a cash basis												
Contributions (unitary)	34,754	96.3%	-	-	-	-	-	-	-	-	34,754	3.9%
Arbitration	594	1.6%	561	0.1%	1,518	0.9%	627	4.7%	-	-	3,300	0.4%
Publications	7	0.0%	700	0.1%	60	0.0%	-	-	-	-	767	0.1%
Miscellaneous Income	676	1.9%	676	0.1%	676	0.4%	676	5.1%	676	86.8%	3,380	0.4%
Sub-total	36,031	99.9%	1,937	0.3%	2,254	1.4%	1,303	9.8%	676	86.8%	42,201	4.7%
IPSAS adj. to income on a cash basis	53	0.1%	53	0.0%	53	0.0%	53	0.4%	53	6.8%	264	0.0%
TOTAL	36,084	100%	674,122	100%	164,491	100%	13,319	100%	779	100%	888,795	100%

1/4

Table 13: Budget by Program and Union

(in Swiss francs)

		CF Union	PCT Union	Madrid Union	Hague Union	Lisbon Union	Total
1	Patent Law	406,783	5,437,242	176,744	1,352	79	6,022,200
2	Trademarks, Industrial Designs and Geographical Indications	1,054,920	-	3,428,490	791,190	-	5,274,600
3	Copyright and Related Rights	13,729,107	2,914,741	284,752	2,178	127	16,930,906
4	Traditional Knowledge, Traditional Cultural Expressions and Genetic Resources	7,119,270	-	-	-	-	7,119,270
5	The PCT System	-	218,882,389	-	-	-	218,882,389
6	Madrid System	-	-	61,158,680	299,204	65,807	61,523,690
7	WIPO Arbitration and Mediation Center	2,275,341	2,148,933	5,814,759	2,401,748	-	12,640,781
8	Development Agenda Coordination	6,791	3,354,214	327,686	2,506	147	3,691,344
9	Africa, Arab, Asia and the Pacific, Latin America and the Caribbean Countries, Least Developed Countries	48,603	24,689,084	3,314,012	700,206	70,639	28,822,544
10	Transition and Developed Countries	10,924	6,799,074	1,330,150	611,197	10,236	8,761,580
11	The WIPO Academy	24,197	11,951,977	1,167,634	8,931	522	13,153,262
12	International Classifications and Standards	642,017	4,993,468	1,426,705	71,335	-	7,133,526
13	Global Databases	3,457	6,911,250	2,940,871	786,197	75	10,641,850
14	Services for Access to Information and Knowledge	9,343	6,127,713	1,257,285	231,629	202	7,626,172
15	Business Solutions for IP Offices	26,510	13,094,665	1,279,268	9,785	572	14,410,800
16	Economics and Statistics	13,621	6,728,339	657,317	5,028	294	7,404,600
17	Building Respect for IP	8,515	4,206,125	410,913	3,143	184	4,628,880
18	IP and Global Challenges	8,950	4,420,679	431,873	3,303	193	4,864,998
19	Communications	30,169	14,902,219	1,455,855	11,136	651	16,400,030
20	External Relations, Partnerships and External Offices	24,716	12,720,717	1,748,109	700,728	25,534	15,219,804
21	Executive Management	1,296,962	17,807,854	5,944,689	1,127,264	85,532	26,262,302
22	Program and Resource Management	1,800,040	25,475,434	10,562,336	1,941,948	118,709	39,898,468
23	Human Resources Management and Development	1,385,254	19,020,141	6,349,380	1,204,003	91,355	28,050,133
24	General Support Services	1,965,067	26,981,214	9,006,977	1,707,951	129,592	39,790,801
25	Information and Communication Technology	2,317,157	33,738,837	11,547,944	2,273,381	152,812	50,030,131
26	Internal Oversight	248,002	3,405,180	1,136,731	215,553	16,355	5,021,821
27	Conference and Language Services	1,774,174	24,360,177	8,132,012	1,542,036	117,003	35,925,402
28	Information Assurance, Safety and Security	1,216,338	16,700,851	5,575,142	1,057,189	80,215	24,629,738
30	SMEs and Entrepreneurship Support	11,734	5,795,782	566,212	4,331	253	6,378,312
31	The Hague System	-	-	-	12,897,800	-	12,897,800
32	Lisbon System	-	-	-	-	1,371,200	1,371,200
	Unallocated	724,902	9,953,216	3,322,623	630,053	47,806	14,678,600
	TOTAL	38,182,866	533,521,515	150,755,151	31,242,306	2,386,096	756,087,934

# ANNEX IV Evolution and Demand for Services under the PCT, Madrid and the Hague Systems in the Medium Term

#### PCT

- 1. The level of PCT income is influenced by a variety of factors, including demand for PCT services and applicants' filing behavior. Demand for PCT services is in turn influenced by a number of factors that may be internal or external to the patent system. External factors include: performance of the economy globally, and in countries of the highest and fastest growing demand; research and development (R&D) investment levels; technological confidence levels; and exchange rate fluctuations. Internal factors include: the level of PCT fees as compared to other filing routes; the attractiveness and value of PCT services as compared to other filing routes; the overall credibility of performance of the patent system; and individual corporate patent strategies.
- 2. Applicants' behavior influences PCT income as follows:
  - (i) **Page Fee**: The International Bureau receives 15 Swiss francs for every page over 30 pages in a given application.
  - (ii) International Preliminary Examination: Applicants making use of international preliminary examination under Chapter II of the PCT must pay an additional fee (a "handling fee").
  - (iii) Electronic Filing: When applicants use electronic (instead of paper) filing they benefit from discounts.
  - (iv) International Bureau as receiving Office: Applicants who choose to file their application with the International Bureau acting as receiving Office (IB/RO) must pay a special fee (the "transmittal fee").
- 3. The following paragraphs elaborate on current forecasts as regards: the level of demand; the expected level of Chapter II demands; the expected level of electronic filings; and the expected use of IB/RO.<sup>60</sup>

#### **PCT Filing Forecast (Demand)**

4. PCT filings grew strongly in recent years. Chart 1 shows the forecasted number of PCT applications for the years 2018 to 2021 (based on data at the end of December 2018).

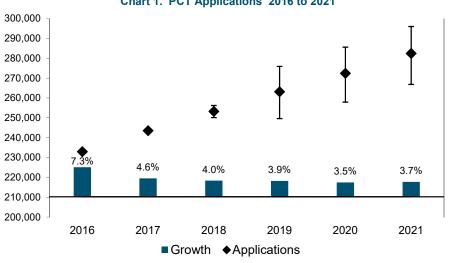


Chart 1. PCT Applications 2016 to 2021

<sup>&</sup>lt;sup>60</sup> All statistics are based on the date of filing of PCT applications or Chapter II demands.

	2016	2017	2018	2019	2020	2021
Applications	232,908	243,510	253,200	263,100	272,400	282,400
Growth	7.3%	4.6%	4.0%	3.9%	3.5%	3.7%
Low bound			-3,100	-13,500	-14,500	-15,600
High bound			+3,000	+12,800	+13,200	+13,600

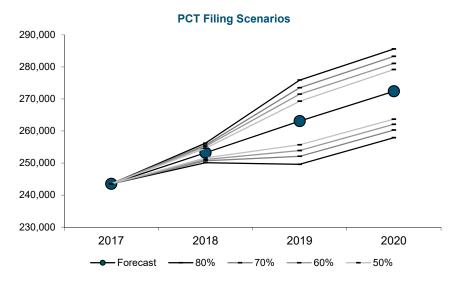
 $5. \ \,$  The table below shows the forecasted numbers of files by the country of origin.

## PCT Fillings for Selected Countries 2016 to 2021

	2016	2017	2018	2019	2020	2021
AT	1,422	1,397	1,457	1,492	1,525	1,553
AU	1,835	1,852	1,828	1,860	1,889	1,911
BE	1,219	1,354	1,273	1,293	1,316	1,338
BR	567	589	620	654	675	694
CA	2,336	2,400	2,471	2,506	2,474	2,447
СН	4,369	4,487	4,496	4,625	4,712	4,796
CN	43,091	48,904	53,370	58,087	62,530	67,691
DE	18,307	18,951	19,839	19,994	20,250	20,546
DK	1,356	1,430	1,425	1,444	1,472	1,495
ES	1,507	1,418	1,412	1,418	1,399	1,378
FI	1,525	1,601	1,826	1,787	1,756	1,740
FR	8,210	8,014	7,943	8,352	8,510	8,660
G1	3,761	4,073	4,266	4,492	4,616	4,803
G2	3,012	3,066	3,781	3,809	3,857	3,992
GB	5,504	5,568	5,649	5,751	5,868	5,972
IL	1,838	1,816	1,895	1,921	1,967	2,017
IN	1,528	1,583	2,009	1,980	2,073	2,163
IT	3,362	3,225	3,361	3,491	3,595	3,695
JP	45,209	48,205	49,573	50,642	52,080	53,474
KR	15,555	15,752	17,098	18,154	19,074	20,062
NL	4,675	4,430	4,280	4,371	4,459	4,504
NO	653	820	765	775	792	807
RU	893	1,058	968	1,033	1,087	1,119
SE	3,719	3,975	4,133	4,259	4,393	4,507
SG	864	867	948	1,029	1,073	1,118
US	56,591	56,675	56,517	57,875	58,981	59,943

6. The number of international applications will likely be within a range with certain probabilities. The following graph and table indicate the probabilistic distribution of the number of filings.

## Filing Forecast Probabilistic Distribution



**PCT Application Scenarios** 

	Probability	Low	Normal	High
2017	80%	243,510	243,510	243,510
2018		250,100	253,200	256,200
2019		249,600	263,100	275,900
2020		257,900	272,400	285,600
2017	70%	243,510	243,510	243,510
2018		250,700	253,200	255,600
2019		252,100	263,100	273,500
2020		260,300	272,400	283,300
2017	60%	243,510	243,510	243,510
2018		251,100	253,200	255,200
2019		253,900	263,100	271,500
2020		262,100	272,400	281,100
2017	50%	243,510	243,510	243,510
2018		251,600	253,200	254,600
2019		255,700	263,100	269,300
2020		263,700	272,400	279,200

#### **Use of Electronic Filing Methods**

7. The estimated use of electronic filing methods (PDF or XML), as a percentage of total filings, is illustrated in Chart 2 below. As this chart shows, utilization of electronic filings continues to increase steadily. In the year 2017, electronic filing was close to 96 per cent of total filings.

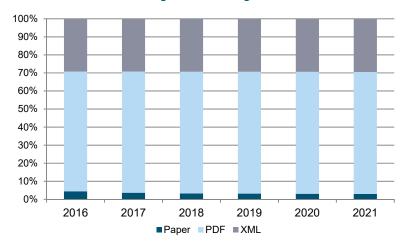


Chart 2. Use of Electronic Filing Methods (EASY, PDF or XML) as a Percentage of Total Filings 2016 to 2021

	2016	2017	2018	2019	2020	2021
Paper	4.5%	3.7%	3.2%	3.2%	3.1%	3.0%
PDF	66.3%	67.2%	67.5%	67.5%	67.5%	67.5%
XML	29.2%	29.2%	29.3%	29.3%	29.4%	29.5%

#### **Expected Level of PCT Income**

8. PCT fee income is based on the expected level of applications (Chart 1), an estimate of the expected level of page fees, the expected level of Chapter II demands, the expected level of electronic filings (Chart 2) and the expected level of RO/IB filings. WIPO recognizes its income of the PCT System on the publication dates of PCT applications according to the IPSAS standards. The IPSAS-adjusted PCT income forecasts until 2021 is presented below in Chart 3.

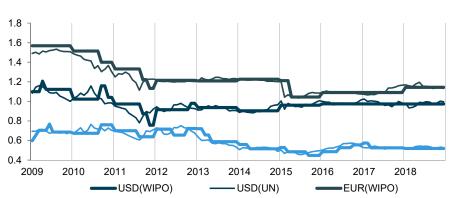


Chart 3. IPSAS-adjusted PCT Income Forecast until 2021

	2016	2017	2018	2019	2020	2021
Income	289.0	303.6	316.3	329.6	340.9	352.0
Growth	3.4%	5.0%	4.2%	4.2%	3.4%	3.2%
Low bound			-4.1	-17.9	-19.4	-20.8
High bound			+4.0	+16.9	+17.3	+17.8

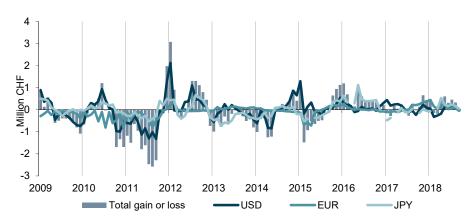
#### **Adjustment by Currency Exchange Rates**

- 9. PCT fees are paid in various currencies. For those paid in "freely convertible" currencies, the amount equals to the "equivalent amount" set by the International Bureau; whereas for "not freely convertible" ones, the receiving Offices convert them into equivalent amount in Swiss franc, Euro or USD (PCT Rule 15). WIPO sets up the equivalent amounts according to the rules prescribed in the Directives of the PCT Assembly: (i) the exchange rates on the first Monday of October is taken as the new WIPO exchange rates for setting the equivalent amounts for the following year; (ii) if for more than four consecutive Fridays the exchange rates are changed by 5 per cent, the Director General of WIPO should initiate consultation with Offices for setting new equivalent amounts which should be effective after two months from their publication.
- 10. Applicants pay an international filing fee according to the equivalent amount on the filing date. However, due to delayed implementation of the equivalent amount, the market exchange rates are likely different from the WIPO rates at the time of payment, resulting in a gain or loss of PCT income. The following graph shows the difference between WIPO exchange rates for setting the "equivalent amount" and the UN operational rates of exchange for the three currencies, namely the USD, Euro and Japanese Yen.



WIPO Exchange Rates vs UN Exchange Rates against CHF

11. The difference between the equivalent amount on the filing date and the amount converted to Swiss franc on the date of payment under UN exchange rates constitutes gain or loss of the PCT revenue. The following graph shows the monthly gain/loss of the PCT income.



#### PCT Income Gain/Loss by Exchange Rates

- 12. In recent years, WIPO recorded both gains and losses due to fluctuations of exchange rates between Swiss francs and other currencies. For example, WIPO gained around 1.1 million Swiss francs in 2017.
- 13. The current PCT schedule of fees is reproduced in the table below.

#### Revised PCT Fee Schedule (as of July 1, 2008)

(in Swiss francs)

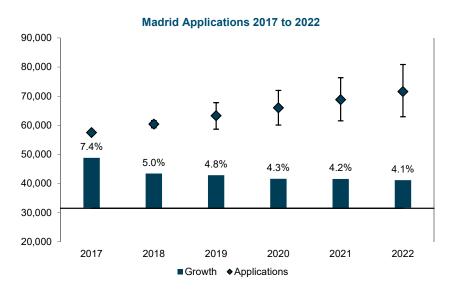
Basic fee	1,330
Fee for pages over 30	15
E-filing fee reduction	-100 (Easy)
	-200 (PDF)
	-300 (XML)
RO/IB transmittal fee	100
Handling fee	200

# Madrid

#### Madrid - Forecast of Demand for International Registrations

14. Chart 4 shows Madrid applications the forecast for the years 2017 to 2022 (based on data at the end of December 2018). The forecast of Madrid applications for the period 2019-2022 is based on multiple models, including autoregressive models and econometric models. The econometric models are based on actual GDP data and GDP forecasts released by the International Monetary Fund (IMF). The results by different models are further combined to control for the uncertainty arising from the correct model specification.

**Chart 4. Madrid Demand for International Registration** 

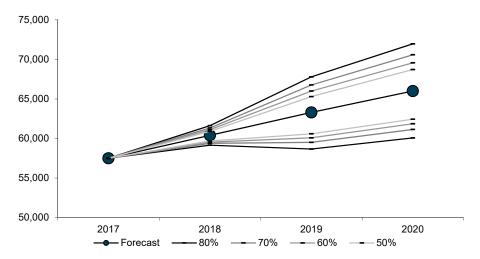


	2017	2018	2019	2020	2021	2022
Applications	57,500	60,400	63,300	66,000	68,800	71,600
Growth	7.4%	5.0%	4.8%	4.3%	4.2%	4.1%
Low bound		-1250	-4,640	-5,930	-7,270	-8,670
High bound		+1,220	+4,490	+5,970	+7,560	+9,270

15. The Madrid applications will likely be within a range with certain probabilities. The following graph and table indicate the probabilistic distribution of applications.

#### **Application Probabilistic Distribution**

#### **Application Scenarios**



#### **Madrid Application Scenarios**

	Probability	Low	Normal	High
2017	80%	57,500	57,500	57,500
2018		59,150	60,400	61,620
2019		58,660	63,300	67,790
2020		60,070	66,000	71,970
2017	70%	57,500	57,500	57,500
2018		59,390	60,400	61,330
2019		59,510	63,300	66,770
2020		61,140	66,000	70,590
2017	60%	57,500	57,500	57,500
2018		59,530	60,400	61,110
2019		60,080	63,300	66,000
2020		61,860	66,000	69,570
2017	50%	57,500	57,500	57,500
2018		59,680	60,400	60,900
2019		60,590	63,300	65,300
2020		62,440	66,000	68,720

#### **Madrid - Forecast of Demand for Renewals**

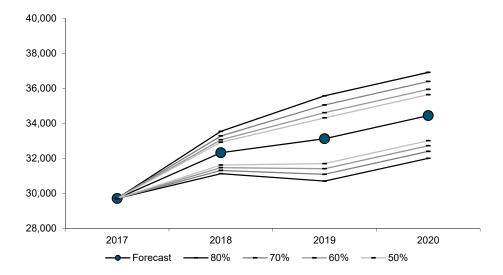
16. Chart 5 shows Madrid renewals for the years 2017 to 2022. Renewals are similarly forecasted based on regression models and the transfer model. Results from different models are then combined.



	2017	2018	2019	2020	2021	2022
Renewal	29,711	32,692	33,547	34,796	36,124	37,460
Growth	1.7%	10.0%	2.6%	3.7%	3.8%	3.7%
Low bound		-980	-2,400	-2,430	-2,450	-2,480
High bound		+920	+2,290	+2,350	+2,400	+2,460

#### **Renewals Probabilistic Distribution**

#### **Renewals Scenarios**



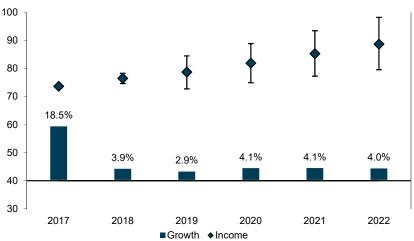
#### **Madrid Renewals Scenarios**

	Probability	Low	Normal	High
2017	80%	29,711	29,711	29,711
2018		31,712	32,692	33,612
2019		31,147	33,547	35,837
2020		32,366	34,796	37,146
2017	70%	29,711	29,711	29,711
2018		31,880	32,692	33,430
2019		31,560	33,547	35,370
2020		32,810	34,796	36,640
2017	60%	29,711	29,711	29,711
2018		32,030	32,692	33,300
2019		31,920	33,547	35,060
2020		33,160	34,796	36,330
2017	50%	29,711	29,711	29,711
2018		32,150	32,692	33,170
2019		32,230	33,547	34,720
2020		33,470	34,796	35,970

#### **Expected Level of Madrid Fee Income**

- 17. Madrid fee income derives from three categories of services offered by WIPO under the Madrid System, namely: (a) the recording of international registrations; (b) the recording of renewals; (c) the recording of subsequent designations and (d) other services, including different modifications and the issuance of extracts.
- 18. WIPO recognizes its income via the Madrid registrations based on publication of those registrations according to the IPSAS standards. Normally the publication happens around two weeks after registration. The income via the Madrid renewals and subsequent designations are recognized on the date of inscription of renewals and subsequent designations. Chart 6 below shows the estimated figures of the IPSAS-adjusted Madrid fee income for the period 2018 to 2022 attributable to each of the above mentioned categories of services. Income estimates are based on the numbers of international registrations and renewals taking possible processing backlogs into account.

Chart 6. Expected Level of Madrid Fee Income, by Source

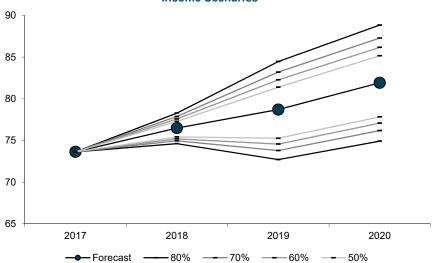


**IPSAS-Adjusted Madrid Income Forecast until 2022** 

	2017	2018	2019	2020	2021	2022
Basic fee	41.1	41.2	42.4	44.2	46.1	48.1
Renewal fee	19.4	21.3	21.9	22.7	23.6	24.5
Subsequent designation						
fee	5.6	5.9	6.0	6.2	6.4	6.6
Others	7.6	8.1	8.5	8.8	9.2	9.5
Total Income	73.6	76.5	78.7	81.9	85.3	88.7
Growth	18.5%	3.9%	2.9%	4.1%	4.1%	4.0%
Low bound		-1.9	-6.0	-7.0	-8.0	-9.1
High bound		+1.8	+5.8	+6.9	+8.2	+9.5

#### **Income Probabilistic Distribution**





# **Madrid Income Scenarios**

	Probability	Low	Normal	High
2017	80%	73.6	73.6	73.6
2018		74.6	76.5	78.3
2019		72.7	78.7	84.5
2020		74.9	81.9	88.8
2017	70%	73.6	73.6	73.6
2018		75.0	76.5	77.9
2019		73.8	78.7	83.2
2020		76.2	81.9	87.3
2017	60%	73.6	73.6	73.6
2018		75.2	76.5	77.6
2019		74.6	78.7	82.3
2020		77.1	81.9	86.2
2017	50%	73.6	73.6	73.6
2018		75.4	76.5	77.3
2019		75.3	78.7	81.4
2020		77.8	81.9	85.2

19. The table below provides information on the actual and expected numbers of registrations and renewals for the period 2018 to 2021 and on the actual and expected evolution of the average fee during that period. The average fee is calculated as the total Madrid fee income divided by the total number of registrations and renewals in any given year.

#### Madrid Total Fee Income and Average Fee

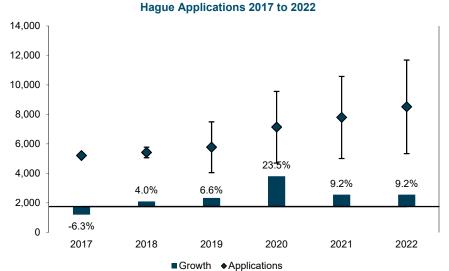
	2016	2017	2018	2019	2020	2021
Madrid registrations	44,726	56,267	59,200	61,200	63,900	66,800
Madrid renewals	29,218	32,692	33,547	34,796	36,124	37,460
Registration + renewal	73,944	88,959	92,747	95,996	100,024	104,260
Madrid income (million CHF)	60.2	76.5	78.7	81.9	85.3	88.7
Average fee (CHF)	815	860	849	853	853	850

# The Hague

#### The Hague - Forecast of Demand for International Registrations

20.Chart 7 shows the Hague applications for the years 2017 to 2022 (based on data at the end of December 2018). The forecast of Hague applications is based on multiple models, including autoregressive models and econometric models. The econometric models are based on actual GDP data and GDP forecasts released by the International Monetary Fund. The results by different models are further combined to control for the uncertainty arising from the correct model specification.

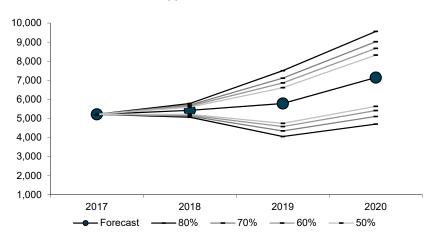
**Chart 7. The Hague Applications** 



	2017	2018	2019	2020	2021	2022
Applications	5,213	5,420	5,780	7,140	7,800	8,520
Growth	-6.3%	4.0%	6.6%	23.5%	9.2%	9.2%
Low bound		-360	-1,730	-2,440	-2,790	-3,180
High bound		+360	+1,720	+2,420	+2,780	+3,170

#### **Application Probabilistic Distribution**

#### **Application Scenarios**



The Hague Application Scenarios

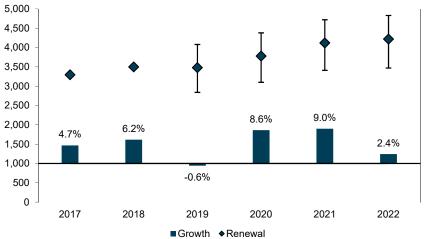
	Probability	Low	Normal	High
2017	80%	5,213	5,213	5,213
2018		5,060	5,420	5,780
2019		4,050	5,780	7,500
2020		4,700	7,140	9,560
2017	70%	5,213	5,213	5,213
2018		5,120	5,420	5,700
2019		4,340	5,780	7,110
2020		5,100	7,140	9,020
2017	60%	5,213	5,213	5,213
2018		5,170	5,420	5,650
2019		4,570	5,780	6,860
2020		5,410	7,140	8,670
2017	50%	5,213	5,213	5,213
2018		5,210	5,420	5,590
2019		4,740	5,780	6,610
2020		5,630	7,140	8,320

#### The Hague - Forecast of Demand for Renewals

21. Different regression models are employed to forecast registration renewals. In addition to autoregressive models, use is made of the relationship between renewals and registrations with five year lags as well as past renewals with five year lags, since the registrations and renewals five years ago should contribute to the total renewals in the current year.

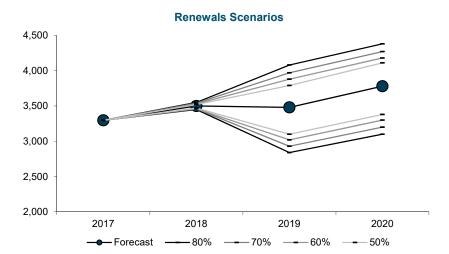
Chart 8. The Hague Renewals





	2017	2018	2019	2020	2021	2022
Renewal	3,297	3,500	3,480	3,780	4,120	4,220
Growth	4.7%	6.2%	-0.6%	8.6%	9.0%	2.4%
Low bound		-50	-640	-680	-710	-750
High bound		+50	+600	+600	+600	+610

#### **Renewal Probabilistic Distribution**



**The Hague Renewals Scenarios** 

	Probability	Low	Normal	High
2017	80%	3,297	3,297	3,297
2018		3,450	3,500	3,550
2019		2,840	3,480	4,080
2020		3,100	3,780	4,380
2017	70%	3,297	3,297	3,297
2018		3,460	3,500	3,540
2019		2,930	3,480	3,970
2020		3,200	3,780	4,270
2017	60%	3,297	3,297	3,297
2018		3,460	3,500	3,530
2019		3,020	3,480	3,880
2020		3,300	3,780	4,180
2017	50%	3,297	3,297	3,297
2018		3,470	3,500	3,520
2019		3,100	3,480	3,790
2020		3,380	3,780	4,110

#### **Expected Level of Hague Income**

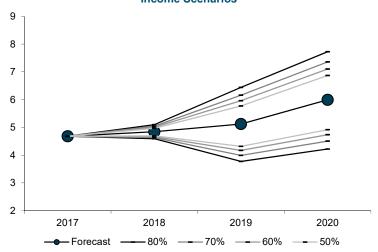
22. The income generated by the Hague System is calculated based on the current fee schedule. The main components of this schedule are the basic fee and renewal fees. These two parts cover about 90 per cent of the income. Other fees are grouped as "Others".

Chart 9. Expected Level of The Hague Fee Income, by Source



	2017	2018	2019	2020	2021	2022
Basic fee	3.2	3.3	3.5	4.2	4.5	4.9
Renewal fee	0.8	0.9	0.9	1.0	1.0	1.1
Others	0.7	0.7	0.7	0.9	0.9	1.0
Total Income	4.7	4.8	5.1	6.0	6.5	6.9
Growth	-3.7%	3.5%	5.7%	17.0%	8.2%	7.1%
Low bound		-0.3	-1.3	-1.8	-2.0	-2.2
High bound		+0.3	+1.3	+1.7	+2.0	+2.2

# Income Probabilistic Distribution Income Scenarios



The Hague Income Scenarios

	Probability	Low	Normal	High
2017	80%	4.7	4.7	4.7
2018		4.6	4.8	5.1
2019		3.8	5.1	6.4
2020		4.2	6.0	7.7
2017	70%	4.7	4.7	4.7
2018		4.6	4.8	5.0
2019		4.0	5.1	6.2
2020		4.5	6.0	7.4
2017	60%	4.7	4.7	4.7
2018		4.7	4.8	5.0
2019		4.2	5.1	6.0
2020		4.7	6.0	7.1
2017	50%	4.7	4.7	4.7
2018		4.7	4.8	5.0
2019		4.3	5.1	5.8
2020		4.9	6.0	6.9

23. Income estimates for 2018 to 2021 in the table below are based on the expected numbers of international registrations and renewals. It should be noted that the income estimates given below are based on the assumption that no changes to the schedule of fees payable to the International Bureau under the Hague system will take place in the forthcoming years.

The Hague Total Fee Income and Average Fee

	2016	2017	2018	2019	2020	2021
Hague registrations	5,233	5,041	5,131	5,381	5,724	6,106
Hague renewals	3,150	3,500	3,480	3,780	4,120	4,220
Registration + renewal	8,383	8,541	8,611	9,161	9,844	10,326
Hague income (million CHF)	4.9	4.8	5.1	6.0	6.5	6.9
Average fee (CHF)	580	567	595	654	659	673

Note: The Hague income estimates are pre-IPSAS adjustments

# ANNEX V Indicators for the International Registration Systems

# **Indicators of the PCT System**

Performance Indicators for the Expected Result "Improved Productivity and Service Quality of PCT Operations"

#### **General**

As background for the performance indicators for the expected result "improved productivity and service quality of PCT operations", the evolution of the following factors need to be considered:

- The PCT workloads;
- The language distribution of those workloads;
- The number of staff assigned to process those workloads; and
- The level of automation.

#### **Workloads**

The workloads are tracked on the basis of the yearly number of record copies received by the International Bureau (IB).<sup>61</sup>

#### Annual grow th rates (in %) 300,000 4.6% 3 2% 250,000 7.4% Record Copies received 7.5% -0.3% 3.3% 8.9% 200,000 10.9% 2.3% -8.7% 150,000 100,000 50,000 0 2009 2010 2011 2016 2017 2018 Year of Receipt at the International Bureau ■ Paper and Electronic Filings (EASY) ■ Fully Electronic Filings

#### **Evolution of Record Copies by Medium of Filing**

Source: WIPO Statistics Database, March 2019

Note: 2018 data may be incomplete.

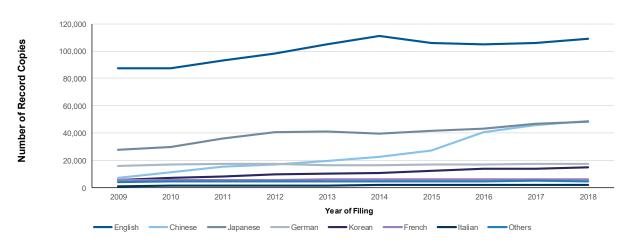
- The IB received about 252,000 record copies in 2018, representing an increase of 4.6 per cent compared to the previous year.
- In 2018, the share of fully electronic filing methods continued to increase and represented 97 per cent of total filings.

<sup>&</sup>lt;sup>61</sup> A record copy is a PCT application transmitted to the International Bureau (IB) by a receiving Office after its filing at, and its processing by, that Office. Because record copies are only received at the IB after processing at a receiving Office, the figures are strongly influenced by processing times at these Offices. For this reason, trends in the receipt of record copies, while valid indicators of IB workloads, do not exactly match trends in the filing of PCT applications.

#### **Language Distribution**

One fundamental development driving change in the IB is the increasing language diversity of filings, resulting, in particular, from continued increased usage of the PCT System in East Asian countries.

Languages of Filing (all languages)

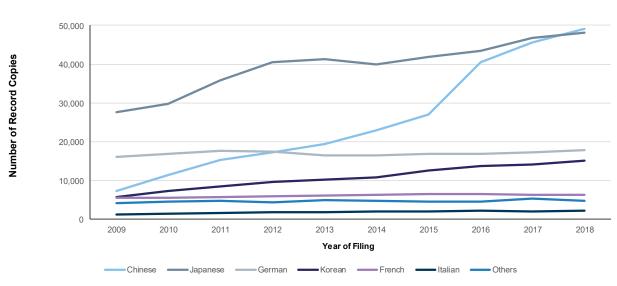


Source: WIPO Statistics Database, March 2019

Note: 2018 data may be incomplete

English accounts for the largest proportion of filings with 43.1 per cent of total filings in 2018. The shares of Asian languages have increased over the past decade. The combined share of the PCT applications filed in Japanese, Chinese and Korean increased from 29.5 per cent in 2010 to 44.6 per cent in 2018. Zooming in on languages other than English provides the following picture:

Languages of Filing (all languages except English)



Source: WIPO Statistics Database, March 2019

Note: 2018 data may be incomplete

The sharp increase of applications filed in Asian languages in the recent years put a considerable strain on the IB due to the limited number of staff resources able to work in these languages. Mitigation of this issue is automation of certain tasks and recruitment of staff able to work in these languages.

#### **Staff**

Number of Personnel

260

240

2009

The chart below shows the number of PCT Operations staff since 2009, in Full Time Staff Equivalent (FTSE-total number of full-time staff plus the full-time equivalent of part-time staff). The number of personnel in PCT Operations further decreased in 2018.

**Number of Personnel in PCT Operations** 

# 380 367 360 340 320 318 315 315 306 302 296 284 282 281

Source: PCT Services Department, January 2019

Note: Personnel is counted in full time equivalent from December lists of staff.

2012

2011

# **Unit Cost of Processing an Application**

2010

The IB's efficiency in processing PCT applications can be measured by the unit cost, defined as the average cost of producing one unit of output. The total cost of production comprises expenditure relating exclusively to the PCT System and expenditure of activities supporting the System. The expenditure relating exclusively to the PCT System includes those of Program 5 (the PCT System).

2013

Year

2014

2015

2016

2017

2018

Expenditure of activities supporting the PCT System comprises the expenditure of the following services: conference and language services, construction, executive management, finance and budget, general support services, human resources management, internal oversight, IT and safety and security. A small proportion of these expenses (cost of server hosting at UNICC, estimated cost of the authentic publication source of PCT applications (PATENTSCOPE) and share of cost of the Income Section in Finance) are directly attributed to the PCT System whereas the remaining of such expenses attributable to the PCT System are calculated based on headcount (including fixed term staff, temporary staff, fellows and agency workers).

The methodology to compute the unit cost was revised in 2013 in order to align it with other WIPO unit cost calculations and to better capture a fast changing environment. For example, the old method, which was designed in 2007, included a cost of storage (over 30 years) in warehouses, whereas paper filings (including PCT EASY filings) accounted for less than 10 per cent of filings in 2013. The 2012 PCT unit cost has been calculated using both methods. The 2012 unit cost amounted to 680 Swiss francs using the old method and to 712 Swiss francs using the new method. The 32 Swiss francs difference is due to the new method for allocating indirect costs.

In line with the Organization's ongoing efforts to contain personnel cost and move towards a more flexible and agile workforce, the calculation of the unit cost for 2018 has been further refined by including personnel under contractual services to the examination headcount, where applicable. In the case of the PCT, this refinement only has a minor impact on the PCT unit cost for 2018.

Formally, unit cost is defined as: Unit cost =  $\frac{\text{Total cost of production}}{\text{Number of publications}}$ 

The graphs below depict the evolution of the unit cost of processing from 2004 to 2012 using the old method and from 2012 to 2016 using the new method, including a breakdown of the contribution of direct and indirect costs.

#### **Unit Cost of Processing a Published PCT Application**

#### **Old Method** Total processing costs (CHF) 1.042 Cost of Processing (CHF)

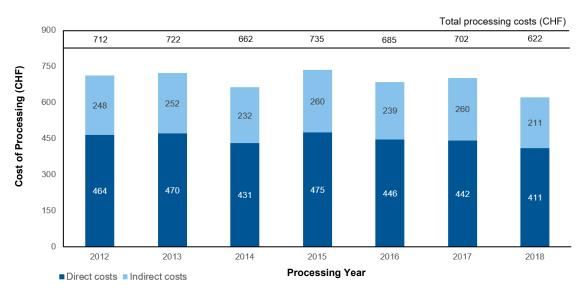
Source: WIPO Statistics Database, March 2013

■ Direct costs ■ Indirect costs

Note: The average cost of published PCT application is an estimation which is calculated by dividing the total processing cost by the number of published PCT applications. Historical data have been revised and may differ from previous reported data.

#### **New Method**

Processing Year



Source: WIPO Statistics Database, March 2019

Note: The average cost of processing a published PCT application is an estimation, which is calculated by dividing the total processing cost by the number of published PCT applications. Historical data have been revised.

 The average cost of processing a published PCT application was 622 Swiss francs in 2018, representing a decrease of 11.4 per cent compared to 2017. This decrease was due to a 5.9 per cent decrease of total costs combined with an increase of 6.2 per cent of published applications.

# **Productivity of Formalities Examination**

The definition of staff productivity is output (i.e. the number of PCT publications) divided by the number of staff for formalities examination.

#### 1,600 1.430 1.380 1,400 **Publications per Personnel** 1,231 1,179 1,168 1,200 1,003 928 1,000 840 782 730 800 600 400 200 0 2009 2010 2011 2012 2013 2014 2015 2016 2017 2018

#### **Productivity of Formality Examination**

Source: PCT Services Department and WIPO Statistics Database, January 2019 Note: Personnel is counted in full time equivalent from December lists of staff.

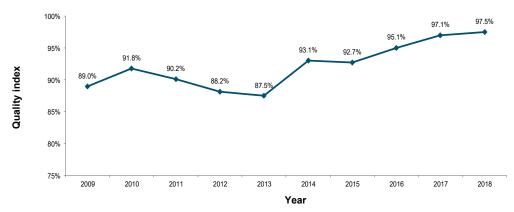
- Productivity of formalities examination increases over time, mainly due to automation, which
  permits the processing of much larger workloads with less or equal staff.
- In 2018, the productivity of formalities examination increased by 3.6 per cent compared to 2017.

Year

# **Aggregate Quality of Formalities Examination**

In order to measure the quality of the work performed by the IB in a simple and comprehensive manner, the IB has developed an aggregate quality index, calculated as the average of four lead quality indicators. Three of these indicators are based on the timeliness of key transactions: acknowledgement of receipt of the PCT application, publication and republication. The fourth indicator reflects errors made during the processing of PCT applications.

# Quality Index of Formalities Examination



Source: WIPO Statistics Database, March 2019

 The overall quality, as measured by the aggregate index, improved markedly from an average of 89 per cent in 2009 to 97.5 per cent in 2018.

#### **Timeliness of Formalities Examination**

This indicator reflects in more detail one of the components of the aggregate quality indicator, namely the time required by the IB to issue Form 301. This form is issued after the formality examination of the application has been completed. Applicants appreciate receiving this form as soon as possible because it acknowledges receipt of the application at the IB and allow them to know whether their application has any formal defects.

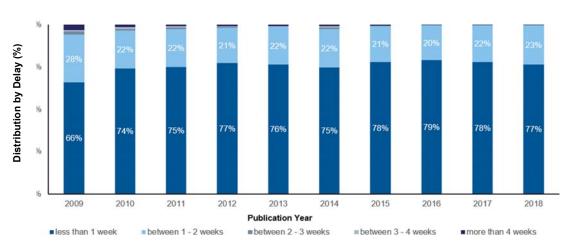
#### 00% Distribution by Delay (%) 75% 50% 66% 25% 0% 2009 2010 2011 2012 2013 2014 2015 2016 2017 2018 Year of Receipt of the Record Copy ■less than 1 week between 1 - 2 weeks ■ between 2 - 3 weeks ■ between 3 - 4 weeks more than 4 weeks

**Timeliness of Formality Examination** 

Source: WIPO Statistics Database, March 2019

#### **Timeliness of Publication**

This indicator reflects in more detail one of the components of the aggregate quality indicator, namely, the time required by the IB to publish the application. Article 21 (2) (a) of the PCT states that the "... international publication of the international application shall be effected promptly after the expiration of 18 months from the priority date of that application."

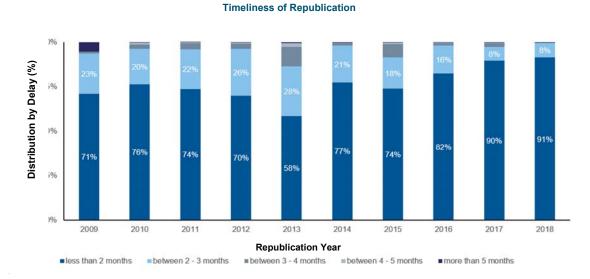


Timeliness of Publication

Source: WIPO Statistics Database, March 2019

#### **Timeliness of Republication**

This indicator reflects in more detail one of the components of the aggregate quality indicator, namely the time required by the IB to republish the application with the international search report (ISR). Due to delays in the communication of ISRs by International Searching Authorities (ISAs), a number of international applications are published without the ISR. When the ISR becomes available, the international application needs to be republished with the ISR as soon as possible, so as to complete the international publication.



Source: WIPO Statistics Database, March 2019

# **Quality of Translation**

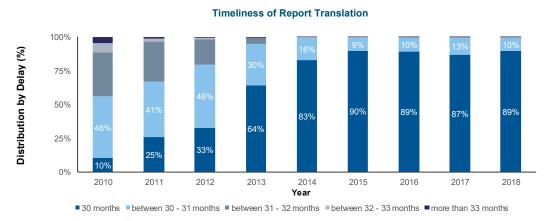
Statistically calculated numbers of documents are selected at random from translations of abstracts and patentability reports prepared under the responsibility of the IB for quality control. The evaluation determines whether a translation is "acceptable" or "not acceptable". This indicator aggregates the results of such quality control performed by the IB across all language combinations and document types. Relationships with any agencies that consistently have less than 80 per cent of their translations deemed "acceptable" are discontinued. Translation quality in 2018 remained stable compared to the previous year.



Source: PCT Services Department, February 2019

#### **Timeliness of Report Translation**

This indicator provides information on the timeliness with which patentability report translations are made available by the IB to applicants and Offices. The share of patentability report translations delivered at 30 months from the priority date of the international application has steadily increased between 2010 and 2015, and has stabilized since 2015. In 2018, 89 per cent of patentability report translations were delivered at 30 months, while 99 per cent were delivered by 31 months.



Source: PCT Services Department, February 2019

# **Quality of Software Development**

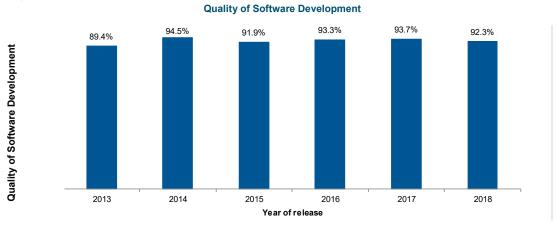
The quality of software development (QSD) indicator provides a measure of the quality of major software releases for eDossier and ePCT projects. The QSD reflects the share of the time spent delivering new functionality in the release (i.e. work) out of the total time spent (i.e. work + rework). Rework is the time spent correcting defective work that was detected in the production environment.

Under this approach, development outputs that contain low levels of rework are deemed high quality as it reflects the extent of value added to the product through the delivery of new features.

The QSD is defined as:

Quality of software development = 
$$\frac{\text{Work}}{\text{Work+Rework}} * 100$$

In 2017, the quality of major releases, as defined by the QSD, was 93.7 per cent. In 2018, there was a slight decrease to 92.3 per cent.



#### Source: PCT Services Department, February 2019

#### **Information Systems Service Levels**

The "information systems service levels (ISSL)" performance indicator reflects the performance of the service provided by the PCT information systems service to users, based on its ability to meet agreed targets. This composite indicator is calculated using the average of five target-based performance indicators<sup>62</sup>. Each indicator

<sup>&</sup>lt;sup>62</sup> Following an independent review of PCTIS performance metrics, its definition slightly changed from the one described in the Program and Budget 2014/15

is expressed as the percentage of the target actually attained. The overall service level increased in 2018, with 97.6 per cent of services meeting the target performance levels, compared to 97.1 per cent in previous year.

**Information Systems Service Levels** 

Performance Indicator	Target	Conditions	Results					
Short description	•		2013	2014	2015	2016	2017	2018
Incident resolution time  Working time (7am-7pm on WIPO working days) between a ticket being created and resolved.	Severity 1: 4 hours Severity 2: 2 days Severity 3: 5 days Severity 4: 10 days	Production and Support tickets resolved by the support team	85.5%	87.6%	93.6%	96.9%	95.0%	97.2%
Document load time elapsed time between receipt of document at IB and its availability in eDossier	8 hours	Documents loaded by a semi or fully automated process	80.0%	88.2%	89.5%	88.9%	90.8%	91.8%
Batch job processing success rate	100%	Batch jobs to be completed successfully by the close of business on the scheduled date	99.6%	99.5%	99.6%	99.6%	99.5%	99.2%
eDossier system availability	99%	7am-7pm on working days	100.0%	100.0%	100.0%	100.0%	100.0%	100.0%
ePCT system availability	99%	24 hours	100.0%	100.0%	100.0%	100.0%	100.0%	100.0%
Information systems service levels ( Average of the above indicators	ISSL)		93.0%	95.1%	96.5%	97.1%	97.1%	97.6%

Source: PCT Services Department, February 2019

# Receiving Office at the International Bureau (RO/IB)

# **Filings**

This table presents PCT filings by the top 10 receiving Offices over the past five years to 2018. In principle, a PCT application is filed at the national patent office of the applicant's home country or at a regional patent office acting for the applicant's home jurisdiction. The IB is a competent receiving Office (RO/IB) for applicants from all PCT contracting States. The evolution of the filings at the RO/IB, its ranking in terms of the number of filings among other receiving Offices, as well as its market share can be observed in this table.

PCT applications received by the top 10 receiving Offices

		2018 Share	Changed				
Receiving Offices	2014	2015	2016	2017	2018	(%)	Compared to 2017 (%)
United States of America	61,973	57,589	56,679	56,297	55,330	21.9	-1.7
China	27,088	31,045	44,462	50,655	55,211	21.8	9.0
Japan	41,292	43,097	44,495	47,425	48,630	19.2	2.5
European Patent Office	32,905	34,158	35,286	36,619	37,975	15.0	3.7
Republic of Korea	13,137	14,592	15,595	15,790	17,002	6.7	7.7
International Bureau	10,540	10,329	10,022	10,202	12,259	4.8	20.2
United Kingdom	4,241	4,100	4,008	3,933	3,887	1.5	-1.2
France	3,508	3,515	3,606	3,804	3,555	1.4	-6.5
Canada	2,174	1,988	1,859	1,875	1,914	0.8	2.1
Australia	1,622	1,615	1,703	1,752	1,675	0.7	-4.4
All others	15,850	15,202	15,192	15,159	15,562	6.2	2.7
Total	214,330	217,230	232,907	243,511	253,000	100.0	3.9

Source: WIPO Statistics Database, March 2019

Note: 2018 data are estimated

# **Timeliness of Notification of International Filing Date**

This indicator reflects the time required by the RO/IB to issue Form 105. This form is issued after the international filing date has been accorded. Applicants appreciate receiving this form as soon as possible, because an international application has the effect of a regular national application in each designated State as of the international filing date, which date shall be considered to be the actual filing date in each designated State.

#### 100% Distribution by Delay (%) 75% 50% 25% 0% 2009 2010 2011 2012 2013 2014 2015 2016 2017 2018

Year of receipt at RO/IB

between 3 - 4 weeks

more than 4 weeks

**Timeliness of Notification of International Filing Date** 

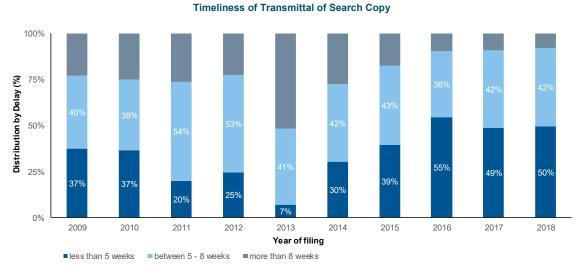
Source: WIPO Statistics Database, March 2019

between 1 - 2 weeks

# **Timeliness of Transmittal of Search Copy**

This indicator reflects the time required by the RO/IB to transmit the search copies to the ISAs. The search copy is to be transmitted promptly after payment of the search fee, so that the ISA can establish the ISR within the deadlines stipulated by the PCT regulatory framework. Delays in paying the fee will delay the transmission of the search copies to the ISAs and therefore negatively impact upon the ability of ISAs to meet these deadlines.

■ between 2 - 3 weeks



Source: WIPO Statistics Database, March 2019

# **Indicators of Madrid Operations**

Performance Indicators for the Expected Result "Improved Productivity and Service Quality of Madrid Operations"

#### General

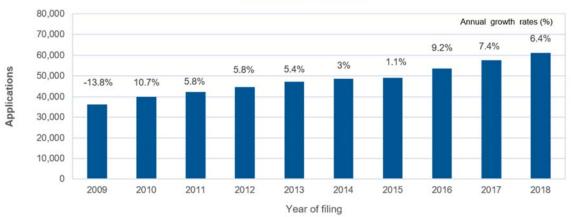
When assessing performance indicators to determine the expected result "improved productivity and service quality of Madrid operations", the following factors should be considered:

- · Madrid workload;
- · Composition of the workload;
- Number of staff assigned to process the workload;
- Level of automation; and,
- · Total cost of production.

# **Incoming Documents**

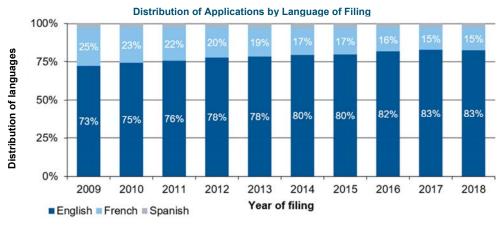
The International Bureau (IB) receives six different categories of documents, namely international applications, renewals, subsequent designations, modifications, decisions and corrections. The latest trend for the number of documents received by the IB in relation to each of these categories is presented below. With respect to international applications, additional information, such as the average number of classes and average length of the application, is also provided. For technical reasons, some indicators show data based on processed rather than incoming documents. Backlogs in processing may therefore affect some indicators. Moreover, in 2016, the IB changed its methodology for determining the date of receipt of international applications, by using the filing date of an international application at the Office of origin rather than the date of receipt of an international application by the IB.

#### International Applications



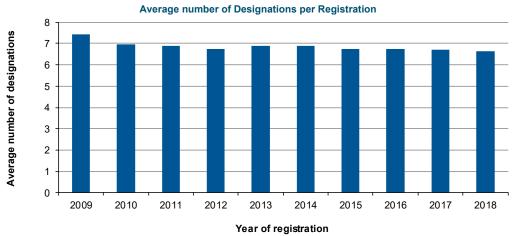
Source: WIPO IP Statistics Database, April 2019. Note: Data are provided based on the date of filing at the Office of origin.

- In 2018, an estimated 61,200 applications were filed, representing an increase of 6.4 per cent compared to 2017.
- The numbers of applications filed have increased continuously since 2010.



Source: WIPO IP Statistics Database, April 2019.

 In 2018, 83 per cent of all applications were filed in English. This share has remained stable compared to 2017.



Source: WIPO IP Statistics Database, April 2019.

 An average 6.6 designations were made in applications registered in 2018. This average tended to decrease since 2009.

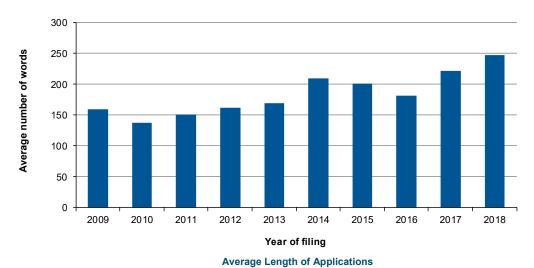


Source: WIPO IP Statistics Database, April 2019.

 The average number of classes specified in registrations (2.4 classes) has decreased slightly compared to 2017.

# **Average Length of Applications**

The length of an application is determined by the total number of words used by applicants in (a) the description of the mark, (b) the list of goods and services and (c) any accompanying limitations. To make the application available in all three Madrid System languages, these three elements are translated by the IB into English, French or Spanish, depending on the original language of the application.



Note: data on the average length of application were revised compared to previous reporting.

Source: WIPO IP Statistics Database, April 2019.

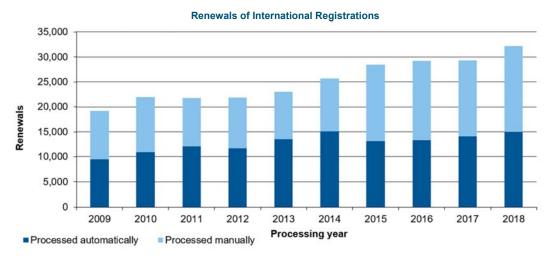
• The average length of applications increased from 221 words in 2017 to 247 in 2018, representing an increase of 12 per cent.



Distribution of Regular and Irregular Applications

Source: Madrid Registry, April 2019.

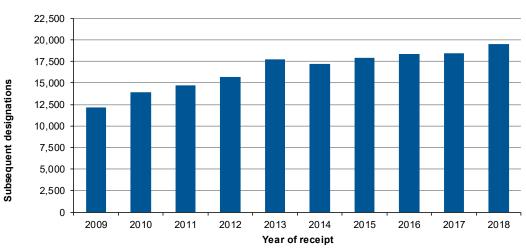
• The share of regular applications has remained relatively stable since 2015.



Source: Madrid Registry, April 2019.

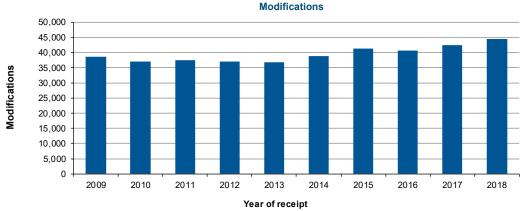
In 2018, the IB received 32,162 renewals, up 9.5 per cent from 2017.

#### **Requests for Subsequent Designations**



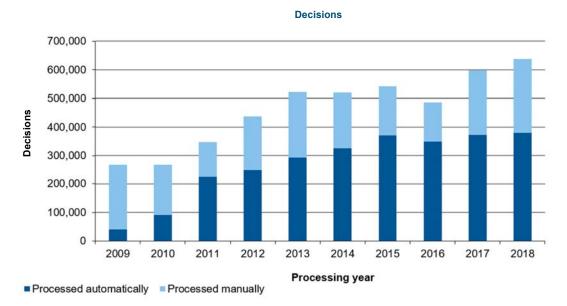
Source: WIPO IP Statistics Database, April 2019.

• In 2018, the IB received 19,551 requests for subsequent designations, up 6.2 per cent from 2017.



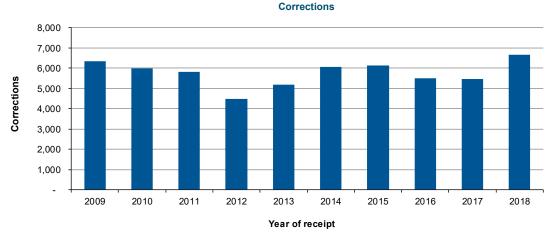
Source: Madrid Registry, April 2019.

In 2018, the IB received 44,336 requests for modification, up 4.4 per cent from 2017.



Source: Madrid Registry, April 2019.

- In 2018, the number of decisions processed by the IB increased by 6.7 per cent compared to 2017, totaling 637,500. Between 2010 and 2015, the number of decisions processed sharply increased followed by a decrease of 10 per cent in 2016. This was due to a temporary slowdown in operations following the deployment of the MIRIS IT system in 2016.
- In 2018, the proportion of decisions processed automatically amounted to 59 per cent, a 2.9
  percentage points decrease compared to 2017.



Source: Madrid Registry, April 2019.

 In 2018, the IB received 6,667 requests for corrections, representing an increase of 22 per cent compared to 2017.

#### **Total Processed Workload**

- The total processed workload represents the weighted total number of documents processed by the IB, including applications, renewals, subsequent designations, modifications, decisions and corrections.
- As the processing of each type of document do not require an equal amount of resources, they are
  each weighted differently. According to the current weighting, during the time required to process one
  international application, a full time equivalent (FTE) examiner can process 1.6 renewals, 1.8
  subsequent designations, 1.8 modifications or 10 decisions. Similarly, for documents processed
  automatically, one IT systems support FTE is required to process 17 documents.

Volume

180,000 160,000 140,000 120,000

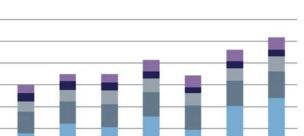
100,000 80,000 60,000 40,000 20,000

2009

2010

2011

Source: Madrid Registry and WIPO IP Statistics Database, April 2019.



2015

2016

2017

2018

#### **Total Processed Workload**

Processing year

■ Registrations ■ Decision ■ Modification ■ Correction ■ Subsequent designation ■ Renewal

2012

In 2018, the total processed workload sharply increased by 7.7 per cent compared to 2017.
 Applications, decisions and modifications represented nearly 81 per cent of the total processed workload.

2013

2014

 The 10 per cent decrease observed in 2016 was primarily attributable to the initial instability of the new IT system (MIRIS), which resulted in a backlog of pending documents.

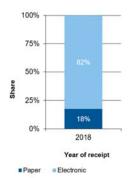
# **Medium of Transmission of Incoming Documents**

Prior to 2017, documents received in PDF format were recorded in the operational database as
documents received electronically. From 2018, these documents are recorded as transmitted on paper.

# 100% 75% 47% 61% 65% 67% 66% 79% 87% 89% 25% 53% 39% 35% 33% 34% 21% 13% 11% 2009 2010 2011 2012 2013 2014 2015 2016 2017

Year of receipt

Distribution of incoming documents by medium of transmission



Source: Madrid Registry, April 2019.

• In 2018, about 82 per cent of all incoming documents were transmitted electronically to the IB.

# **Processing**

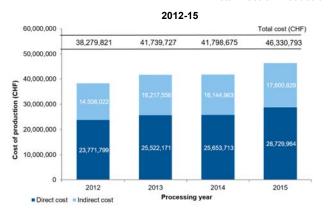
#### **Total Cost of Production:**

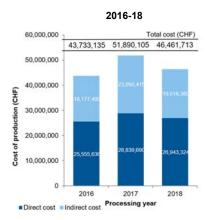
- The total cost of production comprises expenditure relating exclusively to the Madrid System and expenditure of activities supporting the System.
- For data prior to 2016, the expenditure relating exclusively to the Madrid System represented about 96 per cent of the expenditures of Program 6. From 2016, expenditures of the Madrid System that relate to supporting the Hague and Lisbon Systems are excluded from the calculation. Before the 2016/17

biennium, the expenditure for translation and IT developments in relation to the Hague and Lisbon Systems could not be distinguished from the overall expenditure of Program 6. Because of this refinement in the calculation, 2016 and onwards data is not comparable with previous years and is therefore presented in a different graphical view.

Expenditure of activities supporting the Madrid System comprises the expenditure of the following general services: conference and language services, construction, executive management, finance and budget, general support services, human resources management, internal oversight, IT and safety and security. A small proportion of these expenses (cost of server hosting at UNICC and share of cost of the Income Section in Finance) are directly attributed to the Madrid System whereas the remaining such expenses attributable to the Madrid System are calculated based on headcount. For data prior to 2016, headcount included fixed term staff, temporary staff and fellows. From 2016, agency workers are added to the headcount. This change in methodology has been applied to the total cost of production for 2016 and 2017, explaining that these amounts have been revised compared to the previously reported data.

#### **Total Cost of Production**





Source: Program Performance and Budget Division, April 2019.

- The total cost of production was estimated at 46.5 million Swiss francs in 2018.
- In 2018, the direct costs accounted for 58 per cent of total costs.

#### Unit cost:

- The IB's efficiency in processing transactions can be measured by the unit cost, defined as the average cost of producing one unit of output.
- As the IB registers new applications and maintains existing registrations, it is relevant to have a unit of output which includes a set of transactions. Two unit cost indicators are presented below using two different units of output.
- As part of the IB's efforts to continuously refine its approach to calculating unit costs, the methodology has been revised in 2016 to reflect more accurately the cost of processing Madrid workloads at the IB.
- The methodology for calculating direct and indirect Madrid costs has been aligned with the methodologies for calculating PCT and the Hague unit costs.
- The weighted system described in Section II, was introduced to better approximate the actual work required to process the six categories of documents, taking into account that some of these documents are more labor-intensive than others. 63
- The unit cost per new/renewed international registration was redefined to include only new international registrations and renewals. The rationale for removing subsequent designations as a component of this unit cost is a sharper focus on the core Madrid outputs, namely the international registration and its renewal. All other Madrid transactions (subsequent designations, modifications, decisions and corrections) can be considered secondary to these two core transactions. Furthermore. it is difficult to justify including one of these secondary transactions as a component of this unit cost, while excluding the others.

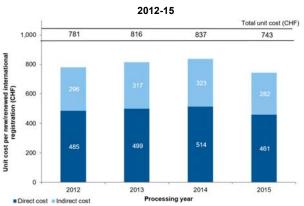
<sup>63</sup> See "Total processed workload" above.

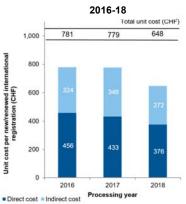
- The second unit cost is based strictly on the number of documents inscribed in the register, irrespective of the varying levels of resources required to process them.
- The headcount count calculation used to estimate the indirect costs include personnel working as fix terms, short terms, fellows and agency workers.

# **Unit Cost per New/Renewed International Registration**

- New international registrations consist of applications that are registered within a given year, and
  renewed international registrations consist of existing registrations that are renewed within a given
  year. Combined, these two types of transactions reflect the core business of the IB.
- As the processing of these two types of transactions do not require equal resources, they are each
  weighted differently.<sup>64</sup> The unit cost is calculated by dividing the total cost of production by the number
  of new/renewed international registrations.

# Unit Cost per New/Renewed International Registration





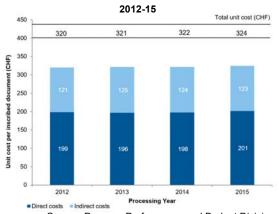
Source: Program Performance and Budget Division and WIPO IP Statistics Database, April 2019.

• The average cost of processing a new/renewed international registration was 648 Swiss francs in 2018.

# **Unit Cost per Document Inscribed in the Register**

• The documents inscribed in the register correspond to the total volume of workload (see "Total volume of workload" above).

Unit Cost per Document Inscribed in the Register





Source: Program Performance and Budget Division, Madrid Registry and WIPO IP Statistics Database, April 2019.

• The average cost of inscribing a document was 284 Swiss francs in 2018.

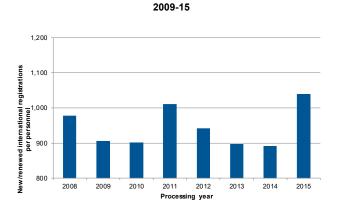
207

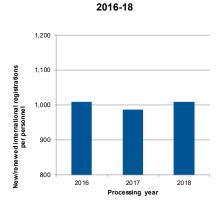
<sup>&</sup>lt;sup>64</sup> See "Total processed workload" above.

#### **Productivity of Examination**

• The definition of examination productivity is the number of new/renewed international registrations processed by examiners, divided by the number of personnel involved in examination. For data prior to 2016, the number of personnel includes fellows, interns and external contractors. From 2016, the number of personnel working as fix terms, short terms, fellows and agency workers. This change in methodology has been applied to the productivity of examination for 2016 and 2017, explaining that numbers have been revised compared to the previously reported data.

#### **Productivity of Examination**



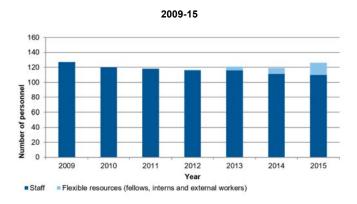


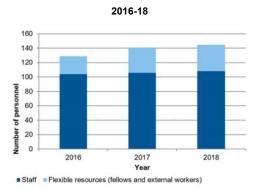
Source: Program Performance and Budget Division, April 2019.

In 2018, the productivity of examination increased by 2 per cent compared to 2017.

#### **Personnel**

#### Number of Personnel





Note: The ability to distinguish the personnel of the Lisbon Registry was only feasible with the 2014/15 biennium. For the years prior to 2014, the personnel of the Lisbon System are included in the overall number of personnel of the Madrid System. For data prior to 2016, agency workers in the Document Processing Unit are not covered by the methodology. From 2016, the methodology exclude interns and include all agency workers. This change in methodology has been applied to the number of personnel for 2016 and 2017, explaining that these numbers have been revised compared to the previously reported data.

Source: Program Performance and Budget Division, April 2019.

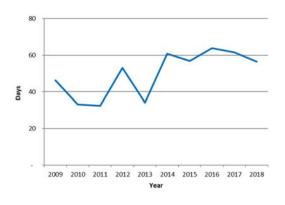
 The number of staff increased from 104 in 2016 to 108 in 2017, while the number of flexible resources remained stable.

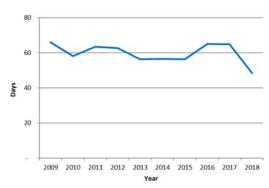
# **Pendency**

The average pendency for each of the six transactions performed by the IB is shown below. The
pendency is calculated from the date a document is received to the date it is inscribed.

#### **Average Pendency of Applications**

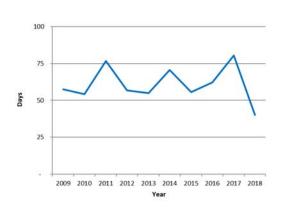
#### Average pendency of renewals

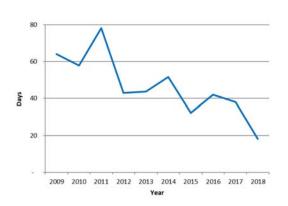




#### **Average Pendency of Modifications**

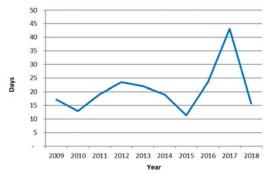
**Average Pendency of Subsequent Designations** 

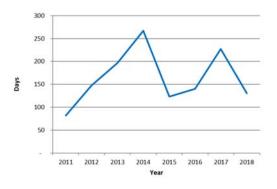




#### **Average Pendency of Decisions**

#### **Average Pendency of Corrections**





Source: Madrid Registry, April 2019.

 Compared to 2017, the average pendency in 2018 decreased for all six transactions performed by the IB. For example, the average pendency for modifications decreased from 80 days in 2017 to 40 days in 2018.

#### **Quality of Examination**

The following key indicators on the overall quality of trademark examination are monitored on a regular basis following the implementation of the Madrid Registry Quality Management Framework (QMF) in 2015, in compliance with ISO 9001:2015 and ISO 2859 guidance.<sup>65</sup>

Two sources of information on the quality of the examination work produced by the IB are presented:

- (a) The results of the internal review of examination transaction samples; and
- (b) Errors made by the IB following the receipt of correction requests under Rule 28 of the Common Regulations.

# **Review of Examination Transaction Samples**

Quality control was carried out based on the following samples for the manually processed transactions in 2018. The qualitative performance results, therefore, do not take into account potential quality issues in the automated processing of Nice classifications (pre-validated terms), formalities examination, decisions, modifications and renewals.

- 1,074 applications for Nice classification
- 1,041 applications for formalities examination (APEX)
- 1,195 decisions
- 962requests for modification
- 383 requests for renewal

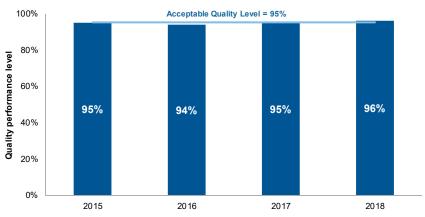
An Acceptable Quality Level (AQL) is set for each transaction and is the criteria against which the quality of trademark examination is measured.



 The overall qualitative performance in 2018 was one percentage point above the acceptable quality level.

<sup>65</sup> The Madrid Registry QMF is available on request at madrid.qp@wipo.int





Source: Madrid Registry, April 2019.

 The overall qualitative performance for the formalities examination in 2018 was one percentage point above the acceptable quality level.

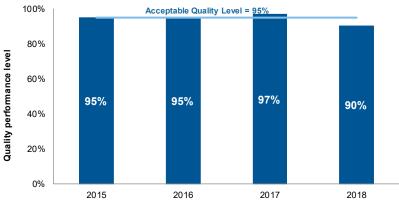
**Quality Performance: Decisions** 



Source: Madrid Registry, April 2019.

 The overall qualitative performance for the processing of decisions was at the acceptable quality level in 2018.

**Quality Performance: Modifications** 



Source: Madrid Registry, April 2019.

 The overall qualitative performance for the processing of modifications was five percentage points below the target for 2018.

#### **Quality Performance: Renewals**



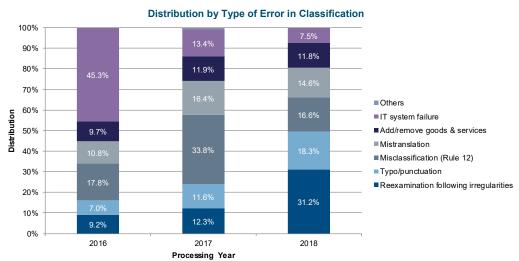
Source: Madrid Registry, April 2019.

 The overall qualitative performance for the processing of renewals was three percentage points above the target for 2018.

#### **Errors Made by the IB**

The distribution of errors presented in the charts below is based on analyses of the following samples of 2017 transactions.<sup>66</sup> The samples include transactions that were processed both manually and in an automated way.

- 584 classifications
- 743 formalities examinations (APEX)
- 119 renewals
- 698 modifications

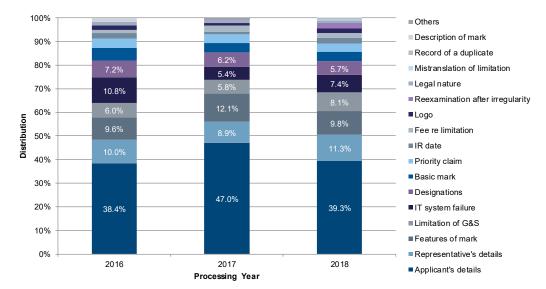


Source: Madrid Registry, April 2019.

 Reexamination following irregularities and typos or punctuation accounted for the largest proportion of total errors in 2018, with 31.2 per cent and 18.3 per cent of errors, respectively.

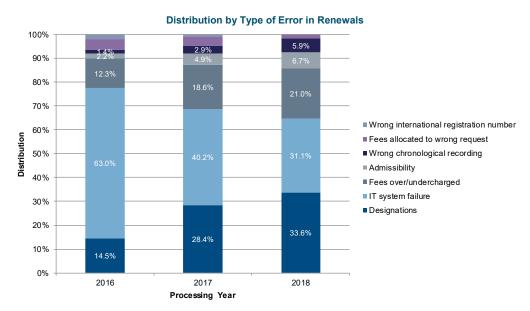
Distribution by Type of Error in Formalities Examination

<sup>&</sup>lt;sup>66</sup> Transactions which contain one or more errors.



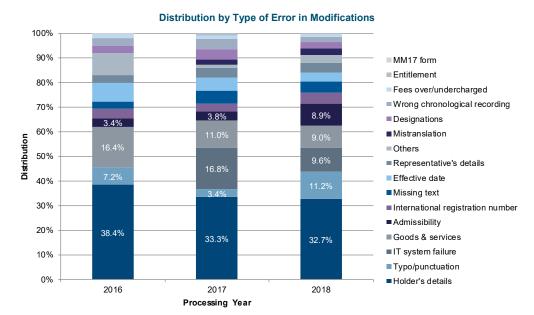
Source: Madrid Registry, April 2019.

• In 2018, the majority of the corrections in formalities examination were due to errors in entering the details of applicants' details (39.3 per cent) and representative's details (11.3 per cent).



Source: Madrid Registry, April 2019.

 In 2018, most of the corrections in renewals were due to designations (33.6 per cent) and IT system failure (31.1 per cent).



Source: Madrid Registry, April 2019.

 Corrections due to errors in the Holder's details represented 32.7 per cent of total corrections made in modifications in 2018, followed by typos or punctuation (11.2 per cent).

# **Indicators of the Hague System Operations**

Performance indicators for the expected result "Improved productivity and service quality of the Hague Operations"

#### **General**

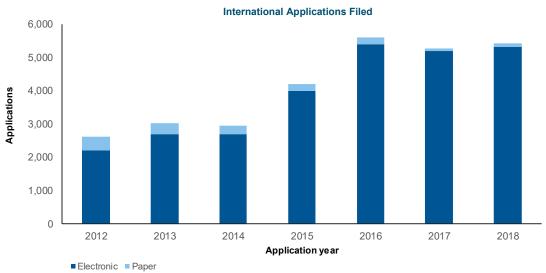
As background for the performance indicators for the expected result "improved productivity and service quality of the Hague System Operations", the evolution of the following factors needs to be considered:

- · The Hague System workloads;
- The composition of those workloads;
- · The level of automation; and
- The resources assigned to cope with the workload.

The International Bureau (IB) receives four main types of documents, namely international applications, renewals, changes and decisions. The latest trend for each of these document types is presented below. Additional information on the applications received, such as their average number of designs, is also provided. For technical reasons, the indicator on the irregularities issued shows data based on processed rather than incoming documents.

#### **Incoming Documents**

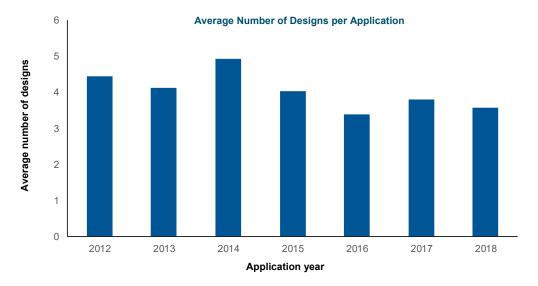
#### **Applications Received**



Source: WIPO IP Statistics Database, April 2019.

- In 2018, the IB received 5,404 international applications, up 4 per cent from 2017.
- In 2018, 98 per cent of applications were filed electronically, a 14-percentage point increase over 2012.

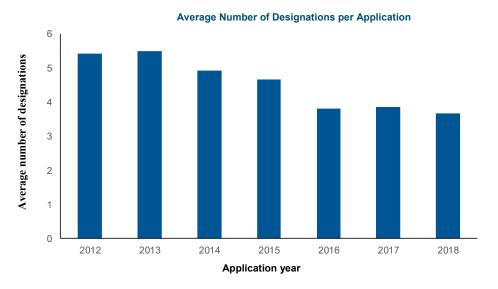
## **Average Number of Designs per Application**



Source: WIPO IP Statistics Database, April 2019.

• In 2018, an application contained, on average, 3.6 designs, down 0.2 from 2017.

#### **Average Number of Designations per Application**

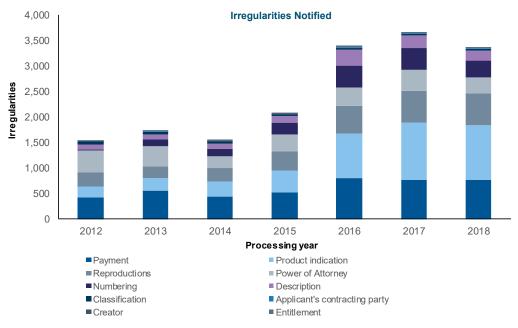


Source: WIPO IP Statistics Database, April 2019.

 In 2018, an application contained on average 3.7 designations. Since 2013, the average number of designations per application followed a decreasing trend.

#### **Trend of Irregularities in Applications**

Irregularities notified are grouped in 10 categories as shown below.

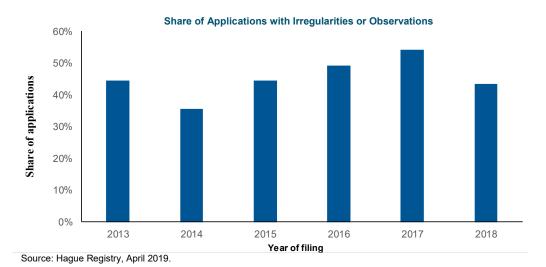


Source: Hague Registry, April 2019.

In 2018, the IB notified 3,352 irregularities in respect of applications registered, down 8 per cent from 2017.

 Among the five main irregularities notified, those relating to power of attorneys (-24 per cent) and numberings (-20 per cent) decreased the most compared to 2017.

The evolution of the share of applications containing one or more irregularities and/or substantive observations is shown



- In 2018, some 43 per cent of applications registered contained at least one irregularity or substantive observation. This represented a decrease of eleven percentage points compared to the previous year.
- The transition to a new IT system impacted the number of irregularities printed in November and December, which partly explains the lower percentage for 2018.

<sup>&</sup>lt;sup>67</sup> Due to inconsistencies found in calculating the share of applications with irregularities or observations, the data previously reported in Program Performance Reports and in the Program and Budget for 2016/17, has now been corrected for the whole period 2012-2016.

#### Renewals



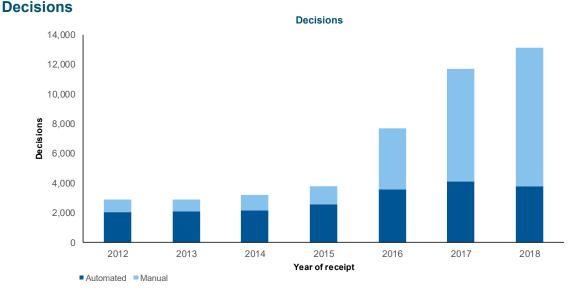
Source: Hague Registry, April 2019.

- In 2018, the number of renewals recorded decreased by 1 per cent compared to 2017, to a total of 3,266 renewals.
- Since 2012, the majority of renewals have been processed electronically, accounting for 67 per cent of total renewals in 2018.

## **Changes**



 The total number of requests for changes in international registrations in 2018 decreased by about 19 per cent from 2017 to 1,053 such requests.



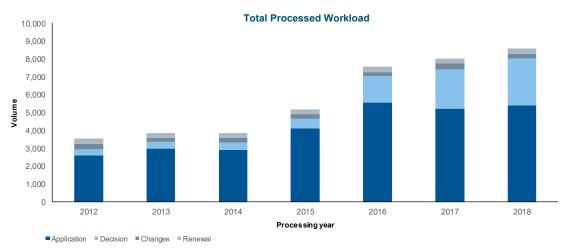
Source: Hague Registry, April 2019.

The number of decisions received in 2018 increased by 12 per cent as compared to 2017, to 13,128
decisions. In 2018, 29 per cent of decisions were processed automatically. This represented the lowest
share since 2012. Only decisions from the European Union Intellectual Property Office are processed
automatically.

#### Workload

The total workload represents the weighted total number of documents received at the IB. All four categories of documents are included (applications, renewals, changes and decisions).

As the processing of these types of documents do not require the equal amount of resources, they are each weighted differently. According to the current weighting, during the time required to process one international application, an examiner can process 8 renewals, 4 changes or 4 decisions (a 1:8:4:4 workload ratio). Since 2014/15, due to an increasing level of complexity of other documents, in particular decisions by Offices, the overall examination of international applications has also become more complex. This, however, has not affected the workload ratio.



Source: Hague Registry and WIPO IP Statistics Database April 2019.

- In 2018, the total processed workload increased by 7 per cent compared to 2017.
- The increase in workload in 2018 was due to the increase in the number of applications and in the number of decisions received.

Program and Budget 2020/21

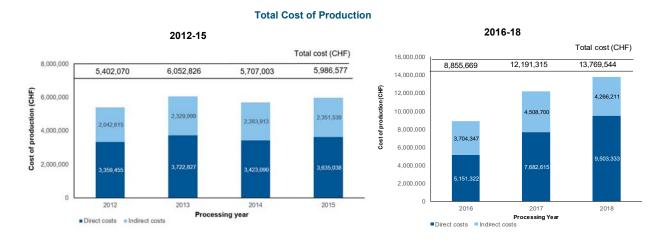
### **Cost of Processing**

#### **Total Cost of Production**

The total cost of production comprises expenditure relating exclusively to the Hague System and expenditure of activities supporting the System.

For data prior to 2016, the expenditure relating exclusively to the Hague System includes those of Program 31 The Hague System and 7 per cent of the expenditure of the Office of the Deputy Director General of the Brands and Designs Sector (Program 6 Madrid System). The 2016 expenditures of the Madrid System that relate to supporting the Hague System – translation and IT expenditures – are included in the calculation. Before the 2016/17 biennium, the expenditure associated with these services could not be distinguished from the overall expenditure in Program 6, and were therefore not included in the calculation. Because of this refinement in the calculation, the 2016 and 2017 results are not comparable with previous year's results. For this reason, the data for the period 2012-15 and for 2016-17 are shown in two different graphical views.

Expenditure of activities supporting the Hague System comprises the expenditure of the following general services: conference and language services, construction, executive management, finance and budget, general support services, human resources management, internal oversight, IT and safety and security. A small proportion of these expenses (cost of server hosting at UNICC and share of cost of the Income Section in Finance) are directly attributed to the Hague System, whereas the remaining of such expenses attributable to the Hague System are calculated based on headcount (including fixed term staff, temporary staff, fellows and agency workers).



Source: Program Performance and Budget Division, April 2019.

- The total expenditure related to the processing of the Hague System is estimated at 13.8 million Swiss francs in 2018, representing an increase of 13 per cent compared to the previous year.
- In 2018, the direct costs accounted for 69 per cent of total expenditures.

#### **Unit Cost**

The IB's efficiency in processing transactions can be measured by the unit cost, defined as the average cost of producing one unit of output.

As the IB registers new applications and maintains existing registrations, it is relevant to have a unit of output, which includes a set of transactions. Two unit cost indicators are presented below using two different units of output. As part of the IB's efforts to continuously refine the methodology for calculating unit costs, the methodology has been revised in the Program and Budget 2016/17 to reflect more accurately the cost of processing the Hague workloads at the IB.68

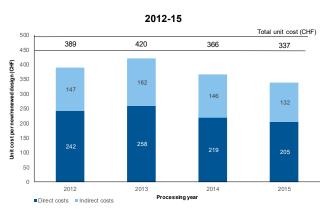
<sup>68</sup> The revisions in question were explained in detail in the PPR 2014 and included in particular aligning the methodology for calculating direct and indirect costs for the Hague with the methodologies for calculating PCT and Madrid unit costs.

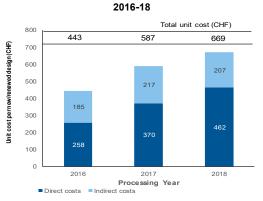
#### Unit Cost per New/Renewed Design:

New designs consist of designs in international applications that are registered within a given year. Renewed designs consist of existing designs in international registrations that are renewed within a given year. Combined, designs contained in these two types of transactions reflect the core business of the IB.

As processing designs contained in these two types of documents do not require equal resources, they are each weighted differently.<sup>69</sup> The unit cost is calculated by dividing the total cost of production by the number of new/renewed designs.

#### Unit Cost per New/Renewed Design





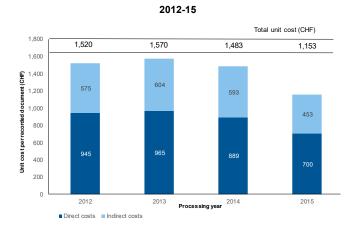
Source: Hague Registry and Program Performance and Budget Division, April 2019.

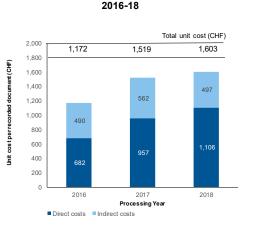
 The average cost of processing a new/renewed design is estimated at 669 Swiss francs in 2018, representing an increase of 14 per cent compared to 2017.

#### **Unit Cost per Document Recorded in the Register**

The documents recorded in the Register correspond to the total workload (see "Total Processed Workload" above).

#### **Unit Cost per Recorded Documents**





Source: Hague Registry, Program Performance and Budget Division and WIPO IP Statistics Database, April 2019.

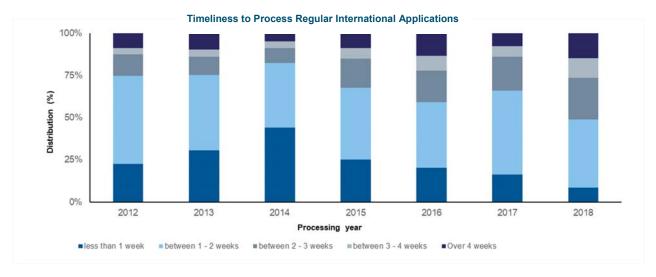
 The average cost of recording a document in the Register is estimated at 1,603 Swiss francs in 2018, representing an increase of 6 per cent compared to 2017.

<sup>&</sup>lt;sup>69</sup> See the ratios for applications and renewals in "Total Processed Workload", above.

Program and Budget 2020/21

#### **Timeliness to Process International Applications**

This indicator reflects the time required by the IB to process regular applications. The timeliness is calculated between the time elapsed between the date of receipt of an application and the date it was registered.



Source: Hague Registry, April 2019.

In 2018, the share of regular applications processed within less than one week decreased to 9 per cent of the total, as compared to 44 per cent in 2014, reflecting the increase in complexity referred to in Section II, above. In addition, the general increase in processing time in 2018 results from the deliberate focus on processing irregular

# **ANNEX VI** Funds in Trust Resources Potentially Available for **Programming**

#### Funds in Trust Resources Potentially Available for Programming in 2020/211

(in thousands of Swiss francs)

	Fund-in-Trust (FIT)	Balance as of December 31, 2018	Estimated Contributions 2019 <sup>2</sup>	Estimated Expenditures end 2019	Expected Balance end 2019	Estimated Contributions 2020/21 <sup>2</sup>	Estimated Amount Available for Programming in 2020/21
Program 4	Accredited indigenous and local communities	03	-	-	0	-	0
Program 21	Australia <sup>4</sup>	575	-	575	-	-	-
	China						
Program 6	China	324	320	500	144	700	844
Program 6	China (HR)	297	350	500	147	700	847
	Sub-Total, China	621	670	1,000	291	1,400	1,691
Program 9	El Salvador	55	-	10	45	-	45
Program 9	France (Industrial Property)	126	300	426	-	600	600
Program 9	Ibero-American Program on Industrial Property	196	60	50	206	-	-
	Italy						
Program 9	Italy	110	-	110	-	-	-
Program 32	Italy (Junior Professional Officers)	17	-	-	17	-	17
	Sub-Total, Italy	127	-	110	17	-	17
	Japan						
Program 3	Japan (Copyright)	435	469	579	324	937	1,261
Program 9	Japan (Industrial Property)	3,092	3,830	4,170	2,752	7,660	10,412
Program 9	Japan (Industrial Property/Africa - LDCs)	1,312	1,600	1,700	1,212	3,200	4,412
Program 3	Japan (Junior Professional Officers)	136	-	-	136	-	136
	Sub-Total, Japan	4,975	5,899	6,449	4,424	11,797	16,222
Program 9	Mexico	144	-	70	74	-	74
	Republic of Korea						
Program 17	Republic of Korea (Building Respect for Copyright and Related Rights)	446	170	315	301	350	651
Program 3	Republic of Korea (Copyright)	908	390	390	908	780	1,688
Program 3	Republic of Korea (Copyright/Professional Officers)	179	186	211	153	420	573
Program 9	Republic of Korea (Industrial Property)	1,235	650	550	1,335	1,300	2,635
Program 11	Republic of Korea (IP Education)	503	350	300	553	700	1,253
Program 23	Republic of Korea (Professional Officers)	1,020	173	728	466	776	1,242
Program 17	Republic of Korea (Ministry of Justice - HR)	-	224	207	17	456	473
Program 7	Republic of Korea (Promotion of ADR Services)	175	89	133	131	178	309
	Sub-Total, Republic of Korea	4,465	2,232	2,835	3,863	4,960	8,822
Program 9	Spain	207	180	286	101	360	461
Program 3	Trusted Intermediary Global Accessible Resources pilot project	1	-	-	1	-	-
Program 9	Uruguay	102	-	20	82	-	82
Program 9	The United Arab Emirates	-	100	100	-	-	-
	TOTAL	11,594	9,441	11,930	9,104	19,117	28,014

<sup>&</sup>lt;sup>1</sup> The figures do not include interest and exchange rate adjustments. These funds generally provide for activities spanning a period of time exceeding or overlapping with a single

biennium.

2 The estimated contributions in 2019 and 2020/21 are indicative and are based on previous funding patterns. They do not represent Member States' commitments except in those cases where the FIT Agreement includes such a commitment. Annual contributions may vary.

<sup>&</sup>lt;sup>3</sup> 2018 year-end balance amounts to 96.5 Swiss francs.

<sup>&</sup>lt;sup>4</sup> The Government of Australia is currently considering a possible FIT III.

# **ANNEX VII** Annual Budget Tables for IPSAS Reporting

- (a) At the forty-third session of the Assemblies from September 24 to October 3, 2007, Member States approved the principle of the adoption by WIPO of IPSAS by 2010 (reference documents A/43/5 and A/43/16). This approval was related to the United Nations system-wide initiative endorsed by the General Assembly (A/RES/60/283(IV)I) to replace the existing United Nations Systems Accounting Standards (UNSAS) with IPSAS, which are internationally recognized. Accordingly, WIPO's financial statements from the year 2010 are prepared in accordance with IPSAS.
- (b) WIPO's budget continues to be adopted by the Assemblies on a biennial basis. In compliance with IPSAS, the Organization must present financial statements on an annual basis. For this purpose, annual budget figures are provided for both income and expenditure.

Table 14. Annual Income 2020-2021

(in millions of Swiss francs)

Income Sources	2020 Estimated	2021 Estimated
Income on accrual basis		
Fees		
PCT	330.7	341.4
Madrid	79.5	82.7
Hague	5.7	6.2
Lisbon*	0.0	0.0
Sub-total, Fees	415.9	430.4
ncome on a cash basis		
Contributions (unitary)	17.4	17.4
Arbitration	1.7	1.7
Publications	0.4	0.4
Miscellaneous Income	1.7	1.7
Sub-total	21.1	21.1
IPSAS adj. to Income on a cash basis	0.1	0.1
TOTAL INCOME	437.2	451.6
*Details of Lisbon fee income (in thousands of Swiss francs)	25.0	25.0

Note: Investment Revenue is not included in the income estimates for 2020/21.

Table 15. Annual Expenditure 2020-2021

(in millions of Swiss francs)

Cost Categories	2020 Budget	2021 Budget
Personnel Resources	<u> </u>	J
Posts	214.8	220.9
Temporary Staff	7.9	7.9
Other Staff Costs	2.4	2.4
Sub-total	225.1	231.2
Unallocated (Personnel)	4.0	4.0
Total, Personnel	229.1	235.3
Non-personnel Resources		
Internships and WIPO Fellowships	5.3	5.3
Travel, Training and Grants	16.6	16.6
Contractual Services	92.6	92.6
Finance Costs	0.5	0.5
Operating Expenses	25.1	25.1
Equipment and Supplies	2.4	2.4
Sub-total Sub-total	142.5	142.5
Unallocated (Non-personnel)	3.3	3.3
Total, Non-Personnel	145.8	145.8
TOTAL EXPENDITURE	375.0	381.1

# **ANNEX VIII 2020/21 Budget by Expected Result and Program**

(in thousands of Swiss Francs)

										("	7 1170	uoui	140 0	, 0,,,	100 7	iarios	"																
	Expected Result No. and Description															Pro	gram																Total
		1	2	3	4		6	7	8	9	10	11	12	13	14	15	16	17		19	20		22	23	24	25	26	27	28	30	31	32 UI	N
1.1	Enhanced cooperation among Member States on development of balanced international normative frameworks for IP	3,618	1,943	3,230	4,452	2													291			550											14,085
1.2	Tailored and balanced IP legislative, regulatory and policy frameworks	2,081	1,437	2,844						680	876							458	10		709	1,217											10,311
1.3	Increased security and certainty for the protection of State emblems and names and emblems of International Intergovernmental Organizations		740																														740
1.4	Growing interest in WIPO as a forum for analysis of issues in relation to the international protection of patents, utility models, layout designs (topographies) of integrated circuits and confidential information	323																															323
II.1	Wider and more effective use of the PCT system for filing international patent applications					27,175				687	1,413										525												29,800
II.2	Improved productivity and service quality of PCT operations					191,707																											191,707
II.3	Wider and more effective use of the Hague system, including by developing countries and LDCs									687	612										708										4,016		6,024
II.4 	Improved productivity and service quality of the Hague operations																														8,882		8,882
II.5	Wider and more effective use of the Madrid System, including by developing countries and LDCs						12,857			975	810										568												15,210
II.6	Improved productivity and service quality of Madrid operations						48,666																										48,666
11.7	International and domestic intellectual property disputes are increasingly prevented or resolved through WIPO mediation, arbitration and other alternative dispute resolution methods							4,643		213	505										163												5,524
II.8	Effective intellectual property protection in the gTLDs and the ccTLDs							7,998																									7,998
II.9	Wider and more effective use of the Lisbon system, including by developing countries and LDCs									70	10										25											790	895
II.10	Improved productivity and service quality of Lisbon operations																															581	581
III.1	National IP strategies and plans consistent with national development objectives									5,901	1,611																						7,512
III.2	Enhanced human resource capacities able to deal with the broad range of requirements for the effective use of IP for development in developing countries, LDCs and countries with economies in transition		1,155	1,702	2,047	7			261	8,223	1,975	13,153			75			2,057	1,505		3,582	927								1,828			38,491
III.3	Mainstreaming of the DA recommendations in the work of WIPO								3,430	304																							3,734
III.4	Strengthened cooperation arrangements with institutions in developing countries, LDCs and countries in transition tailored to their needs			4,358						3,920	950																						9,228

	Funcated Decult No. and Decoriation															Dro	arom																Total
	Expected Result No. and Description	1	2	3	4	5	6	7	8	9	10	11	12	13	14		gram 16	17	18	19	20	21	22	23	24	25	26	27	28	30	31	32 UN	
III.6	Increased capacity of SMEs, universities and research institutions to successfully use IP to support innovation	•	-	3	•	3	•	,	Ü	1,772	10	••	12	15	.,	10	10	.,	10	17	20	-1		20	21	23	20	Li	20	4,550	<b>31</b>	32 OI	6,322
IV.1	Updated and globally accepted system of international classifications and WIPO standards to facilitate access, use and dissemination of IP information among stakeholders in the world												7,134																				7,134
IV.2	Enhanced access to, and use of, IP information by IP institutions and the public to promote innovation and creativity				303					4,020			1	8,143	7,551						401	331											20,748
IV.3	Broad geographical coverage of the content and use of WIPO Global IP Databases												:	2,315																			2,315
IV.4	Enhanced technical and knowledge infrastructure for IP Offices and other IP institutions leading to better services (cheaper, faster, higher quality) to their stakeholders and better outcome of IP administration			2,376						1,372				184		14,411					55												18,398
V.1	Wider and better use of WIPO IP statistical information																3,012																3,012
V.2	Wider and better use of WIPO economic analysis in policy formulation																4,393																4,393
VI.1	Progress in the international dialogue among WIPO Member States and relevant international stakeholders on Building Respect for IP, guided by Recommendation 45 of the WIPO Development Agenda																	1,217	424														1,641
VI.2	Systematic, effective and transparent cooperation and coordination between the work of WIPO and national and international organizations in the field of Building Respect for IP																	897	145														1,042
VII.1	IP-based platforms and tools for knowledge transfer, technology adaptation and diffusion from developed to developing countries, particularly least developed countries, to address global challenges			2,420	317														2,331		603												5,671
VIII.1	More effective communication to a broad and diverse public about intellectual property and WIPO's role																			10,890	1,193	129											12,212
VIII.2	Improved service orientation and responsiveness to inquiries																			5,510	1,441												6,952
VIII.3	Effective engagement with Member States																					8,013											8,013
VIII.4	Open, transparent and responsive interaction with non-governmental stakeholders																				1,296												1,296
VIII.5	WIPO effectively interacts and partners with UN and other IGO processes and negotiations																		160		3,951	1,085			2,023								7,218
IX.1	Effective, efficient, quality and customer-oriented support services both to internal clients and to external stakeholders																					6,586	18,398	12,613	36,903	50,030		35,925	2,281				162,737
IX.2	An agile and smooth functioning Secretariat with a well managed and appropriately skilled workforce which is effectively delivering results																					6,072	18,158	15,437									39,667



	Expected Result No. and Description															Pro	gram																Total
		1	2	3	4	5	6	7	8	9	10	11	12	13	14	15	16	17	18	19	20	21	22	23	24	25	26	27	28	30	31	32	UN
IX.3	An enabling working environment supported by an effective regulatory framework and appropriate channels to address staff concerns																					1,354	1,522										2,876
IX.4	An environmentally and socially responsible Organization in which WIPO staff, delegates, visitors and information and physical assets are safe and secure																								866				22,349				23,214
IX.5	Improved accountability, organizational learning, value for money, stewardship, internal control and corporate governance through assistance from effective and independent oversight																						1,820				5,022						6,842
	Unallocated																																14,679 <b>14,679</b>
		6,022	5,275	16,931	7,119 2	218,882	61,524	12,641	3,691	28,823	8,762	13,153	7,134	10,642	7,626	14,411	7,405	4,629	4,865	16,400	15,220	26,262	39,898	28,050	39,791	50,030	5,022	35,925	24,630	6,378	12,898	1,371	14,679 756,088

# **ANNEX IX 2020/21 Budget by Expected Result**

	2020/21 Expected Result No. and Description	2018/19 Approved Budget	2018/19 Budget after Transfers	2020/21 Proposed Budget
I.1	Enhanced cooperation among Member States on development of balanced international normative frameworks for IP	13,167	13,513	14,085
1.2	Tailored and balanced IP legislative, regulatory and policy frameworks	8,915	9,628	10,311
1.3	Increased security and certainty for the protection of State emblems and names and emblems of International Intergovernmental Organizations	511	452	740
1.4	Growing interest in WIPO as a forum for analysis of issues in relation to the international protection of patents, utility models, layout designs (topographies) of integrated circuits and confidential information	312	277	323
II.1	Wider and more effective use of the PCT system for filing international patent applications, including by developing countries and LDCs	30,302	29,186	29,800
II.2	Improved productivity and service quality of PCT operations	185,277	182,430	191,707
11.3	Wider and more effective use of the Hague system, including by developing countries and LDCs	7,125	6,218	6,024
1.4	Improved productivity and service quality of the Hague operations	5,744	10,634	8,882
1.5	Wider and more effective use of the Madrid System, including by developing countries and LDCs	14,196	14,258	15,210
1.6	Improved productivity and service quality of Madrid operations	46,296	44,855	48,666
1.7	International and domestic intellectual property disputes are increasingly prevented or resolved through WIPO mediation, arbitration and other alternative dispute resolution methods	5,238	5,012	5,524
1.8	Effective intellectual property protection in the gTLDs and the ccTLDs	7,110	7,099	7,998
1.9	Wider and more effective use of the Lisbon system, including by developing countries and LDCs	703	751	895
I.10	Improved productivity and service quality of Lisbon operations	644	588	581
11.1	National IP strategies and plans consistent with national development objectives	10,312	9,606	7,512
11.2	Enhanced human resource capacities able to deal with the broad range of requirements for the effective use of IP for development in developing countries, LDCs and countries with economies in transition	33,712	34,518	38,49
1.3	Mainstreaming of the DA recommendations in the work of WIPO	3,680	3,904	3,73
1.4	Strengthened cooperation arrangements with institutions in developing countries, LDCs and countries in transition tailored to their needs	10,179	9,343	9,22
1.6	Increased capacity of SMEs, universities and research institutions to successfully use IP to support innovation	7,011	6,949	6,32
/.1	Updated and globally accepted system of international classifications and WIPO standards to facilitate access, use and dissemination of IP information among stakeholders in the world	7,215	7,201	7,13
V.2	Enhanced access to, and use of, IP information by IP institutions and the public to promote innovation and creativity	18,726	20,058	20,748
<b>/</b> .3	Broad geographical coverage of the content and use of WIPO Global IP Databases	2,476	2,665	2,31
1.4	Enhanced technical and knowledge infrastructure for IP Offices and other IP institutions leading to better services (cheaper, faster, higher quality) to their stakeholders and better outcome of IP administration	17,434	17,354	18,39
<sup>7</sup> .1	Wider and better use of WIPO IP statistical information	2,659	2,985	3,012
.2	Wider and better use of WIPO economic analysis in policy formulation	4,259	4,309	4,393
/I.1	Progress in the international dialogue among WIPO Member States and relevant international stakeholders on Building Respect for IP, guided by Recommendation 45 of the WIPO Development Agenda	2,080	1,898	1,64
/1.2	Systematic, effective and transparent cooperation and coordination between the work of WIPO and national and international organizations in the field of Building Respect for IP	941	1,035	1,04
/II.1	IP-based platforms and tools for knowledge transfer, technology adaptation and diffusion from developed to developing countries, particularly least developed countries, to address global challenges	6,968	6,714	5,67
/III.1	More effective communication to a broad and diverse public about intellectual property and WIPO's role	12,406	12,061	12,21
III.2	Improved service orientation and responsiveness to inquiries	7,128	6,877	6,952
III.3	Effective engagement with Member States	7,342	8,242	8,01
111.4	Open, transparent and responsive interaction with non-governmental stakeholders	786	1,184	1,29
III.5	WIPO effectively interacts and partners with UN and other IGO processes and negotiations	6,357	7,076	7,21
(.1	Effective, efficient, quality and customer-oriented support services both to internal clients and to external stakeholders  An adule and smooth functioning Secretariat with a well managed and appropriately skilled	162,673	163,118	162,73
	workforce which is effectively delivering results	37,208	36,535	39,66
(.3	An enabling working environment supported by an effective regulatory framework and appropriate channels to address staff concerns	2,107	2,522	2,87
K.4	An environmentally and socially responsible Organization in which WIPO staff, delegates, visitors and information and physical assets are safe and secure	21,890	21,164	23,21
	Improved accountability, organizational learning, value for money, stewardship, internal	7 411	6,861	6,842
X.5	control and corporate governance through assistance from effective and independent oversight	7,411	0,001	0,04.

# ANNEX X WIPO's Contribution to the Sustainable Development Goals (SDGs)









#### CROSS-CUTTING:







#### INNOVATION DIRECTLY CONTRIBUTES TO:













#### INNOVATION AS A POLICY SETTING ASSISTS:



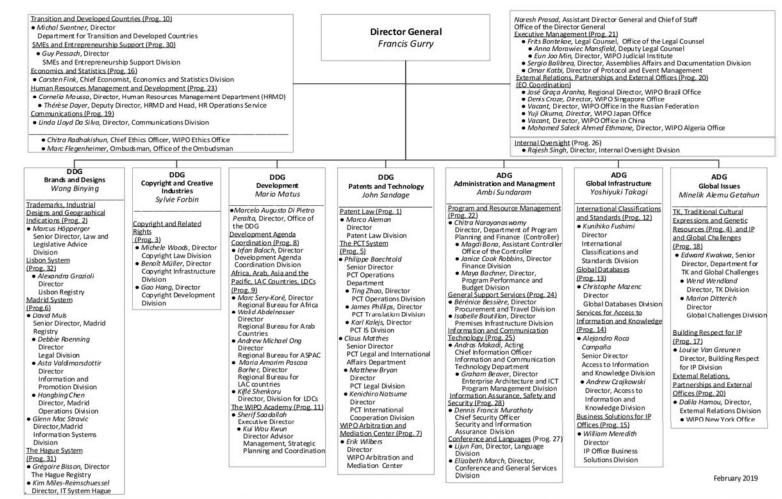








# **ANNEX XI WIPO Organigram**



In accordance with Financial Regulation 2.5 and Rule 102.2(d), the above "detailed organigram of the International Bureau, including names of Directors and Program Managers," is provided to Member States for their information. A regularly updated detailed organigram showing organizational units may also be consulted on the WIPO website.

# IV. APPENDICES

# **APPENDIX A Member States' Contributions**

(in Swiss francs)

States Members of One or More	Contribution Class	Contribution Units	Contribution 1	Contribution <sup>1</sup>	Contributions
Contribution-Financed Unions		2020/21	2020	2021	2020/21
Afghanistan	Ster	0.03125	1,424	1,424	2,848
Albania	IX	0.25	11,395	11,395	22,790
Algeria	IX	0.25	11,395	11,395	22,790
Andorra	IX	0.25	11,395	11,395	22,790
Angola	Ster	0.03125	1,424	1,424	2,848
Antigua and Barbuda	S <i>bis</i>	0.0625	2,849	2,849	5,698
Argentina	VI <i>bis</i>	2	91,158	91,158	182,316
Armenia	IX	0.25	11,395	11,395	22,790
Australia	III	15	683,685	683,685	1,367,370
Austria	IV <i>bis</i>	7.5	341,842	341,842	683,684
Azerbaijan	IX	0.25	11,395	11,395	22,790
Bahamas	Sbis	0.0625	2,849	2,849	5,698
Bahrain	S	0.125	5,697	5,697	11,394
Bangladesh	Ster	0.03125	1,424	1,424	2,848
Barbados	S <i>bis</i>	0.0625	2,849	2,849	5,698
Belarus	IX	0.25	11,395	11,395	22,790
Belgium	IV	10	455,790	455,790	911,580
Belize	S <i>bis</i>	0.0625	2,849	2,849	5,698
Benin	Ster	0.03125	1,424	1,424	2,848
Bhutan	Ster	0.03125	1,424	1,424	2,848
Bolivia (Plurinational State of)	Sbis	0.0625	2,849	2,849	5,698
Bosnia and Herzegovina	S <i>bis</i>	0.0625	2,849	2,849	5,698
Botswana	S <i>bis</i>	0.0625	2,849	2,849	5,698
Brazil	VI <i>bis</i>	0.0025	91,158	91,158	182,316
Brunei Darussalam	S S	0.125	5,697	5,697	11,394
	VI <i>bis</i>	0.123	91,158	91,158	182,316
Bulgaria					
Burkina Faso	Ster	0.03125	1,424	1,424	2,848
Burundi	Ster	0.03125	1,424	1,424	2,848
Cabo Verde	S <i>bis</i>	0.0625	2,849	2,849	5,698
Cambodia	Ster	0.03125	1,424	1,424	2,848
Cameroon	S <i>bis</i>	0.0625	2,849	2,849	5,698
Canada	IV	10	455,790	455,790	911,580
Central African Republic	Ster	0.03125	1,424	1,424	2,848
Chad	Ster	0.03125	1,424	1,424	2,848
Chile	IX	0.25	11,395	11,395	22,790
China	IV <i>bis</i>	7.5	341,842	341,842	683,684
Colombia	IX	0.25	11,395	11,395	22,790
Comoros	Ster	0.03125	1,424	1,424	2,848
Congo	S <i>bis</i>	0.0625	2,849	2,849	5,698
Cook Islands	Sbis	0.0625	2,849	2,849	5,698
Costa Rica	S	0.125	5,697	5,697	11,394
Côte d'Ivoire	Sbis	0.0625	2,849	2,849	5,698
Croatia	VIII	0.5	22,789	22,789	45,578
Cuba	S	0.125	5,697	5,697	11,394
Cyprus	S	0.125	5,697	5,697	11,394
Czech Republic	VI	3	136,737	136,737	273,474
Democratic People's Republic of Korea	S <i>bis</i>	0.0625	2,849	2,849	5,698
Democratic Republic of the Congo	Ster	0.03125	1,424	1,424	2,848
Denmark	IV	10	455,790	455,790	911,580
Djibouti	Ster	0.03125	1,424	1,424	2,848

Contribution Contribution Contribution 1 Contribution 1 Contributions States Members of One or More Contribution-Financed Unions 2020/21 2020/21 2020 2021 Dominica Sbis 0.0625 2,849 2,849 5,698 S Dominican Republic 0.125 5,697 5,697 11,394 Ecuador S 0.125 5,697 5,697 11,394 ΙX 0.25 11.395 11.395 22.790 Egypt El Salvador Sbis 0.0625 2,849 2,849 5,698 Equatorial Guinea 0.0625 2,849 2,849 Sbis 5,698 Eritrea 2 Ster 0.03125 1,424 1,424 2,848 Estonia ΙX 0.25 11,395 11,395 22,790 Eswatini Sbis 0.06252,849 2,849 5,698 0.03125 Ethiopia 2 Ster 1,424 1,424 2,848 Fiji Sbis 0.0625 2,849 2,849 5,698 Finland IV 455,790 455,790 911,580 10 France I 25 1,139,475 1,139,475 2.278.950 Gabon Sbis 0.0625 2,849 2,849 5,698 Gambia Ster 0.03125 1,424 1,424 2,848 IX 0.25 11,395 11,395 22,790 Georgia Germany 1 25 1,139,475 1,139,475 2,278,950 0.0625 2,849 Ghana Sbis 2,849 5,698 136,737 273,474 Greece VI 3 136,737 Grenada Shis 0.0625 2,849 2,849 5,698 S 0.125 5,697 5,697 11,394 Guatemala Guinea Ster 0.03125 1,424 1,424 2,848 0.03125 Guinea-Bissau Ster 1,424 1,424 2,848 Guyana Sbis 0.0625 2,849 2,849 5,698 Haiti Ster 0.03125 1,424 1,424 2,848 Holy See IX 0.25 11,395 11,395 22,790 Honduras 0.0625 2,849 5,698 Shis 2,849 Hungary V١ 3 136,737 136,737 273,474 VIII Iceland 0.5 22,789 22,789 45,578 India VIbis 2 91,158 91,158 182,316 Indonesia VII 45,579 45,579 91,158 Iran (Islamic Republic of) VII 45,579 91,158 45,579 Iraq ΙX 0.25 11,395 11,395 22,790 Ireland IV 10 455,790 455,790 911,580 VIbis 2 91,158 91,158 182,316 Israel Italy Ш 15 683,685 683,685 1,367,370 0.0625 Sbis 2,849 2,849 5,698 Jamaica 1,139,475 1,139,475 2,278,950 25 Japan Ι S Jordan 0.125 5,697 5,697 11,394 Kazakhstan IX 0.25 11,395 11,395 22,790 S 0.125 5,697 11,394 Kenya 5,697 Kiribati Ster 0.03125 1,424 1,424 2,848 Kuwait IX 0.25 11,395 11,395 22,790 IX 22,790 Kyrgyzstan 0.25 11,395 11,395 Lao People's Democratic Republic Ster 0.03125 1,424 1,424 2,848 IX 0.25 11,395 11,395 22,790 Latvia S 0.125 5,697 5,697 11,394 Lebanon Ster Lesotho 0.03125 1,424 1,424 2,848 1,424 2,848 Liberia Ster 0.03125 1,424 Libya S 0.125 5,697 5,697 11,394 Liechtenstein VIII 0.5 22,789 22,789 45,578 22,790 Lithuania ΙX 0.25 11,395 11,395 VII 45,579 45,579 91,158 Luxembourg Madagascar Ster 0.03125 1,424 1,424 2,848 Malawi Ster 0.03125 1,424 1.424 2.848 VIII 22,789 22,789 45,578 Malaysia 0.5 Maldives 2 Sbis 0.0625 2.849 2.849 5.698 Mali Ster 0.03125 1,424 1,424 2,848 Malta Sbis 0.0625 2,849 2,849 5,698 Marshall Islands Sbis 0.0625 2,849 2,849 5,698

States Members of One or More Contribution-Financed Unions	Contribution Class	Contribution Units	Contribution 1	Contribution 1	Contributions
		2020/21	2020	2021	2020/21
Mauritania	Ster	0.03125	1,424	1,424	2,848
Mauritius	Sbis	0.0625 7.5	2,849	2,849	5,698
Mexico Micronesia (Federates States of)	IV <i>bis</i> S <i>bis</i>	7.5 0.0625	341,842 2,849	341,842 2,849	683,684 5,698
Monaco	VII	0.0025	45,579	45,579	91,158
Mongolia	Sbis	0.0625	2,849	2,849	5,698
Montenegro	IX	0.0025	2,849 11,395	11,395	22,790
Morocco	S	0.125	5,697	5,697	11,394
Mozambique	S <i>ter</i>	0.03125	1,424	1,424	2,848
Myanmar <sup>2</sup>	S <i>ter</i>	0.03125	1,424	1,424	2,848
Namibia	Sbis	0.0625	2,849	2,849	5,698
Nepal	S <i>ter</i>	0.0025	1,424	1,424	2,848
Netherlands	III	15	683,685	683,685	1,367,370
New Zealand	VI	3	136,737	136,737	273,474
Nicaragua	S <i>bis</i>	0.0625	2,849	2,849	5,698
	Ster	0.0025	1,424	1,424	2,848
Niger Nigeria	IX	0.03125	1,424	11,395	22,790
Niue	S <i>ter</i>	0.03125	1,424	1,424	2,848
	IV	0.03125	455,790	455,790	911,580
Norway Oman	IX	0.25	455,790 11,395	455,790 11,395	22,790
Pakistan	IX	0.25	11,395	11,395	22,790
	S S	0.25	5,697	5,697	11,394
Panama  Panua Now Cuinoa	S Sbis	0.0625	5,697 2,849	5,697 2,849	5,698
Papua New Guinea		0.0625			
Paraguay Peru	S <i>bis</i> IX	0.0625	2,849 11,395	2,849 11,395	5,698 22,790
	IX IX	0.25		·	·
Philippines	VI	0.25	11,395	11,395	22,790
Poland		7.5	136,737	136,737	273,474
Portugal	IV <i>bis</i>		341,842	341,842	683,684
Qatar Republic of Korea	IX IV <i>bis</i>	0.25 7.5	11,395 341,842	11,395 341,842	22,790 683,684
<u>'</u>	IX DIS	0.25			22,790
Republic of Moldova Romania	ix VI <i>bis</i>		11,395 91,158	11,395 91,158	182,316
Russian Federation	IV	2 10	455,790	455,790	911,580
Rwanda	S <i>ter</i>	0.03125	1,424	1,424	2,848
Saint Kitts and Nevis	S <i>bis</i>	0.0625	2,849	2,849	5,698
Saint Lucia	Sbis	0.0625	2,849		5,698
Saint Vincent and the Grenadines	S <i>bis</i>	0.0625	2,849 2,849	2,849 2,849	5,698
Samoa	S <i>bis</i>	0.0625	2,849	2,849	5,698
San Marino	IX	0.0025	11,395	11,395	22,790
Sao Tome and Principe	Ster	0.03125	1,424	1,424	2,848
Saudi Arabia	VII	1	45,579	45,579	91,158
Senegal	Ster	0.03125	1,424	1,424	2,848
Serbia	VIII	0.03123	22,789	22,789	45,578
Seychelles	S <i>bis</i>	0.0625	2,849	2,849	5,698
Sierra Leone	Ster	0.03125	1,424	1,424	2,848
Singapore	IX	0.25	11,395	11,395	22,790
Slovakia	VI	3	136,737	136,737	273,474
Slovenia	VII	1	45,579	45,579	91,158
Somalia <sup>2</sup>	Ster	0.03125	1,424	1,424	2,848
South Africa	IV <i>bis</i>	7.5	341,842	341,842	683,684
Spain	IV IV	10	455,790	455,790	911,580
Sri Lanka	S	0.125	5,697	5,697	11,394
Sudan	S <i>ter</i>	0.03125	1,424	1,424	2,848
Suriname	S <i>bis</i>	0.0625	2,849	2,849	5,698
Sweden	3 <i>0</i> 13	15	683,685	683,685	1,367,370
	III	15			1,367,370
Switzerland Syrian Arab Popublic	S <i>bis</i>	0.0625	683,685	683,685	
Syrian Arab Republic	IX		2,849 11 305	2,849 11 305	5,698 22,700
Tajikistan Thailand	IX IX	0.25 0.25	11,395 11,395	11,395 11,395	22,790 22,790
Republic of North Macedonia	VIII	0.25	11,395 22,789	11,395 22,789	45,578
vehaniic oi mortii maceaatiia	VIII	0.5	22,109	22,109	40,078

States Members of One or More	Contribution Class	Contribution Units	Contribution 1	Contribution 1	Contributions
Contribution-Financed Unions		2020/21	2020	2021	2020/21
Timor-Leste	Ster	0.03125	1,424	1,424	2,848
Togo	Ster	0.03125	1,424	1,424	2,848
Tonga	Sbis	0.0625	2,849	2,849	5,698
Trinidad and Tobago	S	0.125	5,697	5,697	11,394
Tunisia	S	0.125	5,697	5,697	11,394
Turkey	VI <i>bis</i>	2	91,158	91,158	182,316
Turkmenistan	IX	0.25	11,395	11,395	22,790
Tuvalu	Ster	0.03125	1,424	1,424	2,848
Uganda	Ster	0.03125	1,424	1,424	2,848
Ukraine	IX	0.25	11,395	11,395	22,790
United Arab Emirates	IX	0.25	11,395	11,395	22,790
United Kingdom	I	25	1,139,475	1,139,475	2,278,950
United Republic of Tanzania	Ster	0.03125	1,424	1,424	2,848
United States of America	1	25	1,139,475	1,139,475	2,278,950
Uruguay	S	0.125	5,697	5,697	11,394
Uzbekistan	IX	0.25	11,395	11,395	22,790
Vanuatu	Ster	0.03125	1,424	1,424	2,848
Venezuela (Bolivarian Republic of)	IX	0.25	11,395	11,395	22,790
Viet Nam	S	0.125	5,697	5,697	11,394
Yemen	Ster	0.03125	1,424	1,424	2,848
Zambia	Ster	0.03125	1,424	1,424	2,848
Zimbabwe	S <i>bis</i>	0.0625	2,849	2,849	5,698
Total Contributions			17,376,987	17,376,987	34,753,974

<sup>&</sup>lt;sup>1</sup>The value of one unit remains unchanged for 2020 and 2021 at 45,579 Swiss francs as compared to 2018 and 2019. <sup>2</sup> States members of WIPO which are not members of any of the Unions.

# APPENDIX B Definition of Sources of Income and Cost Categories

#### Sources of income

**Contributions**: Contributions of Member States to the Organization under the unitary contribution system (assessed contributions) and subventions received from Member States (voluntary contributions).

**Fees**: Fees for the International Bureau under the PCT, Madrid, Hague and Lisbon Systems, net of related currency adjustments.

**Arbitration**: Fees for the arbitration of domain names, registration fees for the meetings of the WIPO Arbitration and Mediation Center, net of related currency adjustments

Investment revenue: Revenues earned from investments, including interest on capital deposits.

**Publications**: Revenues from the sale of publications and from subscriptions to periodicals published by the Secretariat, in paper, CD ROM or any other format.

**Miscellaneous income**: registration fees for conferences and training courses, support charges in respect of extra budgetary activities executed by WIPO and financed by UNDP and trust funds, accounting adjustments (credits) in respect of prior years and currency adjustments, rental of WIPO premises, UPOV's payments to WIPO for administrative support services and write off gains/losses.

# Cost categories

#### Personnel resources

**Posts**: remuneration received by staff members, in particular salaries, post adjustment, dependency allowances, language allowances and overtime, non resident allowances, assignment grant and representation allowances.

Temporary Staff: remuneration and allowances paid to professional and general service employees on short-term contracts.

**Other Staff Costs**: provision for professional accident insurance, closed pension funds, litigation costs and Rewards and Recognition program.

#### Non-personnel resources

#### Internships and WIPO Fellowships

Internships: remuneration and allowances paid to interns.

**WIPO Fellowships**: expenses related to a training activity that provides a monetary grant to qualified individuals for the purpose of fulfilling special learning objectives.

#### Travel, Training and Grants

**Staff missions**: travel expenses and daily subsistence allowances for all staff on official travel.

**Third party travel**: travel expenses and daily subsistence allowances for all third parties, including the travel costs of Government officials, participants and lecturers attending WIPO sponsored meetings.

**Training and related travel grants**: travel expenses, daily subsistence allowances and training and other fees in connection with trainees attending courses, seminars, fellowships.

#### **Contractual Services**

**Conferences**: remuneration, travel expenses and daily subsistence allowances for interpreters; renting of conference facilities, and interpretation equipment; refreshments and receptions; and the cost of any other service directly linked to the organization of a conference.

**Publishing**: outside printing and binding; reviews; paper and printing; other printing: reprints of articles published in reviews; brochures; treaties; collections of texts; manuals; working forms and other miscellaneous printed material; production of CD-ROMs, videos, magnetic tapes and other forms of electronic publishing.

Individual Contractual Services: remuneration paid in respect of individual contractual services.

Other Contractual Services: includes all other contractual services with both commercial and non-commercial service providers.

#### **Finance Costs**

Finance costs: Interest on loan; bank charges.

#### **Operating Expenses**

**Premises and maintenance**: acquiring, renting, improving and maintaining office space and renting or maintaining equipment and furniture, external management consultants.

**Communication**: communication expenses such as telephone, internet, facsimile and mail, postage and carriage of documents.

Representation and Other Operating Expenses: official hospitality, WIPO contribution to Staff Association and other operating expenses.

**UN Joint Services**: medical assistance, contributions to joint administrative activities within the United Nations system, United Nations cost shared activities, Administrative Tribunal.

#### **Equipment and Supplies**

**Furniture and equipment**: purchase of office furniture, office machines, computer equipment (desktop, laptops, printers, servers, etc), conference servicing equipment, reproduction equipment and transportation equipment.

**Supplies and materials**: stationery and office supplies; internal reproduction supplies (offset, microfilms, etc.); library books and subscriptions to reviews and periodicals; uniforms; computer supplies, software and licenses.

# **APPENDIX C** Costing for Personnel

- 1. The actuals based costing is based on the latest available UN salary and pensionable remuneration scales for Professionals and higher categories and General Service staff, existing data regarding dependencies, and applicable policies and entitlements for all other staff benefits. Changes in the Staff Rules and Regulations (SRR) and the new common system compensation package for staff in the Professional and higher categories have also been duly taken into account.<sup>70</sup>
- 2. The costing methodology applied incorporates several cost elements derived at position level, combined to provide an overall costing for personnel resources. The cost elements and the underlying assumptions are summarized below.

#### **Actuals Based Costing and Underlying Assumptions**

	Actual Dacoa Gooting and Gildonyii	9
	Post (Professional and higher categories and General Service)	Temporary Staff (Professional and higher categories and General Service)
Salary	The salary component for an occupied position is calculated at position level applying the unified salary at projected grade/step of the incumbent. For vacant positions it is based on a grade step 1. The calculated USD amount is converted to Swiss francs, with the application of the post adjustment (PA) multiplier, where applicable (for Professionals and higher categories based on relevant duty station).	The salary component for an occupied position is calculated at position level applying the unified salary scale at projected grade/step of the incumbent. For vacant positions it is based on grade step 1. The calculated USD amount is then converted to Swiss francs, with the application of the post adjustment (PA) multiplier, where applicable (for Professionals and higher categories based on relevant duty station).
	The Organization's share of the pensionable remuneration (UNJSPF) is added to the total amount.	The Organization's share of the pensionable remuneration (UNJSPF) is added to the total amount.
Common Staff Costs (CSC)	The CSC includes all benefits and entitlements other than salary, provided in accordance with the revised compensation package by the ICSC and Staff Regulations and Rules (such as dependent spouse/single parent /transition allowance, child allowance, medical contributions, home leave, education grant, etc.). The common staff cost is projected and applied at the position level on the basis of a historic pattern of expenditures.	The CSC includes all benefits and entitlements other than salary provided in accordance with the revised compensation package by the ICSC and Staff Regulations and Rules (such as depende spouse/single parent /transition allowance, child allowance, medical contributions, etc.). The common staff cost is projected and applied at the position level on the basis of a historic pattern of expenditures.
	For costing of vacant positions, an assumption of a spouse and a dependent child is applied.	For costing of vacant positions, an assumption of a spouse and a dependent child is applied.
Adjustment	The cost of positions is adjusted downward to take into account a 4% expected vacancy rate.	No vacancy rate is applied for temporary positions.
Provision for Separation and other related Costs	An 8% provision is applied to the total cost to cover for separation related costs and various after service benefits.	A 2% provision is applied to the total cost to cover for separation related costs. $ \label{eq:cost} % \begin{subarray}{ll} \end{subarray} % \ben$

Note: The state of the state

# **APPENDIX D** Flexibility Formulas

#### General

The flexibility formulas are the mechanisms which enable the level of financial resources for the Organization as a whole to be adjusted, as compared to the approved biennial Program and Budget, to reflect unforeseen variations in the total volume of registration activities. The resulting resources are allocated to the international registration systems and to the WIPO Programs providing administrative support to these operations. The flexibility formulas for the PCT, Madrid and Hague systems were revised and approved by their respective Assemblies, which convened from September 24 to October 3, 2007.

# **PCT System**

The revised flexibility formula for the PCT system is described in document PCT/A/36/5, and it was approved by the PCT Assembly as indicated in document PCT/A/36/13. As noted in these documents, the flexibility formula for PCT was revised to reflect a budget variation of 341,870 Swiss francs per 1,000 unbudgeted PCT international applications. The revised formula no longer linked the variations in the number of applications to variations in the number of staff posts as it was done before. Rather, the formula proposed to vary the total resources allocated to programs involved, allowing to use both personnel resources (such as posts, short-term employees, SSAs, etc.) and non personnel resources (such as outsourcing contracts). The adjustments are allocated to the administration of the PCT system and support services at a 87.5:12.5 ratio.

# Madrid System

The revised flexibility formula for the Madrid system is described in document MM/A/38/5, and it was approved by the Madrid Assembly as reflected in document MM/A/38/6. The new formula allows for adjustments in the Madrid Union budget by 197,060 Swiss francs for each variation of 500 registrations and/or renewals recorded as compared to the approved initial estimates. The formula no longer links the adjustments to staff posts only, but rather allows for adjustments in overall financial resources allocated to the programs directly involved in the processing of the resulting workload. These resources may be of personnel (posts, short-term employees, etc.) and non-personnel nature (e.g., outsourcing contracts). The adjustments are allocated to the administration of the International Trademark Registry and support services at a 87.5:12.5 ratio.

# Hague System

The revised flexibility formula for the Hague system is described in document H/A/24/3, and it was approved by the Hague Assembly as reflected in document H/A/24/4. The new formula provides for adjustments of the Hague Union budget by an amount of 99,024 Swiss francs for each variation of 300 registrations and/or renewals recorded in the Hague Union Registry as compared to the approved initial estimates. The resources may be of personnel and non-personnel nature, and they are allocated to the administration of the Hague Union Registry and support services at a 87.5:12.5 ratio.