

CWS/9/12 REV. ORIGINAL: ENGLISH DATE: OCTOBER 27, 2021

Committee on WIPO Standards (CWS)

Ninth Session Geneva, November 1 to 5, 2021

PROPOSAL FOR THE REVISION OF WIPO STANDARD ST.26

Document prepared by the International Bureau

INTRODUCTION

- 1. At its reconvened fourth session, held in March 2016, the Committee on WIPO Standards (CWS) adopted WIPO Standard ST.26 (see paragraph 52 of document CWS/4BIS/16), entitled "Recommended standard for the presentation of nucleotide and amino acid sequence listings using XML (eXtensible Markup Language)".
- 2. Further revisions to WIPO Standard ST.26, versions 1.1 and 1.2, were approved by the CWS at its fifth and sixth sessions, respectively (see paragraph 41 of document CWS/5/22, and paragraph 112 of document CWS/6/34). At its seventh session, held in July 2019, the CWS approved a further revision to the Standard, version 1.3 (see paragraph 133 of document CWS/7/29). Most recently at its eighth session, held in December 2020, several editorial and substantial revisions were approved by the CWS and published as the most recent version of WIPO ST.26, version 1.4 (see paragraph 49 of document CWS/8/24).
- 3. The Sequence Listings Task Force has been working under the framework of Task No.44 whose description reads:

"Support the International Bureau by providing users' requirements and feedback on the ST.26 authoring and validation software tool; support the International Bureau in the consequential revision of the PCT Administrative Instructions; and prepare necessary revisions of WIPO Standard ST.26."

PROPOSED REVISION OF WIPO STANDARD ST.26

- 4. The Sequence Listings Task Force has prepared a proposal for revision to WIPO ST.26 for consideration and where appropriate approval by the CWS. The proposal is identified in the Annexes I to III of the present document, with yellow highlighting indicating an addition of new text and purple highlighting indicating a removal.
- 5. The proposed changes to the Main Body of WIPO Standard ST.26 can be summarized as follows:
 - (a) all instances of the "SOURCE" feature for amino acid sequences were changed to "source", in order to comply with recent UniProt changes;
 - (b) all instances of the qualifiers "ORGANISM", "MOL_TYPE", and "NOTE" were changed to "organism", "mol_type", and "note", in order to comply with recent UniProt changes;
 - (c) all instances of 'patent Office' were changed to 'IPO';
 - (d) changed the position of the acronym 'DTD' from the end of the sentence next to 'Document Type Definition';
 - (e) an edit to paragraph 3(g)(i)(2) to replace "nucleotide analogues" with "backbone moieties":
 - (f) an edit to the code segment in paragraph 44 to correct the quotation marks used for softwareVersion, which should be: softwareVersion="1.0";
 - (g) an edit to paragraph 46, Examples 1-2 to change the nonEnglishFreeTextLanguageCode from "jp" to "ja" and also correcting the indentation of <FilingDate> to be aligned with <ApplicationNumberText>; and
 - (h) an edit to paragraph 97 to replace the phrase "...a subgroup of..." with "...a value other than...".
- 6. The proposed changes to the Annexes of WIPO Standard ST.26 are highlighted for consideration by the CWS. For a full list of all of the proposed changes, refer to Annexes I-III of the present document:
 - (a) all instances of the "SOURCE" feature for amino acid sequences were changed to "source", including Annex I, Section 7, in order to comply with recent UniProt changes;
 - (b) all instances of the qualifiers "ORGANISM", "MOL_TYPE", and "NOTE" were changed to "organism", "mol_type", and "note", including Annex I, Section 8, in order to comply with recent UniProt changes:
 - (c) the column header of the second columns of Tables 1 and 3 and Tables A and B to all read 'Definition' for consistency. Also the addition of a 3-letter code column to Table B;
 - (d) the addition of new qualifiers to Annex I, to align with the latest INSDC updates;
 - (e) the addition of new Example 29-2 in Annex VI to provide clarification on the inclusion of the corresponding unmodified amino acid;
 - (f) the edit of the Introduction to Annex VI to provide justification for the responses provided for "when should a modified residue be represented by the corresponding unmodified residue or the variable 'n' or 'X'?" and "what modifications result in a 'modified residue' and MUST be annotated?" and additional language added to address how to represent disclosures where sequence length can vary under "Most encompassing sequence";

- (g) a revision of Annex VI in general to ensure consistency with the use of "must", "should", "preferably" and "may", to ensure there is no confusion, as "preferably" is not defined within paragraph 4, WIPO ST.26;
- (h) an edit to Annex VI, Example 3(c)-2 to correct "should" to "must" so that the following phrase now reads:

'Therefore, if "X" is intended to represent "any amino acid", then it should must be annotated with the feature key VARIANT and a NOTE qualifier with the value, "X can be any amino acid".';

- (i) the inclusion of new SEQ ID NO. 51 which forms part of Example 29-2 to Appendix to Annex VI and the renumbering of subsequent sequences to ensure the numbering within this sequence listing example remains consecutive:
- (j) an edit to Annex VI, Example 30-1 to correct the last paragraph in Question 3 as follows:

'In addition, there is a disulfide bond between the two Cys residues. Therefore the feature key "DISULFID" is used to describe an intrachain crosslink. The feature location element is the residue position numbers of the linked Cys residues in "x..y" format, i.e., "4..15". The mandatory qualifier note NOTE should describe the intrachain disulfide bond. The qualifier NOTE is not mandatory.

and

(k) an edit to the Appendix to Annex VI, existing SEQ ID NO.51 (new SEQ ID NO:52) to add a note qualifier to the DISULFID feature key, as a result of the change proposed under paragraph 6 (j) above:

<INSDFeature>

```
<INSDFeature_key>DISULFID</INSDFeature_key>
<INSDFeature location>4..15</INSDFeature location>
```

</INSDFeature>

- 7. The proposed revision of WIPO Standard ST.26 is provided as Annexes I-III to this document for consideration by the CWS as follows:
 - Annex I contains the proposed amendment to WIPO Standard ST.26, where the
 revisions are highlighted, except its Annex IV where no amendment is proposed (as well
 as the two components below);
 - Annex II contains WIPO ST.26, Annex III, which is published as a separate file; and
 - Annex III contains WIPO ST.26, Annex VI, Appendix, which is published as a separate file.

8. The CWS is invited to:

- (a) note the content of this document and Annexes to this document; and
- (b) consider and approve the proposed revisions to WIPO Standard ST. 26 as referred to in paragraphs 5 and 6 above and reproduced in the Annexes to this document.

[Annexes (the proposed revision of WIPO Standard ST.26) follow]

STANDARD ST.26

RECOMMENDED STANDARD FOR THE PRESENTATION OF NUCLEOTIDE AND AMINO ACID SEQUENCE LISTINGS USING XML (EXTENSIBLE MARKUP LANGUAGE)

Version 1.<u>5</u>4

Revision approved by the Committee on WIPO Standards (CWS), at its eighth session on December 4, 2020 <u>Proposal presented by the Sequence Listings Task Force for consideration and</u> approval at CWS/9

Editorial Note prepared by the International Bureau

At its fifth session, the Committee on WIPO Standards (CWS) agreed that the transition from WIPO Standard ST.25 to Standard ST.26 takes place in January 2022. Meanwhile, Standard ST.25 should continue to be used.

The Standard is published for information purposes of industrial property offices and other interested parties.

TABLE OF CONTENTS

INTRODUCTION	3
DEFINITIONS	3
SCOPE	4
REFERENCES	5
REPRESENTATION OF SEQUENCES	5
Nucleotide sequences	5
Amino acid sequences	7
Presentation of special situations	9
STRUCTURE OF THE SEQUENCE LISTING IN XML	9
Root element	10
General information part	10
Sequence data part	13
Feature table	15
Feature keys	15
Mandatory feature keys	15
Feature location	16
Feature qualifiers	18
Mandatory feature qualifiers	18
Qualifier elements	18
Free text	20
Coding sequences	21
Variants	21

ANNEXES

- Annex I Controlled vocabulary
- Annex II Document Type Definition (DTD) for Sequence Listing (DTD)
- Annex III Sequence Listing Specimen (XML file)
- Annex IV Character Subsetfrom the Unicode Basic Latin Code Table for Use in an XML Instance of a Sequence Listing
- Annex V Additional data exchange requirements (for patent offices POs only)
- Annex VI Guidance document with illustrated examples
 - Appendix Guidance document sequences in XML
- Annex VII Recommendation for the transformation of a sequence listing from ST.25 to ST.26: potential added or deleted subject matter

STANDARD ST.26

RECOMMENDED STANDARD FOR THE PRESENTATION OF NUCLEOTIDE AND AMINO ACID SEQUENCE LISTINGS USING XML (EXTENSIBLE MARKUP LANGUAGE)

Version 1.<mark>5</mark>4

Proposal presented by the Sequence Listings EQL Task Force for consideration and approval at CWS/9.

by the Committee on WIPO Standards (CWS)

at its eighth session on Docomb or 4, 2020

INTRODUCTION

- 1. This Standard defines the nucleotide and amino acid sequence disclosures in a patent application required to be included in a sequence listing, the manner in w hich those disclosures are to be represented, and the Document Type Definition (DTD) for a sequence listing in XML (eXtensible Markup Language). It is recommended that industrial property offices accept any sequence listing compliant w ith this Standard filed as part of a patent application or in relation to a patent application.
- 2. The purpose of this Standard is to:
- (a) allow applicants to draw up a single sequence listing in a patent application acceptable for the purposes of both international and national or regional procedures;
- (b) enhance the accuracy and quality of presentations of sequences for easier dissemination, benefiting applicants, the public and examiners;
 - (c) facilitate searching of the sequence data; and
 - (d) allow sequence data to be exchanged in electronic formand introduced into computerized databases.

DEFINITIONS

- 3. For the purpose of this Standard, the expression:
- (a) "amino acid" means any amino acid that can be represented using any of the symbols set forth in Annex I (see Section 3, Table 3). Such amino acids include, inter alia, D-amino acids and amino acids containing modified or synthetic side chains. Amino acids will be construed as unmodified L-amino acids unless further described in the feature table as modified according to paragraph 30. For the purpose of this standard, a peptide nucleic acid (PNA) residue is not considered an amino acid, but is considered a nucleotide as set forth in paragraph 3(g)(i)(2).
- (b) "controlled vocabulary" is the terminology contained in this Standard that must be used when describing the features of a sequence, i.e., annotations of regions or sites of interest as set forth in Annex I.
- (c) "enumeration of its residues" means disclosure of a sequence in a patent application by listing, in order, each residue of the sequence, w herein:
 - (i) the residue is represented by a name, abbreviation, symbol, or structure (e.g., HHHHHHQ or HisHisHisHisHisHisHisGIn); or
 - (ii) multiple residues are represented by a shorthand formula (e.g., His 6Gln).
- (d) "intentionally skipped sequence", also known as an empty sequence, refers to a placeholder to preserve the numbering of sequences in the sequence listing for consistency with the application disclosure, for example, where a sequence is deleted from the disclosure to avoid renumbering of the sequences in both the disclosure and the sequence listing.
- (e) "modified amino acid" means any amino acid as described in paragraph 3(a) other than L-alanine, L-arginine, L-asparagine, L-aspartic acid, L-cysteine, L-glutamine, L-glutamic acid, L-glycine, L-histidine, L-isoleucine, L-lysine, L-methionine, L-phenylalanine, L-proline, L-pyrrolysine, L-serine, L-selenocysteine, L-threonine, L-tryptophan, L-tyrosine, or L-valine.
- (f) "modified nucleotide" means any nucleotide as described in paragraph 3(g) other than deoxyadenosine 3'-monophosphate, deoxyguanosine 3'-monophosphate, deoxycytidine 3'-monophosphate, deoxythymidine 3'-monophosphate, adenosine 3'-monophosphate, guanosine 3'-monophosphate, cytidine 3'-monophosphate, or uridine 3'-monophosphate.
- (g) "nucleotide" means any nucleotide or nucleotide analogue that can be represented using any of the symbols set forth in Annex I (see Section 1, Table 1) wherein the nucleotide or nucleotide analogue contains:

- (i) a backbone moiety selected from:
 - (1) 2' deoxyribose 5' monophosphate (the backbone moiety of a deoxyribonucleotide) or ribose 5' monophosphate (the backbone moiety of a ribonucleotide); or
 - (2) an analogue of a 2' deoxyribose 5' monophosphate or ribose 5' monophosphate, w hich when forming the backbone of a nucleic acid analogue, results in an arrangement of nucleobases that mimics the arrangement of nucleobases in nucleic acids containing a 2' deoxyribose 5' monophosphate or ribose 5' monophosphate backbone, w herein the nucleic acid analogue is capable of base pairing w ith a complementary nucleic acid; examples of <u>backbone moieties</u> nucleotide analogues include amino acids as in peptide nucleic acids, glycol molecules as in glycol nucleic acids, threofuranosyl sugar molecules as in threose nucleic acids, morpholine rings and phosphorodiamidate groups as in morpholinos, and cyclohexenyl molecules as in cyclohexenyl nucleic acids.

and

- (ii) the backbone moiety is either:
 - (1) joined to a nucleobase, including a modified or synthetic purine or pyrimidine nucleobase; or
 - (2) lacking a purine or pyrimidine nucleobase when the nucleotide is part of a nucleotide sequence, referred to as an "AP site" or an "abasic site".
- (h) "residue" means any individual nucleotide or amino acid or their respective analogues in a sequence.
- (i) "sequence identification number" means a unique number (integer) assigned to each sequence in the sequence listing.
- (j) "sequence listing" means a part of the description of the patent application as filed or a document filed subsequently to the application, which includes the disclosed nucleotide and/or amino acid sequence(s), along with any further description, as prescribed by this Standard.
- (k) "specifically defined" means any nucleotide other than those represented by the symbol "n" and any amino acid other than those represented by the symbol "X", listed in Annex I (see Section 1, Table 1, and Section 3, Table 3, respectively).
- (I) "unknow n" nucleotide or amino acid means that a single nucleotide or amino acid is present but its identity is unknow n or not disclosed.
- (m) "variant sequence" means a nucleotide or amino acid sequence that contains one or more differences with respect to a primary sequence. These differences may include alternative residues (see paragraphs 15 and 27), modified residues (see paragraphs 3(g), 3(h), 16, and 29), deletions, insertions, and substitutions. See paragraphs 93 to 95.
- (n) "free text" is a type of value format for certain qualifiers, presented in the form of a descriptive text phrase or other specified format (as indicated in Annex I). See paragraph 85.
- (o) "language-dependent free text" means the free text value of certain qualifiers, which may require translation for national, regional or international procedures. See paragraph 87.
- 4. For the purpose of this Standard, the w ord(s):
 - (a) "may" refers to an optional or permissible approach, but not a requirement.
 - (b) "must" refers to a requirement of the Standard; disregard of the requirement will result in noncompliance.
 - (c) "must not" refers to a prohibition of the Standard.
 - (d) "should" refers to a strongly encouraged approach, but not a requirement.
 - (e) "should not" refers to a strongly discouraged approach, but not a prohibition.

SCOPE

- 5. This Standard establishes the requirements for the presentation of nucleotide and amino acid sequence listings of sequences disclosed in patent applications.
- 6. A sequence listing complying with this Standard (hereinafter sequence listing) contains a general information part and a sequence data part. The sequence listing must be presented as a single file in XML using the Document Type Definition (DTD) presented in Annex II. The purpose of the bibliographic information contained in the general information part is solely for association of the sequence listing to the patent application for which the sequence listing is submitted. The sequence data part is composed of one or more sequence data elements each of which contain information about one sequence. The sequence data elements include various feature keys and subsequent qualifiers based on the International Nucleotide Sequence Database Collaboration (INSDC) and UniProt specifications.

- 7. For the purpose of this Standard, a sequence for which inclusion in a sequence listing is required is one that is disclosed anywhere in an application by enumeration of its residues and can be represented as:
- (a) an unbranched sequence or a linear region of a branched sequence containing ten or more specifically defined nucleotides, wherein adjacent nucleotides are joined by:

(i) a 3' to 5' (or 5' to 3') phosphodiester linkage; or

- (ii) any chemical bond that results in an arrangement of adjacent nucleobases that mimics the arrangement of nucleobases in naturally occurring nucleic acids; or
- (b) an unbranched sequence or a linear region of a branched sequence containing four or more specifically defined amino acids, w herein the amino acids form a single peptide backbone, i.e. adjacent amino acids are joined by peptide bonds.
- 8. A sequence listing must not include, as a sequence assigned its own sequence identification number, any sequences having fewer than ten specifically defined nucleotides, or fewer than four specifically defined amino acids.

REFERENCES

9. References to the following Standards and resources are of relevance to this Standard:

International Nucleotide Sequence Database Collaboration (INSDC)

http://www.insdc.org/;

International Standard ISO 639-1:2002

Codes for the representation of names of languages - Part 1: Alpha-2 code;

UniProt Consortium http://www.uniprot.org/;

W3C XML 1.0 http://www.w3.org/;

WIPO Standard ST.2 Standard manner for designating calendar dates by using Gregorian calendar;

WIPO Standard ST.3 Recommended standard on two-letter codes for the representation of states,

other entities and intergovernmental organizations;

WIPO Standard ST.16 Recommended standard code for the identification of different kinds of patent

documents;

WIPO Standard ST.25 Standard for the presentation of nucleotide and amino acid sequence listings in

patent applications.

REPRESENTATION OF SEQUENCES

10. Each sequence encompassed by paragraph 7 must be assigned a separate sequence identification number, including a sequence which is identical to a region of a longer sequence. The sequence identification numbers must begin with number 1, and increase consecutively by integers. Where no sequence is present for a sequence identification number, i.e. an intentionally skipped sequence, "000" must be used in place of a sequence (see paragraph 58). The total number of sequences must be indicated in the sequence listing and must equal the total number of sequence identification numbers, whether followed by a sequence or by "000."

Nucleotide sequences

- 11. A nucleotide sequence must be represented only by a single strand, in the 5' to 3' direction from left to right, or in the direction from left to right that mimics the 5' to 3' direction. The designations 5' and 3' or any other similar designations must not be included in the sequence. A double-stranded nucleotide sequence disclosed by enumeration of the residues of both strands must be represented as:
- (a) a single sequence or as two separate sequences, each assigned its own sequence identification number, where the two separatestrands are fully complementary to each other, or
- (b) two separate sequences, each assigned its own sequence identification number, where the two strands are not fully complementary to each other.
- 12. For the purpose of this Standard, the first nucleotide presented in the sequence is residue position number 1. When nucleotide sequences are circular in configuration, applicant must choose the nucleotide in residue position number 1. Numbering is continuous throughout the entire sequence in the 5' to 3' direction, or in the direction that mimics the 5' to 3' direction. The last residue position number must equal the number of nucleotides in the sequence.
- 13. All nucleotides in a sequence must be represented using the symbols set forth in Annex I (see Section 1, Table 1). Only low er case letters must be used. Any symbol used to represent a nucleotide is the equivalent of only one residue.
- 14. The symbol "t" will be construed as thymine in DNA and uracil in RNA. Uracil in DNA or thymine in RNA is considered a modified nucleotide and must be further described in the feature table as provided by paragraph 19.

- 15. Where an ambiguity symbol (representing two or more alternative nucleotides) is appropriate, the most restrictive symbol should be used, as listed in Annex I (section 1, Table 1). For example, if a nucleotide in a given position could be "a" or "g", then "r" should be used, rather than "n". The symbol "n" will be construed as any one of "a", "c", "g", or "t/u" except where it is used with a further description in the feature table. The symbol "n" must not be used to represent anything other than a nucleotide. A single modified or "unknown" nucleotide may be represented by the symbol "n", together with a further description in the feature table, as provided in paragraphs 16, 17, 21, or 93-96. For representation of sequence variants, i.e., alternatives, deletions, insertions, or substitutions, see paragraphs 93 to 100.
- 16. Modified nucleotides should be represented in the sequence as the corresponding unmodified nucleotides, i.e., "a", "c", "g" or "t" w henever possible. Any modified nucleotide in a sequence that cannot otherw ise be represented by any other symbol in Annex I (see Section 1, Table 1), i.e., an "other" nucleotide, such as a non-naturally occurring nucleotide, must be represented by the symbol "n". The symbol "n" is the equivalent of only one residue.
- 17. A modified nucleotide must be further described in the feature table (see paragraph 60 *et seq.*) using the feature key "modified_base" and the mandatory qualifier "mod_base" in conjunction with a single abbreviation from Annex I (see Section 2, Table 2) as the qualifier value; if the abbreviation is "OTHER", the complete unabbreviated name of the modified nucleotide must be provided as the value in a "note" qualifier. For a listing of alternative modified nucleotides, the qualifier value "OTHER" may be used in conjunction with a further "note" qualifier (see paragraphs 97 and 98). The abbreviations (or full names) provided in Annex I (see Section 2, Table 2) referred to above must not be used in the sequence itself.
- 18. A nucleotide sequence including one or more regions of consecutive modified nucleotides that share the same backbone moiety (see paragraph 3(g)(i)(2)), must be further described in the feature table as provided by paragraph 17. The modified nucleotides of each such region may be jointly described in a single INSDFeature element as provided by paragraph 22. The most restrictive unabbreviated chemical name that encompasses all of the modified nucleotides in the range or a list of the chemical names of all the nucleotides in the range must be provided as the value in the "note" qualifier. For example, a glycol nucleic acid sequence containing "a", "c", "g", or "t" nucleobases may be described in the "note" qualifier as "2,3-dihydroxypropyl nucleosides." Alternatively, the same sequence may be described in the "note" qualifier as "2,3-dihydroxypropyladenine, 2,3-dihydroxypropylthymine, 2,3-dihydroxypropylguanine, or 2,3-dihydroxypropylcytosine." Where an individual modified nucleotide in the region includes an additional modification, then the modified nucleotide must also be further described in the feature table as provided in paragraph 17.
- 19. Uracil in DNA or thymine in RNA are considered modified nucleotides and must be represented in the sequence as "t" and be further described in the feature table using the feature key "modified_base", the qualifier "mod_base" with "OTHER" as the qualifier value and the qualifier "note" with "uracil" or "thymine", respectively, as the qualifier value.
- 20. The following examples illustrate the representation of modified nucleotides according to paragraphs 16 to 18 above:

Example 1: Modified nucleotide using an abbreviation from Annex I (see Section 2, Table 2)

Example 2: Modified nucleotide using "OTHER" from Annex I (see Section 2, Table 2)

Example 3: A nucleotide sequence composed of modified nucleotides encompassed by paragraph 3(g)(i)(2) with two individual nucleotides that include a further modification

```
<INSDQualifier value>OTHER</INSDQualifier value>
        </INSDQualifier>
        <INSDQualifier>
            <INSDQualifier name>note</INSDQualifier name>
            <INSDQualifier value>2,3-dihydroxypropyl nucleosides</INSDQualifier value>
        </INSDOualifier>
    </INSDFeature quals>
</INSDFeature>
<INSDFeature>
    <INSDFeature key>modified base</INSDFeature key>
    <INSDFeature location>439</INSDFeature_location>
    <INSDFeature quals>
        <INSDQualifier>
            <INSDQualifier name>mod base/INSDQualifier name>
            <INSDQualifier value>iiINSDQualifier value>
        </INSDOualifier>
    </INSDFeature quals>
</TNSDFeature>
<INSDFeature>
    <INSDFeature_key>modified_base</INSDFeature_key>
    <INSDFeature location>684</INSDFeature location>
    <INSDFeature quals>
        <INSDQualifier>
            <INSDQualifier_name>mod_base</INSDQualifier_name>
            <INSDQualifier value>OTHER</INSDQualifier value>
        </INSDQualifier>
        <INSDOualifier>
            <INSDQualifier name>note</INSDQualifier name>
            <INSDQualifier value>xanthine/INSDQualifier value>
        </INSDQualifier>
    </INSDFeature quals>
</INSDFeature>
```

- 21. Any "unknown" nucleotide must be represented by the symbol "n" in the sequence. An "unknown" nucleotide should be further described in the feature table (see paragraph 60 *et seq.*) using the feature key "unsure". The symbol "n" is the equivalent of only one residue.
- 22. A region containing a known number of contiguous "a", "c", "g", "t", or "n" residues for which the same description applies may be jointly described using a single INSDFeature element with the syntax "x...y" as the location descriptor in the element INSDFeature_location (see paragraphs 64 to 71). For representation of sequence variants, i.e., alternatives, deletions, insertions or substitutions, see paragraphs 93 to 100.
- 23. The following example illustrates the representation of a region of modified nucleotides for which the same description applies, according to paragraph 22 above:

Amino acid sequences

- 24. The amino acids in an amino acid sequence must be represented in the amino to carboxy direction from left to right. The amino and carboxy groups must not be represented in the sequence.
- 25. For the purpose of this Standard, the first amino acid in the sequence is residue position number 1, including amino acids preceding the mature protein, for example, pre-sequences, pro-sequences, pre-pro-sequences and signal sequences. When an amino acid sequence is circular in configuration and the ring consists solely of amino acid residues linked by peptide bonds, i.e., the sequence has no amino and carboxy termini, applicant must choose the amino acid in residue position number 1. Numbering is continuous through the entire sequence in the amino to carboxy direction.
- 26. All amino acids in a sequence must be represented using the symbols set forth in Annex I (see Section 3, Table 3). Only upper case letters must be used. Any symbol used to represent an amino acid is the equivalent of only one residue.

- 27. Where an ambiguity symbol (representing two or more amino acids in the alternative) is appropriate, the most restrictive symbol should be used, as listed in Annex I (Section 3, Table 3). For example, if an amino acid in a given position could be aspartic acid or asparagine, the symbol "B" should be used, rather than "X". The symbol "X" will be construed as any one of "A", "R", "N", "D", "C", "Q", "E", "G", "H", "I", "L", "K", "M", "F", "P", "O", "S", "U", "T", "W", "Y", or "V", except where it is used with a further description in the feature table. The symbol "X" must not be used to represent anything other than an amino acid. A single modified or "unknow n" amino acid may be represented by the symbol "X", together with a further description in the feature table, e.g., as provided by paragraphs 29, 30, 32, or 93-98. For representation of sequence variants, i.e., alternatives, deletions, insertions, or substitutions, see paragraphs 93 to 100.
- 28. Disclosed amino acid sequences separated by internal terminator symbols, represented for example by "Ter" or asterisk "*" or period "." or a blank space, must be included as separate sequences for each amino acid sequence that contains at least four specifically defined amino acids and is encompassed by paragraph 7. Each such separate sequence must be assigned its own sequence identification number. Terminator symbols and spaces must not be included in sequences in a sequence listing (see paragraph 57).
- 29. Modified amino acids, including D-amino acids, should be represented in the sequence as the corresponding unmodified amino acids whenever possible. Any modified amino acid in a sequence that cannot otherwise be represented by any other symbol in Annex I (see Section 3, Table 3), i.e., an "other" amino acid, must be represented by "X". The symbol "X" is the equivalent of only one residue.
- 30. A modified amino acid must be further described in the feature table (see paragraph 60 et seq.). Where applicable, the feature keys "CARBOHYD" or "LIPID" should be used together with the qualifier "NOTE note". The feature key "MOD_RES" should be used for other post-translationally modified amino acids together with the qualifier "note NOTE"; otherwise the feature key "SITE" together with the qualifier "note NOTE" should be used. The value for the qualifier "NOTE note" must either be an abbreviation set forth in Annex I (see Section 4, Table 4), or the complete, unabbreviated name of the modified amino acid. The abbreviations set forth in Table 4 referred to above or the complete, unabbreviated names must not be used in the sequence itself.
- 31. The follow ing examples illustrate the representation of modified amino acids according to paragraph 30 above:

Example 1: Post-translationally modified amino acid

Example 2: Non post-translationally modified amino acid

Example 3: D-amino acid

- 32. Any "unknown" amino acid must be represented by the symbol "X" in the sequence. An "unknown" amino acid designated as "X" must be further described in the feature table (see paragraph 60 et seq.) using the feature key "UNSURE" and optionally the qualifier "NOTE note." The symbol "X" is the equivalent of only one residue.
- 33. The following example illustrates the representation of an "unknown" amino acid according to paragraph 32 above:

34. A region containing a known number of contiguous "X" residues for which the same description applies may be jointly described using the syntax "x..y" as the location descriptor in the element INSDF eature_location (see paragraphs 64 to 70). For representation of sequence variants, i.e., alternatives, deletions, insertions, or substitutions, see paragraphs 93 to 100.

Presentation of special situations

- 35. A sequence disclosed by enumeration of its residues that is constructed as a single continuous sequence from one or more non-contiguous segments of a larger sequence or of segments from different sequences must be included in the sequence listing and assigned its own sequence identification number.
- 36. A sequence that contains regions of specifically defined residues separated by one or more regions of contiguous "n" or "X" residues (see paragraphs 15 and 27, respectively), wherein the exact number of "n" or "X" residues in each region is disclosed, must be included in the sequence listing as one sequence and assigned its own sequence identification number.
- 37. A sequence that contains regions of specifically defined residues separated by one or more gaps of an unknown or undisclosed number of residues must not be represented in the sequence listing as a single sequence. Each region of specifically defined residues that is encompassed by paragraph 7 must be included in the sequence listing as a separate sequence and assigned its own sequence identification number.

STRUCTURE OF THE SEQUENCE LISTING IN XML

- 38. In accordance with paragraph 6 above, an XML instance of a sequence listing file according to this Standard is composed of:
- (a) a general information part, which contains information concerning the patent application to which the sequence listing is directed; and
- (b) a sequence data part, w hich contains one or more sequence data elements, each of w hich, in turn, contain information about one sequence.

An example of a sequence listing is provided in Annex III.

- 39. The sequence listing must be presented in XML 1.0 using the DTD presented in the Annex II "Document Type Definition (DTD) for Sequence Listing".
 - (a) The first line of the XML instance must contain the XML declaration:

```
<?xml version="1.0" encoding="UTF-8"?>.
```

(b) The second line of the XML instance must contain a document type (DOCTYPE) declaration:

```
<!DOCTYPE ST26SequenceListing PUBLIC "-//WIPO//DTD Sequence Listing 1.3//EN" "ST26SequenceListing V1 3.dtd">.
```

- 40. The entire electronic sequence listing must be contained within one file. The file must be encoded using Unicode UTF-8, with the following restrictions:
- (a) the information contained in the elements <code>ApplicantName</code>, <code>InventorName</code> and <code>InventionTitle</code> of the general information part, and the <code>NonEnglishQualifier_value</code> of the sequence data part, may be composed of any valid Unicode characters indicated in the XML 1.0 specification except the Unicode Control code points 0000-001F and 007F-009F. The reserved characters ", &, ', <, and > (Unicode code points 0022, 0026, 0027, 003C and 003E respectively), must be replaced as set forth in paragraph 41; and
- (b) the information contained in all other elements and attributes of the general information part and in all other elements and attributes of the sequence data part must be composed of printable characters (including the space character) from the Unicode Basic Latin code table (i.e., limited to Unicode code points 0020 through 007E see Annex IV). The reserved characters ", &, ', <, and > (Unicode code points 0022, 0026, 0027, 003C and 003E respectively), must be replaced as set forth in paragraph 41.

41. In an XML instance of a sequence listing, numeric character references¹ must not be used and the following reserved characters must be replaced by the corresponding predefined entities when used in a value of an attribute or content of an element:

Reserved Character	Predefined Entities
<	<
>	>
&	&
u	"
,	'

See paragraph 71 for an example. The only character entity references permitted are the predefined entities set forth in this paragraph.

42. All mandatory elements must be populated (except as provided for in paragraph 58 for an intentionally skipped sequence). Optional elements for which content is not available should not appear in the XML instance (except as provided for in paragraph 97 for representation of a deletion in a sequence in the value for the qualifier "replace").

Root element

43. The root element of an XML instance according to this Standard is the element ST26SequenceListing, having the following attributes:

Attribute	Description	Mandatory/Optional
dtdVersion	Version of the DTD used to create this file in the format "V#_#", e.g., "V1_3".	Mandatory
fileName	Name of the sequence listing file.	Optional
softwareName	Name of the software that generated this file.	Optional
softwareVersion	Version of the software that generated this file.	Optional
productionDate	Date of production of the sequence listing file (format "CCYY-MM-DD").	Optional
originalFreeTextLanguageCode	The language code (see reference in paragraph 9 to ISO 639-1:2002) for the single original language in w hich the language-dependent free text qualifiers w ere prepared.	Optional
nonEnglishFreeTextLanguageCode	The language code (see reference in paragraph 9 to ISO 639-1:2002) for the NonEnglishQualifier_value elements	Mandatory w hen a NonEnglishQualifier_value element is present in the sequence listing

44. The following example illustrates the root element ST26SequenceListing, and its attributes, of an XML instance as per paragraph 43 above:

```
<ST26SequenceListing dtdVersion="V1_3" fileName="US11_405455_SEQL.xml"
softwareName="WIPO Sequence" softwareVersion="\frac{1}{2}1.0"\frac{1}{2} productionDate="2022-05-10"
originalFreeTextLanguageCode="de" nonEnglishFreeTextLanguageCode="fr">
{\ldots\}*
</ST26SequenceListing>
```

 $*\{...\}$ represents the general information part and the sequence data part that have not been included in this example.

General information part

45. The elements of the general information part relate to patent application information, as follows:

¹ A numeric character reference refers to a character by its Universal Character Set/Unicode code point, and uses the format: "&#nnnn;" or "&#xhhhh;", where "nnnn" is the code point in decimal form, and "hhhh" is the code point in hexadecimal form.

Element	Description	Mandatory/
		Optional
ApplicationIdentification	The application identification for w hich the sequence listing is submitted	Mandatory when a sequence listing is furnished at any time follow ing the assignment of the application number
The ApplicationIdentification is composed of:		
IPOfficeCode	ST.3 Code of the office of filing	Mandatory
ApplicationNumberText	The application identification as provided by the office of filing (e.g., PCT/IB2013/099999)	Mandatory
FilingDate	The date of filing of the patent application for w hich the sequence listing is submitted (ST.2 format "CCYY-MM-DD", using a 4-digit calendar year, a 2-digit calendar month and a 2-digit day w ithin the calendar month, e.g., 2015-01-31)	Mandatory w hen a sequence listing is furnished at any time follow ing the assignment of a filing date
ApplicantFileReference	A single unique identifier assigned by applicant to identify a particular application, typed in the characters as set forth in paragraph 40 (b)	Mandatory when a sequence listing is furnished at any time prior to assignment of the application number; otherwise, Optional
EarliestPriorityApplicationId entification	The identification of the earliest priority application (also contains IPOfficeCode, ApplicationNumberText and FilingDate, see ApplicationIdentification above)	Mandatory w here priority is claimed
ApplicantName	Name of the first mentioned applicant typed in the characters as set forth in paragraph 40 (a). This element includes the mandatory attribute languageCode as set forth in paragraph 47.	Mandatory
ApplicantNameLatin	Where ApplicantName is typed in characters other than those as set forth in paragraph 40 (b), a translation or transliteration of the name of the first mentioned applicant must also be typed in characters as set forth in paragraph 40 (b)	Mandatory where ApplicantName contains non-Latin characters
InventorName	Name of the first mentioned inventor typed in the characters as set forth in paragraph 40 (a). This element includes the mandatory attribute languageCode as set forth in paragraph 47.	Optional
InventorNameLatin	Where InventorName is typed in characters other than those as set forth in paragraph 40 (b), a translation or transliteration of the first mentioned inventor may also be typed in characters as set forth in paragraph 40 (b)	Optional

Hement	Description	Mandatory/ Optional
InventionTitle	Title of the invention typed in the characters as set forth in paragraph 40 (a) in the language of filing. A translation of the title of the invention into additional languages may be typed in the characters as set forth in paragraph 40 (a) using additional InventionTitle elements. This element includes the mandatory attribute languageCode as set forth in paragraph 48. The title of invention is preferably should be betw een two to seven words.	Mandatory in the language of filing. Optional for additional languages.
SequenceTotalQuantity	The total number of all sequences in the sequence listing including intentionally skipped sequences (also know n as empty sequences) (see paragraph 10).	Mandatory

46. The following examples illustrate the presentation of the general information part of the sequence listing as per paragraph 45 above:

Example 1: Sequence listing filed prior to assignment of the application identification and filing date

```
<?xml version="1.0" encoding="UTF-8"?>
<!DOCTYPE ST26SequenceListing PUBLIC "-//WIPO//DTD Sequence Listing 1.3//EN"</pre>
"ST26SequenceListing V1 3.dtd">
<ST26SequenceListing dtdVersion="V1 3" fileName="Invention SEQL.xml"
softwareName="WIPO Sequence" softwareVersion="1.0" productionDate="2022-05-10"
originalFreeTextLanguageCode="en" nonEnglishFreeTextLanguageCode="jage">
    <ApplicantFileReference>AB123</ApplicantFileReference>
    <EarliestPriorityApplicationIdentification>
        <IPOfficeCode>IB</IPOfficeCode>
        <ApplicationNumberText>PCT/IB2013/099999/ApplicationNumberText>
        <FilingDate>2014-07-10</FilingDate>
    </EarliestPriorityApplicationIdentification>
    <ApplicantName languageCode="en">GENOS Co., Inc.</ApplicantName>
    <InventorName languageCode="en">Keiko Nakamura</InventorName>
    <InventionTitle languageCode="en">SIGNAL RECOGNITION PARTICLE RNA AND
PROTEINS</InventionTitle>
    <SequenceTotalQuantity>9</SequenceTotalQuantity>
    <SequenceData sequenceIDNumber="1"> { ...}* </ SequenceData>
    <SequenceData sequenceIDNumber="2"> { ...} </sequenceData>
    <SequenceData sequenceIDNumber="3"> { ...} </sequenceData>
    <SequenceData sequenceIDNumber="4"> { ...} </sequenceData>
    <SequenceData sequenceIDNumber="5"> { ...} </sequenceData>
    <SequenceData sequenceIDNumber="6"> {...} </sequenceData>
    <SequenceData sequenceIDNumber="7"> { . . . } </sequenceData>
    <SequenceData sequenceIDNumber="8"> { ...} </sequenceData>
    <SequenceData sequenceIDNumber="9"> { ...} </sequenceData>
</ST26SequenceListing>
```

 $*\{...\}$ represents relevant information for each sequence that has not been included in this example.

Example 2: Sequence listing filed after assignment of the application identification and filing date

```
<IPOfficeCode>IB</IPOfficeCode>
         <ApplicationNumberText>PCT/IB2014/099999/ApplicationNumberText>
         <FilingDate>2014-07-10</FilingDate>
    </EarliestPriorityApplicationIdentification>
    <ApplicantName languageCode="en">GENOS Co., Inc.</ApplicantName>
    <InventorName languageCode="en">Keiko Nakamura</InventorName>
    <InventionTitle languageCode="en">SIGNAL RECOGNITION PARTICLE RNA AND
PROTEINS</InventionTitle>
    <SequenceTotalQuantity>9</sequenceTotalQuantity>
    <SequenceData sequenceIDNumber="1"> { ...}* </sequenceData>
<SequenceData sequenceIDNumber="2"> { ...} </sequenceData>
    <SequenceData sequenceIDNumber="3"> { ...} </sequenceData>
    <SequenceData sequenceIDNumber="4"> { ...} </sequenceData>
    <SequenceData sequenceIDNumber="5"> { ...} </SequenceData>
    <SequenceData sequenceIDNumber="6"> { ...} </sequenceData>
    <SequenceData sequenceIDNumber="7"> { ...} </sequenceData>
    <SequenceData sequenceIDNumber="8"> { . . . } </sequenceData>
<SequenceData sequenceIDNumber="9"> { . . . . . . . . . . . . </sequenceData>
</ST26SequenceListing>*
{...} represents relevant information for each sequence that has not been included in
```

- this example.
- The name of the applicant and, optionally, the name of the inventor must be indicated in the element ApplicantName and InventorName, respectively, as they are generally referred to in the language in which the application is filed. The appropriate language code (see reference in paragraph 9 to ISO 639-1:2002) must be indicated in the languageCode attribute for each element. Where the applicant name indicated contains characters other than those of the Latin alphabet as set forth in paragraph 40 (b), a transliteration or translation of the applicant name must also be indicated in characters of the Latin alphabet in the element ApplicantNameLatin. Where the inventor name indicated contains characters other than those of the Latin alphabet, a transliteration or a translation of the inventor name may also be indicated in characters of the Latin alphabet in the element InventorNameLatin.
- The title of the invention must be indicated in the element InventionTitle in the language of filing and may also be indicated in additional languages using multiple InventionTitle elements (see table in paragraph 45). The appropriate language code (see reference in paragraph 9 to ISO 639-1:2002) must be indicated in the languageCode attribute of the element.
- 49 The following example illustrates the presentation of names and title of the invention as per paragraphs 47 and 48 above:

Example: Applicant name and inventor name are each presented in Japanese and Latin characters and the title of the invention is presented in Japanese, English and French

```
<a href="mailto:</a> <a href="mailto:ApplicantName">出願製菓株式会社</a></a>/ApplicantName>
<ApplicantNameLatin>Shutsuqan Pharmaceuticals Kabushiki Kaisha/ApplicantNameLatin>
<InventorName languageCode="ja">特許太郎</InventorName>
<InventorNameLatin>Taro Tokkyo</InventorNameLatin>
<InventionTitle languageCode="ja">efg タンパク質をコードするマウス abcd-1 遺伝子
</InventionTitle>
<InventionTitle languageCode="en">Mus musculus abcd-1 gene for efg
protein</InventionTitle>
<InventionTitle languageCode="fr">Gène abcd-1 de Mus musculus pour protéine
efg</InventionTitle>
```

Sequence data part

- The sequence data part must be composed of one or more SequenceData elements, each element containing information about one sequence.
- Each SequenceData element must have a mandatory attribute sequenceIDNumber, in w hich the sequence identification number (see paragraph 10) for each sequence is contained. For example:

```
<SequenceData sequenceIDNumber="1">
```

The SequenceData element must contain a dependent element INSDSeq, consisting of further dependentelements as follows:

Element	Description	Description Mandatory/NotIncluded	
		Sequences	Intentionally Skipped Sequences
INSDSeq_length	Length of the sequence	Mandatory	Mandatory w ith no value
INSDSeq_moltype	Molecule type	Mandatory	Mandatory w ith no value
INSDSeq_division	Indication that a sequence is related to a patent application	Mandatory w ith the value "PAT"	Mandatory w ith no value
INSDSeq_feature- table	List of annotations of the sequence	Mandatory	Must NOT be included
INSDSeq_sequence	Sequence	Mandatory	Mandatory w ith the value "000"

53. The element ${\tt INSDSeq_length}$ must disclose the number of nucleotides or amino acids of the sequence contained in the ${\tt INSDSeq}$ sequence element. For example:

```
<INSDSeq length>8</INSDSeq length>
```

54. The element INSDSeq_moltype must disclose the type of molecule that is being represented. For nucleotide sequences, including nucleotide analogue sequences, the molecule type must be indicated as DNA or RNA. For amino acid sequences, the molecule type must be indicated as AA. (This element is distinct from the qualifiers "mol_type" and "MOL_TYPE" discussed in paragraphs 55 and 84). For example:

```
<INSDSeq_moltype>AA</INSDSeq_moltype>
```

- 55. For a nucleotide sequence that contains both DNA and RNA segments of one or more nucleotides, the molecule type must be indicated as DNA. The combined DNA/RNA molecule must be further described in the feature table, using the feature key "source" and the mandatory qualifier "organism" with the value "synthetic construct" and the mandatory qualifier "mol_type" with the value "other DNA". Each DNA and RNA segment of the combined DNA/RNA molecule must be further described with the feature key "misc_feature" and the qualifier "note", which indicates whether the segment is DNA or RNA.
- 56. The following example illustrates the description of a nucleotide sequence containing both DNA and RNA segments as per paragraph 55 above:

```
<INSDSeq>
    <INSDSeq length>120</INSDSeq length>
    <INSDSeq moltype>DNA</INSDSeq moltype>
    <INSDSeq_division>PAT</INSDSeq_division>
    <INSDSeq feature-table>
        <INSDFeature>
            <INSDFeature_key>source</INSDFeature_key>
            <INSDFeature_location>1..120</INSDFeature_location>
<INSDFeature_quals>
                <INSDQualifier>
                    <INSDQualifier name>organism</INSDQualifier name>
                    <INSDQualifier value>synthetic construct</INSDQualifier value>
                </INSDQualifier>
                <INSDQualifier>
                    <INSDQualifier_name>mol_type</INSDQualifier_name>
                    <INSDQualifier value>other DNA</INSDQualifier value>
                </INSDOualifier>
            </INSDFeature_quals>
        </INSDFeature>
        <INSDFeature>
            <INSDFeature key>misc feature</INSDFeature key>
            <INSDFeature_location>1..60</INSDFeature_location>
            <INSDFeature quals>
                <INSDQualifier>
                    <INSDQualifier_name>note</INSDQualifier_name>
                    <INSDQualifier value>DNA</INSDQualifier value>
                </INSDQualifier>
            </INSDFeature quals>
        </INSDFeature>
        <INSDFeature>
            <INSDFeature key>misc feature/INSDFeature key>
            <INSDFeature location>61..120</INSDFeature location>
```

- 57. The element INSDSeq_sequence must disclose the sequence. Only the appropriate symbols set forth in Annex I (see Section 1, Table 1 and Section 3, Table 3) must be included in the sequence. The sequence must not include numbers, punctuation or w hitespace characters.
- 58. An intentionally skipped sequence must be included in the sequence listing and represented as follows:
- (a) the element SequenceData and its attribute sequenceIDNumber, with the sequence identification number of the skipped sequence provided as the value;
- (b) the elements ${\tt INSDSeq_length, INSDSeq_moltype, INSDSeq_division, present but with no value provided:}$
 - (c) the element INSDSeq feature-table must not be included; and
 - (d) the element INSDSeq sequence with the string "000" as the value.
- 59. The following example illustrates the representation of an intentionally skipped sequence as per paragraph 58 above:

Feature table

- 60. The feature table contains information on the location and roles of various regions within a particular sequence. A feature table is required for every sequence, except for any intentionally skipped sequence, in which case it must not be included. The feature table is contained in the element INSDSeq_feature-table, which consists of one or more INSDFeature elements.
- 61. Each INSDFeature element describes one feature, and consists of dependent elements as follows:

Element	Description	Mandatory/Optional
INSDFeature_key	A w ord or abbreviation indicating a feature	Mandatory
INSDFeature_location	Region of the sequence w hich corresponds to the feature	Mandatory
INSDFeature_quals	Qualifier containing auxiliary information about a feature	Mandatory w here the feature key requires one or more qualifiers, e.g., source; otherwise, Optional

Feature keys

62. Annex I contains an exclusive listing of feature keys that must be used under this Standard, along with an exclusive listing of associated qualifiers and an indication as to whether those qualifiers are mandatory or optional. Section 5 of Annex I provides the exclusive listing of feature keys for nucleotide sequences and Section 7 provides the exclusive listing of feature keys for amino acid sequences.

Mandatory feature keys

63. The "source" feature key is mandatory for all nucleotide sequences and the "SOURCE" feature key is mandatory for all amino acid sequences, except for any intentionally skipped sequence. Each sequence must have a single "source" er "SOURCE" feature key spanning the entire sequence. Where a sequence originates from multiple sources, those sources may be further described in the feature table, using the feature key "misc_feature" and the qualifier "note" for nucleotide sequences, and the feature key "REGION" and the qualifier "NOTE note" for amino acid sequences.

Feature location

- 64. The mandatory element INSDFeature_location must contain at least one location descriptor, which defines a site or a region corresponding to a feature of the sequence in the INSDSeq_sequence element. Amino acid sequences must contain one and only one location descriptor in the mandatory INSDFeature_location element. Nucleotide sequences may have more than one location descriptor in the mandatory INSDFeature_location element when used in conjunction with one or more location operator(s) (see paragraphs 67 to 70).
- 65. The location descriptor can be a single residue number, a region delimiting a contiguous span of residue numbers, or a site or region that extends beyond the specified residue or span of residues. The location descriptor must not include numbering for residues beyond the range of the sequence in the <code>INSDSeq_sequence</code> element. For nucleotide sequences only, a location descriptor can be a site betw een two adjacent residue numbers. Multiple location descriptors must be used in conjunction with a location operator when a feature corresponds to discontinuous sites or regions of a nucleotide sequence (see paragraphs 67 to 70).
- 66. The syntax for each type of location descriptor is indicated in the table below, where x and y are residue numbers, indicated as positive integers, not greater than the length of the sequence in the $INSDSeq_sequence$ element, and x is less than y.
 - (a) Location descriptors for nucleotide and amino acid sequences:

Location descriptor type	Syntax	Description
Single residue number	Х	Points to a single residue in the sequence.
Residue numbers delimitating a sequence span	ху	Points to a continuous range of residues bounded by and including the starting and ending residues.
Residues before the first or beyond the last specified residue number	<x< td=""><td>Points to a region including a specified residue or span of residues and extending beyond a specified residue. The '<' and '>' symbols may be used with a single residue or the starting and ending residue numbers of a span of residues to indicate that a feature extends beyond the specified residue number.</td></x<>	Points to a region including a specified residue or span of residues and extending beyond a specified residue. The '<' and '>' symbols may be used with a single residue or the starting and ending residue numbers of a span of residues to indicate that a feature extends beyond the specified residue number.

(b) Location descriptors for nucleotide sequences only:

Location descriptor type	Syntax	Description
A site between two	x^y	Points to a site betw een two adjoining nucleotides, e.g.,
adjoining nucleotides		endonucleolytic cleavage site. The position numbers for the
		adjacent nucleotides are separated by a carat (^). The permitted
		formats for this descriptor are x^x+1 (for example 55^56), or, for
		circular nucleotides, x^1, w here "x" is the full length of the
		molecule, i.e. 1000^1 for circular molecule w ith length 1000.

(c) Location descriptors for amino acid sequences only:

Location descriptor type	Syntax	Description
Residue numbers joined	ху	Points to amino acids joined by an intrachain linkage when used
by an intrachain cross-link		w ith a feature that indicates an intrachain cross-link, such as
		"CROSSLNK" or "DISULFID".

67. The INSDFeature_location element of nucleotide sequences may contain one or more location operators. A location operator is a prefix to either one location descriptor or a combination of location descriptors corresponding to a single but discontinuous feature, and specifies where the location corresponding to the feature on the indicated sequence is found or how the feature is constructed. A list of location operators is provided below with their definitions. Location operators can be used for nucleotides only.

Location syntax	Location description
<pre>join(location, location,, location)</pre>	The indicated locations are joined (placed end-to- end) to formone contiguous sequence.
<pre>order(location, location,, location)</pre>	The elements are found in the specified order but nothing is implied about w hether joining those elements is reasonable.

complement(location)	Indicates that the feature is located on the strand
	complementary to the sequence span specified by the location descriptor, when read in the 5' to
	3' direction or in the direction that mimics the 5' to
	3' direction.

- 68. The join and order location operators require that at least two comma-separated location descriptors be provided. Location descriptors involving sites between two adjacent residues, i.e. x^y, must not be used within a join or order location. Use of the join location operator implies that the residues described by the location descriptors are physically brought into contact by biological processes (for example, the exons that contribute to a coding region feature).
- 69. The location operator "complement" can be used in combination with either "join" or "order" within the same location. Combinations of "join" and "order" within the same location must not be used.
- 70. The following examples illustrate feature locations, as per paragraphs 64 to 69 above:
 - (a) locations for nucleotide and amino acid sequences:

Location Example	Description
4 67	Points to residue 467 in the sequence.
340565	Points to a continuous range of residues bounded by and including residues 340 and 565.
<1	Points to a feature location before the first residue.
<345500	Indicates that the exact low er boundary point of a feature is unknow n. The location begins at some residue previous to 345 and continues to and includes residue 500.
<1888	Indicates that the feature starts before the first sequenced residue and continues to and includes residue 888.
1>888	Indicates that the feature starts at the first sequenced residue and continues beyond residue 888.
<1>888	Indicates that the feature starts before the first sequenced residue and continues beyond residue 888.

(b) locations for nucleotide sequences only:

Location example	Description
123^124	Points to a site betw een residues 123 and 124.
join(1278,134202)	Indicates that regions 12 to 78 and 134 to 202 should be joined to formone contiguous sequence.
complement(34126)	Starts at the nucleotide complementary to 126 and finishes at the nucleotide complementary to nucleotide 34 (the feature is on the strand complementary to the presented strand).
complement(join(26914571, 49185163))	Joins nucleotides 2691 to 4571 and 4918 to 5163, then complements the joined segments (the feature is on the strand complementary to the presented strand).
<pre>join(complement(49185163), complement(26914571))</pre>	Complements regions 4918 to 5163 and 2691 to 4571, then joins the complemented segments (the feature is on the strand complementary to the presented strand).

(c) locations for amino acid sequences only:

Location example	Description
340565	Indicates that the amino acids at positions 340 and 565 are joined
	by an intrachain linkage when used with a feature that indicates
	an intrachain cross-link, such as "CROSSLNK" or "DISULFID".

71. In an XML instance of a sequence listing, the characters "<" and ">" in a location descriptor must be replaced by the appropriate predefined entities (see paragraph 41). For example:

```
Feature location "<1":
    <INSDFeature_location>&lt;1</INSDFeature_location>
Feature location "1..>888":
    <INSDFeature location>1..&qt;888</INSDFeature location>
```

Feature qualifiers

- 72. Qualifiers are used to supply information about features in addition to that conveyed by the feature key and feature location. There are three types of value formats to accommodate different types of information conveyed by qualifiers, namely:
 - (a) free text (see paragraphs 85 to 87);
 - (b) controlled vocabulary or enumerated values (e.g., a number or date); and
 - (c) sequences.
- 73. Section 6 of Annex I provides the exclusive listing of qualifiers and their specified value formats, if any, for each nucleotide sequence feature key and Section 8 provides the exclusive listing of qualifiers for each amino acid sequence feature key.
- 74. Any sequence encompassed by paragraph 7 which is provided as a qualifier value must be separately included in the sequence listing and assigned its own sequence identification number (see paragraph 10).

Mandatory feature qualifiers

75. One mandatory feature key, i.e., "source" for nucleotide sequences and "SOURCE" for amino acid sequences, requires two mandatory qualifiers, "organism" and "mol_type" for nucleotide sequences and "ORGANISM" and "MOL_TYPE" for amino acid sequences. Some optional feature keys also require mandatory qualifiers.

Qualifier elements

76. The element INSDFeature_quals contains one or more INSDQualifier elements. Each INSDQualifier element represents a single qualifier and consists of three dependent elements as follows:

Element	Description	Mandatory/Optional
INSDQualifier_name	Name of the qualifier (see Annex I, Sections 6 and 8)	Mandatory
INSDQualifier_value	Value of the qualifier, if any, in the specified format (see Annex I, Sections 6 and 8) and composed in the characters as set forth in paragraph 40(b).	Mandatory, w hen specified (see paragraph 87 and Annex I, Sections 6 and 8)
NonEnglishQualifier_value	Value of the qualifier, if any, in the specified format (see Annex I, Sections 6 and 8) and composed in the characters as set forth in paragraph 40(a).	Mandatory, when specified (see paragraph 87 and Annex I, Sections 6 and 8)

- 77. The organism qualifier, i.e., "organism" for nucleotide sequences (see Annex I, Section 6) and "ORGANISM organism" for amino acid sequences (see Annex I, Section 8) must disclose the source, i.e., a single organism or origin, of the sequence. Organism designations should be selected from a taxonomy database.
- 78. If the sequence is naturally occurring and the source organism has a Latin genus and species designation, that designation must be used as the qualifier value. The preferred English common name may be specified using the qualifier "note" for nucleotide sequences and the qualifier "NOTE" for amino acid sequences, but must not be used in the organism qualifier value.
- 79. The following examples illustrate the source of a sequence as per paragraphs 77 and 78 above:

Example 1: Source for a nucleotide sequence

Example 2: Source for an amino acid sequence

```
<INSDSeq feature-table>
    <INSDFeature>
        <INSDFeature key>source/INSDFeature key>
        <INSDFeature location>1..174</INSDFeature location>
        <INSDFeature quals>
            <INSDQualifier>
                <INSDQualifier name>ORCANISMorganism/INSDQualifier name>
                <INSDQualifier_value>Homo sapiens/INSDQualifier value>
            </INSDOualifier>
            <INSDOualifier>
                <INSDQualifier_name><mark>+OL_TYPE</mark>mol_type</INSDQualifier_name>
                <INSDQualifier_value>protein</INSDQualifier value>
            </INSDQualifier>
        </INSDFeature_quals>
    </INSDFeature>
</INSDSeq feature-table>
```

80. If the sequence is naturally occurring and the source organism has a known Latin genus, but the species is unspecified or unidentified, then the organism qualifier value must indicate the Latin genus followed by "sp." For example:

```
<INSDQualifier_name>organism</INSDQualifier_name>
<INSDQualifier_value>Bacillus sp.</INSDQualifier_value>
```

81. If the sequence is naturally occurring, but the Latin organism genus and species designation is unknown, then the organism qualifier value must be indicated as "unidentified". Any known taxonomic information should be indicated in the qualifier "note" for nucleotide sequences and the qualifier "NOTE note" for amino acid sequences. For example:

```
<INSDQualifier_name>organism</INSDQualifier_name>
<INSDQualifier_value>unidentified</INSDQualifier_value>
<INSDQualifier_name>note</INSDQualifier_name>
<INSDQualifier_value>bacterium_B8</INSDQualifier_value>
```

82. If the sequence is naturally occurring and the source organism does not have a Latin genus and species designation, such as a virus, then another acceptable scientific name (e.g., "Canine adenovirus type 2") must be used as the organism qualifier value. For example:

```
<INSDQualifier_name>organism</INSDQualifier_name>
<INSDQualifier_value>Canine_adenovirus_type_2</INSDQualifier_value>
```

83. If the sequence is not naturally occurring, the organism qualifier value must be indicated as "synthetic construct". Further information with respect to the way the sequence was generated may be specified using the qualifier "note" for nucleotide sequences and the qualifier "NOTE note" for amino acid sequences. For example:

- 84. The "mol_type" qualifier for nucleotide sequences (see Annex I, Section 6) and "MOL_TYPE mol type" qualifier for amino acid sequences (see Annex I, Section 8) must disclose the type of molecule represented in the sequence. These qualifiers are distinct from the element INSDSeq moltype discussed in paragraph 54:
- (a) For a nucleotide sequence, the "mol_type" qualifier value must be one of the follow ing: "genomic DNA", "genomic RNA", "tRNA", "tRNA", "other RNA", "other DNA", "transcribed RNA", "viral cRNA", "unassigned DNA", or "unassigned RNA". If the sequence is not naturally occurring, i.e. the value of the "organism" qualifier is "synthetic construct", the "mol_type" qualifier value must be either "other RNA" or "other DNA";
 - (b) For an amino acid sequences, the "mol_typeMOL_TYPE" qualifier value is "protein".

Free text

- 85. Free text, as indicated in paragraph 3 (n), is a type of value format for certain qualifiers presented in the form of a descriptive text phrase or other specified format (as indicated in Annex I).
- 86. The use of free text must be limited to a few short terms indispensable for the understanding of a characteristic of the sequence. For each qualifier, the free text must not exceed 1000 characters.
- 87. Language-dependent free text, as indicated in paragraph 3 (o), is the free text value of certain qualifiers that is language-dependent in that it may require translation for national, regional or international procedures. Qualifiers for nucleotide sequences with a language-dependent free text value format are identified in Annex I, Section 6, Table 5. Qualifiers for amino acid sequences with a language-dependent free text value format are identified in Annex I, Section 8, Table 6.
- (a) Language-dependent free text must be presented in the <code>INSDQualifier_value</code> element in English, or in the <code>NonEnglishQualifier_value</code> element in a language other than English, or in both elements. Note that if an organism name is a Latin genus and species name, no translation is required. Technical terms and proper names originating from non-English w ords that are used internationally are considered English for the purpose of the value of the <code>INSDQualifier_value</code> element (e.g., 'in vitro', 'in vivo').
- (b) If a NonEnglishQualifier_value element is present in a sequence listing, the appropriate language code (see reference in paragraph 9 to ISO 639-1:2002) must be indicated in the nonEnglishFreeTextLanguageCode attribute in the root element (see paragraph 43). All NonEnglishQualifier_value elements in a single sequence listing must have values in the language indicated in the nonEnglishFreeTextLanguageCode attribute. The NonEnglishQualifier_value element is permitted only for qualifiers that have a language-dependent free text value format.
- (c) Where <code>NonEnglishQualifier_value</code> and <code>INSDQualifier_value</code> are both present for a single qualifier, the information contained in the two elements must be equivalent. One of the follow ing conditions must be true: <code>NonEnglishQualifier_value</code> contains a translation of the value of <code>INSDQualifier_value</code>; or, <code>INSDQualifier_value</code> contains a translation of the value of <code>NonEnglishQualifier_value</code>; or, both elements contain a translation of the qualifier value from the language specified in the <code>originalFreeTextLanguageCode</code> attribute (see paragraph 43).
- (d) For language-dependent qualifiers, the INSDQualifier element may include an optional attribute id. The value of this attribute must be in the format "q" followed by a positive integer, e.g. "q23", and must be unique to one INSDQualifier element, i.e. the attribute value must only be used once in a sequence listing file.
- 88. The following examples illustrate the presentation of language-dependent free text as discussed in paragraph 87.

Example 1: language-dependent free text in an INSDQualifier_value element:

Example 2: language_dependent free text in an INSDQualifier_value element and a NonEnglishQualifier value element:

Example 3: language-dependent free text in a NonEnglishQualifier value element:

Coding sequences

- 89. The "CDS" feature key may be used to identify coding sequences, i.e., sequences of nucleotides which correspond to the sequence of amino acids in a protein and the stop codon. The location of the "CDS" feature in the mandatory element INSDFeature location must include the stop codon.
- 90. The "transl_table" and "translation" qualifiers may be used with the "CDS" feature key (see Annex I). Where the "transl_table" qualifier is not used, the use of the Standard Code Table (see Annex I, Section 9, Table 7) is assumed.
- 91. The "transl_except" qualifier must be used with the "CDS" feature key and the "translation" qualifier to identify a codon that encodes either pyrrolysine or selenocysteine.
- 92. An amino acid sequence encoded by the coding sequence and disclosed in a "translation" qualifier that is encompassed by paragraph 7 must be included in the sequence listing and assigned its own sequence identification number. The sequence identification number assigned to the amino acid sequence must be provided as the value in the qualifier "protein_id" with the "CDS" feature key. The "ORCANISMorganism" qualifier of the "SOURCESource" feature key for the amino acid sequence must be identical to that of its coding sequence. For example:

```
<INSDFeature>
    <INSDFeature key>CDS</INSDFeature key>
    <INSDFeature location>1..507</INSDFeature location>
    <INSDFeature_quals>
        <INSDQualifier>
            <INSDQualifier name>transl table</INSDQualifier name>
            <INSDQualifier value>11</INSDQualifier value>
        </INSDOualifier>
        <INSDOualifier>
           <INSDQualifier name>translation</INSDQualifier name>
           <INSDQualifier_value>MLVHLERTTIMFDFSSLINLPLIWGLLIAIAVLLYILMDGFDLGIGILL
           PFAPSDKCRDHMISSIAPFWDGNETWLVLGGGGLFAAFPLAYSILMPAFYIPIIIMLLGLIVRGVSFEFR
           FKAEGKYRRLWDYAFHFGSLGAAFCQGMILGAFIHGVEVNGRNFSGGQLM
           </INSDQualifier value>
        </INSDQualifier>
        <INSDQualifier>
        <INSDQualifier name>protein id</INSDQualifier name>
        <INSDQualifier value>89</INSDQualifier value>
        </INSDQualifier>
    </INSDFeature_quals>
</INSDFeature>
```

Variants

93. A primary sequence and any variant of that sequence, each disclosed by enumeration of their residues and encompassed by paragraph 7, must each be included in the sequence listing and assigned their own sequence identification number.

- 94. Any variant sequence, disclosed as a single sequence with enumerated alternative residues at one or more positions, must be included in the sequence listing and should be represented by a single sequence, wherein the enumerated alternative residues are represented by the most restrictive ambiguity symbol (see paragraphs 15 and 27).
- 95. Any variant sequence, disclosed only by reference to deletion(s), insertion(s), or substitution(s) in a primary sequence in the sequence listing, should be included in the sequence listing. Where included in the sequence listing, such a variant sequence:
- (a) may be represented by annotation of the primary sequence, where it contains variation(s) at a single location or multiple distinct locations and the occurrence of those variations are independent;
- (b) should be represented as a separate sequence and assigned its own sequence identification number, where it contains variations at multiple distinct locations and the occurrence of those variations are interdependent; and
- (c) must be represented as a separate sequence and assigned its own sequence identification number, where it contains an inserted or substituted sequence that contains in excess of 1000 residues (see paragraph 86).
- 96. The table below indicates the proper use of feature keys and qualifiers for nucleic acid and amino acid sequence variants:

Type of sequence	Feature Key	Qualifier	Use
Nucleic acid	variation	replace or note	Naturally occurring mutations and polymorphisms, e.g., alleles, RFLPs.
Nucleic acid	misc_difference	replace or note	Variability introduced artificially, e.g., by genetic manipulation or by chemical synthesis.
Amino acid	VAR_SEQ	NOTE <mark>note</mark>	Variant produced by alternative splicing, alternative promoter usage, alternative initiation and ribosomal frameshifting.
Amino acid	VARIANT	NOTE note	Any type of variant for which VAR_SEQ is not applicable.

- 97. Annotation of a sequence for a specific variant must include a feature key and qualifier, as indicated in the table above, and the feature location. The value for the "replace" qualifier must be only a single alternative nucleotide or nucleotide sequence using only the symbols in set forth Section 1, Table 1, or empty. A listing of alternative residues may be provided as the value in the "note" or "NOTE" qualifier. In particular, a listing of alternative amino acids must be provided as the value in the "note" qualifier where "X" is used in a sequence, but and represents a value a subgroup other than "any one of 'A', 'R', 'N', 'D', 'C', 'Q', 'E', 'G', 'H', 'I', 'L', 'K', 'M', 'F', 'P', 'O', 'S', 'U', 'T', 'W', 'Y', or 'V''' (see paragraph 27). A deletion must be represented by an empty qualifier value for the "replace" qualifier or by an indication in the "note" or "NOTE" qualifier that the residue may be deleted. An inserted or substituted residue(s) must be provided in the "replace" or "note", or "NOTE" qualifier. The value format for the "replace" and "note" and "NOTE" qualifiers is free text and must not exceed 1000 characters, as provided in paragraph 86. See paragraph 100 for sequences encompassed by paragraph 7 that are provided as an insertion or a substitution in a qualifier value.
- 98. The symbols set forth in Annex I (see Sections 1 to 4, Tables 1 to 4, respectively) should be used to represent variant residues where appropriate. For the "note" or "NOTE" qualifier, where the variant residue is a modified residue not set forth in Tables 2 or 4 of Annex I, the complete unabbreviated name of the modified residue must be provided as the qualifier value. Modified residues must be further described in the feature table as provided in paragraph 17 or 30.
- 99. The following examples illustrate the representation of variants as per paragraphs 95 to 98 above:

Example 1: Feature key "misc_difference" for enumerated alternative nucleotides. The "n" at position 53 of the sequence can be one of five alternative nucleotides.

Example 2: Feature key "misc_difference" for a deletion in a nucleotide sequence. The nucleotide at position 413 of the sequence is deleted.

Example 3: Feature key "misc_difference" for an insertion in a nucleotide sequence. The sequence "atgccaaatat" is inserted between positions 100 and 101 of the primary sequence.

Example 4: Feature key "variation" for a substitution in a nucleotide sequence. A cytosine replaces the nucleotide given in position 413 of the sequence.

Example 5: Feature key "VARIANT" for a substitution in an amino acid sequence. The amino acid given in position 100 of the sequence can be replaced by I, A, F, Y, alle, Melle, or Nle.

```
<INSDFeature>
   <INSDFeature key>VARIANT</INSDFeature key>
   <INSDFeature location>100</INSDFeature location>
   <INSDFeature_quals>
      <INSDQualifier>
          <INSDQualifier name>NOTEnote
          <INSDQualifier_value>I, A, F, Y, alle, Melle, or Nle
        </INSDQualifier value>
      </INSDQualifier>
   </INSDFeature quals>
</INSDFeature>
<INSDFeature>
   <INSDFeature_key>MOD_RES</INSDFeature_key>
   <INSDFeature_location>100</INSDFeature location>
   <INSDQualifier name>NOTEnote
```

Example 6: Feature key "VARIANT" for a substitution in an amino acid sequence. The amino acid given in position 100 of the sequence can be replaced by any amino acid except for Lys, Arg or His.

100. A sequence encompassed by paragraph 7 that is provided as an insertion or a substitution in a qualifier value for a primary sequence annotation must also be included in the sequence listing and assigned its own sequence identification number.

[Annex I of ST.26 follows]

ANNEX I

CONTROLLED VOCABULARY



Proposal presented by the Sequence Listings Task Force for consideration and approval at CWS/9Revision approved by the Committee on WIPO Standards (CWS) at its eighth session on December 4, 2020

TABLE OF CONTENTS

SECTION 1:	LIST OF NUCLEOTIDES	26
	LIST OF MODIFIED NUCLEOTIDES	
SECTION 3:	LIST OF AMINO ACIDS	28
SECTION 4:	LIST OF MODIFIED AMINO ACIDS	29
SECTION 5:	FEATURE KEYS FOR NUCLEOTIDE SEQUENCES	30
SECTION 6:	QUALIFIERS FOR NUCLEOTIDE SEQUENCES	47
SECTION 7:	FEATURE KEYS FOR AMINO ACID SEQUENCES	68
SECTION 8:	QUALIFIERS FOR AMINO ACID SEQUENCES	74
SECTION 9:	GENETIC CODE TABLES	75

SECTION 1: LIST OF NUCLEOTIDES

The nucleotide base codes symbols to be used in sequence listings are presented in Table 1. The symbol "t" will be construed as thymine in DNA and uracil in RNA when it is used with no further description. Where an ambiguity symbol (representing two or more bases in the alternative) is appropriate, the most restrictive symbol should be used. For example, if a base in a given position could be "a or g," then "r" should be used, rather than "n". The symbol "n" will be construed as "a or c or g or t/u" when it is used with no further description.

Table 1: List of nucleotides symbols

Symbol	Nucle otide Name <mark>Definition</mark>
а	adenine
С	cytosine
g	guanine
t	thymine in DNA/uracil in RNA (t/u)
m	a or c
r	a or g
W	a or t/u
S	c or g
У	c or t/u
k	g or t/u
V	a or c or g; not t/u
h	a or c or t/u; not g
d	a or g or t/u; not c
b	c or g or t/u; not a
n	a or c or g or t/u; "unknow n" or "other"

SECTION 2: LIST OF MODIFIED NUCLEOTIDES

The abbreviations listed in Table 2 are the only permitted values for the mod_base qualifier. Where a specific modified nucleotide is not present in the table below, then the abbreviation "OTHER" must be used as its value. If the abbreviation is "OTHER", then the complete unabbreviated name of the modified base must be provided in a note qualifier. The abbreviations provided in Table 2 must not be used in the sequence itself.

Table 2: List of modified nucleotides

Abbreviation	Modified Nucleotide Definition
ac4c	4-acetylcytidine
chm5u	5-(carboxyhydroxylmethyl)uridine
cm	2 <mark>-</mark> -O-methylcytidine
cmnm5s2u	5-carboxymethylaminomethyl-2-thiouridine
cmnm5u	5-carboxymethylaminomethyluridine
dhu	dihydrouridine
fm	2 O-methylpseudouridine
gal q	beta-D-galactosylqueuosine
gm	2 -O-methylguanosine
i	inosine
i6a	N6-isopentenyladenosine
m1a	1-methyladenosine
m1f	1-methylpseudouridine
m1g	1-methylguanosine
m1i	1-methylinosine
m22g	2,2-dimethylguanosine
m2a	2-methyladenosine
m2g	2-methylguanosine
m3c	3-methylcytidine
m4c	N4-methylcytosine
m5c	5-methylcytidine
m6a	N6-methyladenosine

Abbreviation	Modified Nucleatide Definition
m7g	7-methylguanosine
mam5u	5-methylaminomethyluridine
mam5s2u	5-methylaminomethyl-2-thiouridine
man q	beta-D-mannosylqueuosine
mcm5s2u	5-methoxycarbonylmethyl-2-thiouridine
mcm5u	5-methoxycarbonylmethyluridine
mo5u	5-methoxyuridine
ms2i6a	2-methylthio-N6-isopentenyladenosine
ms2t6a	N-((9-beta-D-ribof uranosyl-2-methylthiopurine-6-yl)carbamoyl)threonine
mt6a	N-((9-beta-D-ribof uranosylpurine-6-yl)N-methyl-carbamoyl)threonine
mv	uridine-5-oxoacetic acid-methylester
o5u	uridine-5-oxyacetic acid (v)
osyw	w ybutoxosine
р	pseudouridine
q	queuosine
s2c	2-thiocytidine
s2t	5-methyl-2-thiouridine
s2u	2-thiouridine
s4u	4-thiouridine
m5u	5-methyluridine
t6a	N-((9-beta-D-ribof uranosylpurine-6-yl)carbamoyl)threonine
tm	2 <mark>-</mark> O-methyl-5-methyluridine
um	2 <mark>4</mark> -O-methyluridine
yw	w ybutosine
Х	3-(3-amino-3-carboxypropyl)uridine, (acp3)u
OTHER	(requires note qualifier)

SECTION 3: LIST OF AMINO ACIDS

The amino acid codes symbols to be used in sequence are presented in Table 3. Where an ambiguity symbol (representing two or more amino acids in the alternative) is appropriate, the most restrictive symbol should be used. For example, if an amino acid in a given position could be aspartic acid or asparagine, the symbol "B" should be used, rather than "X". The symbol "X" will be construed as any one of "A", "R", "N", "D", "C", "Q", "E", "G", "H", "I", "L", "K", "M", "F", "P", "O", "S", "U", "T", "W", "Y", or "V", when it is used with no further description.

Table 3: List of amino acids symbols

Symbol	<u>Definition</u> Amino Acid Name
Α	Alanine
R	Arginine
N	Asparagine
D	Aspartic acid (Aspartate)
С	Cysteine
Q	Glutamine
Е	Glutamic acid (Glutamate)
G	Glycine
Н	Histidine
I	Isoleucine
L	Leucine
K	Lysine
М	Methionine
F	Phenylalanine
Р	Proline
0	Pyrrolysine
S	Serine
U	Selenocysteine
Т	Threonine
W	Tryptophan
Υ	Tyrosine
V	Valine
В	Aspartic acid or Asparagine
Z	Glutamine or Glutamic acid
J	Leucine or Isoleucine
Х	A or R or N or D or C or Q or E or G or H or I or L or K or M or F or P or O or S or U or T or W or Y or V; "unknow n" or "other"

SECTION 4: LIST OF MODIFIED AMINO ACIDS

Table 4 lists the only permitted abbreviations for a modified amino acid in the mandatory qualifier "NOTE note" for feature keys "MOD_RES" or "SITE". The value for the qualifier "NOTE note" must be either an abbreviation from this table, where appropriate, or the complete, unabbreviated name of the modified amino acid. The abbreviations (or full names) provided in this table must not be used in the sequence itself.

Table 4: List of modified amino acids

Abbreviation	Modified Amino acid
Aad	2-Aminoadipic acid
bAad	3-Aminoadipic acid
bAla	beta-Alanine, beta-Aminoproprionic acid
Abu	2-Aminobutyric acid
4Abu	4-Aminobutyric acid, piperidinic acid
Аср	6-Aminocaproic acid
Ahe	2-Aminoheptanoic acid
Aib	2-Aminoisobutyric acid
bAib	3-Aminoisobutyric acid
Apm	2-Aminopimelic acid
Dbu	2,4-Diaminobutyric acid
Des	Desmosine
Dpm	2,2'-Diaminopimelic acid
Dpr	2,3-Diaminoproprionic acid
EtGly	N-Ethylglycine
EtAsn	N-Ethylasparagine
Hyl	Hydroxylysine
aHyl	allo-Hydroxylysine
ЗНур	3-Hydroxyproline
4Нур	4-Hydroxyproline
lde	Isodesmosine
alle	allo-Isoleucine
MeGly	N-Methylglycine, sarcosine
Melle	N-Methylisoleucine
MeLys	6-N-Methyllysine
MeVal	N-Methylvaline
Nva	Norvaline
Nle	Norleucine
Orn	Ornithine

SECTION 5: FEATURE KEYS FOR NUCLEOTIDE SEQUENCES

This section contains the list of allow ed feature keys to be used for nucleotide sequences, and lists mandatory and optional qualifiers. The feature keys are listed in alphabetic order. The feature keys can be used for either DNA or RNA unless otherw ise indicated under "Molecule scope". Certain Feature Keys may be appropriate for use with artificial sequences in addition to the specified "organismscope".

Feature key names must be used in the XML instance of the sequence listing exactly as they appear following "Feature key" in the descriptions below, except for the feature keys 3'UTR and 5'UTR. See "Comment" in the description for the 3'UTR and 5'UTR feature keys.

or
of e amin
at
o the
d if
tions
lifier
with a
lifier dofina
t e

amino acids

is mandatory if the translation product contains four or more specifically defined

5.3.	Feature Key	centromere
	Definition	region of biological interest identified as a centromere and which has been experimentally characterized
	Optional qualifiers	note standard_name
	Comment	the centromere feature describes the interval of DNA that corresponds to a region where chromatids are held and a kinetochore is formed
5.4.	Feature Key	D-loop
	Definition	displacement loop; a region within mitochondrial DNA in which a short stretch of RNA is paired with one strand of DNA, displacing the original partner DNA strand in this region; also used to describe the displacement of a region of one strand of duplex DNA by a single stranded invader in the reaction catalyzed by RecA protein
	Optional qualifiers	allele gene gene_synonym map note
	Molecule scope	DNA
5.5.	Feature Key	D_segment
	Definition	Diversity segment of immunoglobulin heavy chain, and T-cell receptor beta chain
	Optional qualifiers	allele gene gene_synonym map note product pseudo pseudogene standard_name
	Organism scope	eukaryotes
5.6.	Feature Key	exon
	Definition	region of genome that codes for portion of spliced mRNA,rRNA and tRNA; may contain 5'UTR, all CDSs and 3'UTR
	Optional qualifiers	allele EC_number function gene gene_synonym map note number product pseudo pseudogene standard_name trans_splicing

5.7.	Feature Key	gene
	Definition	region of biological interest identified as a gene and for which a name has been assigned
	Optional qualifiers	allele function gene gene_synonym map note operon product pseudo pseudogene
		phenotype standard_name trans_splicing
	Comment	the gene feature describes the interval of DNA that corresponds to a genetic trait or phenotype; the feature is, by definition, not strictly bound to its positions at the ends; it is meant to represent a region where the gene is located.
5.8.	Feature Key	İDNA
	Definition	intervening DNA; DNA which is eliminated through any of several kinds of recombination ${f C}_{{\bf C}}$
	Optional qualifiers	allele function gene gene_synonym map note number standard_name
	Molecule scope	DNA
	Comment	e.g., in the somatic processing of immunoglobulin genes.
5.9.	Feature Key	intron
	Definition	a segment of DNA that is transcribed, but removed from within the transcript by splicing together the sequences (exons) on either side of it ${\sf C}$
	Optional qualifiers	allele function gene gene_synonym map note number pseudo pseudogene standard_name trans_splicing

5.10. Feature Key J_segment Definition joining segment of immunoglobulin light and heavy chains, and T-cell receptor alpha, beta, and gamma chains Optional qualifiers allele gene gene_synonym map note product pseudo pseudogene standard_name Organism scope eukarvotes 5.11. Feature Key mat_peptide Definition mature peptide or protein coding sequence; coding sequence for the mature or final peptide or protein product following post-translational modification; the location does not include the stop codon (unlike the corresponding CDS) Optional qualifiers allele EC number function gene gene_synonym map note product pseudo pseudogene standard_name 5.12. Feature Key misc_binding Definition site in nucleic acid which covalently or non-covalently binds another moiety that cannot be described by any other binding key (primer_bind or protein_bind) Mandatory qualifiers bound_moiety Optional qualifiers allele function gene gene_synonym map note Comment note that the regulatory feature key and regulatory_class qualifier with the value $\hbox{\tt "ribosome_binding_site" must be used for describing ribosome binding sites}$

5.13. Feature Key misc_difference Definition featured sequence differs from the presented sequence at this location and cannot be described by any other Difference key (variation, or modified_base) Optional qualifiers allele clone compare gene gene_synonym map note phenotype replace standard_name Comment the misc_difference feature key must be used to describe variability introduced artificially, e.g., by genetic manipulation or by chemical synthesis; use the replace qualifier to annotate a deletion, insertion, or substitution. The variation feature key must be used to describe naturally occurring genetic variability. 5.14. Feature Key misc_feature Definition region of biological interest which cannot be described by any other feature key; a new or rare feature Optional qualifiers allele function aene gene_synonym map note number phenotype product pseudo pseudogene standard_name this key should not be used when the need is merely to mark a region in order to Comment comment on it or to use it in another feature's location 5.15. Feature Key misc_recomb Definition site of any generalized, site-specific or replicative recombination event where there is a breakage and reunion of duplex DNA that cannot be described by other recombination keys or qualifiers of source key (proviral) Optional qualifiers allele gene gene_synonym map note recombination_class standard name Molecule scope DNA

5.16. Feature Key Definition any transcript or RNA product that cannot be defined by other RNA keys (prim_transcript, precursor_RNA, mRNA, 5'UTR, 3'UTR, exon, CDS, sig_peptide, transit_peptide, mat_peptide, intron, polyA_site, ncRNA, rRNA and tRNA) Optional qualifiers allele function gene gene_synonym map note operon product pseudo pseudogene standard_name trans_splicing 5.17. Feature Key misc_structure Definition any secondary or tertiary nucleotide structure or conformation that cannot be described by other Structure keys (stem_loop and D-loop) Optional qualifiers allele function gene gene_synonym map note standard_name 5.18. Feature Key Definition region of genome containing mobile elements Mandatory qualifiers mobile_element_type Optional qualifiers allele function gene gene_synonym map note rpt_family rpt_type standard_name 5.19. Feature Key modified_base Definition the indicated nucleotide is a modified nucleotide and should be substituted for by the indicated molecule (given in the mod_base qualifier value) Mandatory qualifiers mod_base Optional qualifiers allele frequency gene gene_synonym map note value for the mandatory mod_base qualifier is limited to the restricted vocabulary Comment

for modified base abbreviations in Section 2 of this Annex.

misc_RNA

5.20. Feature Key mRNA messenger RNA; includes 5' untranslated region (5'UTR), coding sequences (CDS, Definition exon) and 3' untranslated region (3'UTR) Optional qualifiers allele <u>circular_RNA</u> function gene gene_synonym map note operon product pseudo

5.21. Feature Key ncRNA

Optional qualifiers

Definition a non-protein-coding gene, other than ribosomal RNA and transfer RNA, the

functional molecule of which is the RNA transcript

Mandatory qualifiers ncRNA_class

function aene

allele

pseudogene standard_name trans_splicing

gene_synonym

map note operon product pseudo pseudogene standard_name trans_splicing

the ncRNA feature must not be used for ribosomal and transfer RNA annotation, for Comment

which the rRNA and tRNA feature keys must be used, respectively

5.22. Feature Key N_region

> Definition extra nucleotides inserted between rearranged immunoglobulin segments

Optional qualifiers allele gene

gene_synonym

map note product pseudo pseudogene standard_name

Organism scope eukaryotes

Feature Key	operon
Definition	region containing polycistronic transcript including a cluster of genes that are under the control of the same regulatory sequences/promoter and in the same biological pathway
Mandatory qualifiers	operon
Optional qualifiers	allele function map note phenotype pseudo pseudo pseudogene standard_name
Feature Key	oriT
Definition	origin of transfer; region of a DNA molecule where transfer is initiated during the process of conjugation or mobilization
Optional qualifiers	allele bound_moiety direction gene gene_synonym map note rpt_family rpt_type rpt_unit_range rpt_unit_seq standard_name
Molecule Scope	DNA
Comment	rep_origin must be used to describe origins of replication; direction qualifier has permitted values left, right, and both, however only left and right are valid when used in conjunction with the oriT feature; origins of transfer can be present in the chromosome; plasmids can contain multiple origins of transfer
Feature Key	polyA_site
Definition	site on an RNA transcript to which will be added adenine residues by post- transcriptional polyadenylation
Optional qualifiers	allele
	gene gene_synonym map note
	Mandatory qualifiers Optional qualifiers Feature Key Definition Optional qualifiers Molecule Scope Comment

5.26.	Feature Key	precursor_RNA
	Definition	any RNA species that is not yet the mature RNA product; may include ncRNA, rRNA, tRNA, 5' untranslated region (5'UTR), coding sequences (CDS, exon), intervening sequences (intron) and 3' untranslated region (3'UTR)
	Optional qualifiers	allele function gene gene_synonym map note operon product standard_name trans_splicing
	Comment	used for RNA which may be the result of post-transcriptional processing; if the RNA in question is known not to have been processed, use the prim_transcript key
5.27.	Feature Key	prim_transcript
	Definition	primary (initial, unprocessed) transcript; may include ncRNA, rRNA, tRNA, 5' untranslated region (5'UTR), coding sequences (CDS, exon), intervening sequences (intron) and 3' untranslated region (3'UTR)
	Optional qualifiers	allele function gene gene_synonym map note operon standard_name
5.28.	Feature Key	primer_bind
	Definition	non-covalent primer binding site for initiation of replication, transcription, or reverse transcription; includes site(s) for synthetic e.g., PCR primer elements
	Optional qualifiers	allele gene gene_synonym map note standard_name
	Comment	used to annotate the site on a given sequence to which a primer molecule binds - not intended to represent the sequence of the primer molecule itself; since PCR reactions most often involve pairs of primers, a single primer_bind key may use the order(location,location) operator with two locations, or a pair of primer_bind keys may be used

5.29. Feature Key propeptide Definition propeptide coding sequence; coding sequence for the domain of a proprotein that is cleaved to form the mature protein product. Optional qualifiers allele function aene gene_synonym map note product pseudo pseudogene standard_name 5.30. Feature Key protein_bind Definition non-covalent protein binding site on nucleic acid Mandatory qualifiers bound_moiety Optional qualifiers allele function gene gene_synonym map note operon standard_name note that the regulatory feature key and regulatory_class qualifier with the value Comment "ribosome_binding_site" must be used to describe ribosome binding sites 5.31. Feature Key regulatory Definition any region of a sequence that functions in the regulation of transcription, translation, replication or chromatin structure; Mandatory qualifiers regulatory_class Optional qualifiers allele bound_moiety function gene gene_synonym map note operon phenotype pseudo pseudogene standard_name

5.32.	Feature Key	repeat_region
	Definition	region of genome containing repeating units
	Optional qualifiers	allele
		function
		gene
		gene_synonym
		map
		note
		rpt_family
		rpt_type
		rpt_unit_range
		rpt_unit_seq
		satellite
		standard_name
5.33.	Feature Key	rep_origin
	Definition	origin of replication; starting site for duplication of nucleic acid to give two
		identical copies
	Optional Qualifiers	allele
		direction
		function
		gene
		gene_synonym
		map
		note
		standard_name
	Comment	direction qualifier has valid values: left, right, or both
5.34.	Feature Key	rRNA
	Definition	mature ribosomal RNA; RNA component of the ribonucleoprotein particle (ribosome)
		which assembles amino acids into proteins
	Optional qualifiers	allele
		function
		gene
		gene_synonym
		map
		note
		operon
		product pseudo
		pseudo pseudogene
		standard_name
	Command	anno airea abada ba annasana wish aba annisa annisa annisa
	Comment	rRNA sizes should be annotated with the product qualifier

Feature Key	S_region
Definition	switch region of immunoglobulin heavy chains; involved in the rearrangement of
	heavy chain DNA leading to the expression of a different immunoglobulin class from
	the same B-cell
Optional qualifiers	allele
	gene
	gene_synonym
	map
	note
	product
	pseudo
	pseudogene
	standard_name
Organism scope	eukaryotes
Feature Key	siq_peptide
reacure key	31g_peperue
Definition	signal peptide coding sequence; coding sequence for an N-terminal domain of a secreted protein; this domain is involved in attaching nascent polypeptide to the
	membrane leader sequence
Optional qualifiers	· · · · · · · · · · · · · · · · · · ·
Optional qualifiers	membrane leader sequence
Optional qualifiers	membrane leader sequence
Optional qualifiers	membrane leader sequence allele function
Optional qualifiers	membrane leader sequence allele function gene
Optional qualifiers	membrane leader sequence allele function gene gene_synonym
Optional qualifiers	membrane leader sequence allele function gene gene_synonym map
Optional qualifiers	membrane leader sequence allele function gene gene_synonym map note
Optional qualifiers	membrane leader sequence allele function gene gene_synonym map note product
	Optional qualifiers Organism scope

Definition identifies the source of the sequence; this key is mandatory; every sequence will have a single source key spanning the entire sequence Mandatory qualifiers organism mol_type Optional qualifiers cell_line cell_type chromosome clone clone_lib collected_by collection_date cultivar dev_stage ecotype environmental_sample germline haplogroup haplotype host identified_by isolate isolation_source lab_host lat_lon macronuclear map mating_type note organelle PCR_primers plasmid pop_variant proviral rearranged segment serotype serovar sex strain sub clone sub_species sub_strain tissue_lib tissue_type variety Molecule scope any 5.38. Feature Key stem_loop Definition hairpin; a double-helical region formed by base-pairing between adjacent (inverted) complementary sequences in a single strand of RNA or DNA Optional qualifiers allele function gene gene_synonym map note operon standard_name

5.37. Feature Key

source

5.39.	Feature Key	STS
	Definition	sequence tagged site; short, single-copy DNA sequence that characterizes a mapping landmark on the genome and can be detected by PCR; a region of the genome can be mapped by determining the order of a series of STSs
	Optional qualifiers	allele gene gene_synonym map note standard_name
	Molecule scope	DNA
	Comment	STS location to include primer(s) in primer_bind key or primers
5 40	Feature Key	telomere
5.40.	Definition	region of biological interest identified as a telomere and which has been experimentally characterized
	Optional qualifiers	note rpt_type rpt_unit_range rpt_unit_seq standard_name
	Comment	the telomere feature describes the interval of DNA that corresponds to a specific structure at the end of the linear eukaryotic chromosome which is required for the integrity and maintenance of the end; this region is unique compared to the rest of the chromosome and represents the physical end of the chromosome
5.41.	Feature Key	tmRNA
	Definition	transfer messenger RNA; tmRNA acts as a tRNA first, and then as an mRNA that encodes a peptide tag; the ribosome translates this mRNA region of tmRNA and attaches the encoded peptide tag to the C-terminus of the unfinished protein; this attached tag targets the protein for destruction or proteolysis
	Optional qualifiers	allele function gene gene_synonym map note product pseudo pseudogene standard_name tag_peptide

5.42. Feature Key transit_peptide Definition transit peptide coding sequence; coding sequence for an N-terminal domain of a nuclear-encoded organellar protein; this domain is involved in post-translational import of the protein into the organelle Optional qualifiers allele function gene gene_synonym map note product pseudo pseudogene standard_name 5.43. Feature Key tRNA mature transfer RNA, a small RNA molecule (75-85 bases long) that mediates the Definition translation of a nucleic acid sequence into an amino acid sequence Optional qualifiers allele circular_RNA anticodon function gene gene_synonym map note operon product pseudo pseudogene standard_name trans_splicing 5.44. Feature Key unsure Definition a small region of sequenced bases, generally 10 or fewer in its length, which could not be confidently identified. Such a region might contain called bases (a, t, g, or c), or a mixture of called-bases and uncalled-bases ('n'). Optional qualifiers allele compare gene gene_synonym map note replace

use the replace qualifier to annotate a deletion, insertion, or substitution.

Comment

5.45.	Feature Key	V_region
	Definition	variable region of immunoglobulin light and heavy chains, and T-cell receptor alpha, beta, and gamma chains; codes for the variable amino terminal portion; can be composed of V_segments, D_segments, N_regions, and J_segments
	Optional qualifiers	allele gene
		gene_synonym map
		note
		product pseudo
		pseudogene
		standard_name
	Organism scope	eukaryotes
5.46.	Feature Key	V_segment
	Definition	variable segment of immunoglobulin light and heavy chains, and T-cell receptor alpha, beta, and gamma chains; codes for most of the variable region (V_region) and the last few amino acids of the leader peptide
	Optional qualifiers	allele
		gene
		gene_synonym map
		note
		product
		pseudo
		pseudogene standard_name
	Organism scope	eukaryotes
5.47.	Feature Key	variation
	Definition	a related strain contains stable mutations from the same gene (e.g., RFLPs, polymorphisms, etc.) which differ from the presented sequence at this location (and possibly others)
	Optional qualifiers	allele
		compare
		frequency gene
		gene_synonym
		map
		note
		phenotype product
		replace
		standard_name
	Comment	used to describe alleles, RFLP's, and other naturally occurring mutations and polymorphisms; use the replace qualifier to annotate a deletion, insertion, or substitution; variability arising as a result of genetic manipulation (e.g., site
		directed mutagenesis) must be described with the misc_difference feature

5.48.	Feature Key	3'UTR
	Definition	 region at the 3' end of a mature transcript (following the stop codon) that is not translated into a protein;
		2) region at the 3' end of an RNA virus (following the last stop codon) that is not translated into a protein;
	Optional qualifiers	allele
		function
		gene
		gene_synonym
		map
		note
		standard_name
		trans_splicing
	Comment	The apostrophe character has special meaning in XML, and must be substituted with "'" in the value of an element. Thus "3'UTR" must be represented as "3'UTR" in the XML file, i.e., <insdfeature_key>3'UTR</insdfeature_key> .
5.49.	Feature Key	5'UTR
	Definition	 region at the 5' end of a mature transcript (preceding the initiation codon) that is not translated into a protein;
		region at the 5' end of an RNA virus (preceding the first initiation codon) that is not translated into a protein;
	Optional qualifiers	allele
		function
		gene
		gene_synonym
		map
		note
		standard_name
		trans_splicing
	Comment	The apostrophe character has special meaning in XML, and must be substituted with "'" in the value of an element. Thus "5'UTR" must be represented as "5'UTR" in the XML file, i.e., <insdfeature_key>5'UTR</insdfeature_key> .

SECTION 6: QUALIFIERS FOR NUCLEOTIDE SEQUENCES

This section contains the list of qualifiers to be used for features in nucleotide sequences. The qualifiers are listed in alphabetic order.

Where the value format is "none", the INSDQualifier_value element must not be used and the NonEnglishQualifier_value element must not be used.

Where the value format is free text that is identified as language-dependent, one of the following must be used:

- 1) the INSDQualifier value element; or
- 2) the NonEnglishQualifier value element; or
- 3) both the INSDQualifier value element and the NonEnglishQualifier value element.

Where the value format is something other than "none" but not identified as language-dependent free text, the INSDQualifier value element must be used and the NonEnglishQualifier value element must not be used.

PLEASE NOTE: Any qualifier value provided for a qualifier with a language-dependent "free text" value format may require translation for national or regional procedures. The qualifiers listed in the following table are considered to have language-dependent free text values:

Table 5: List of qualifier values for nucleotide sequences with language-dependent free-text values

Section	Language-Dependent Free Text Value
6.3	bound_moiety
6.5	cell_type
6. <mark>8</mark> 7	clone
6. <mark>9</mark> 8	clone_lib
6.1 <mark>1</mark> 0	collected_by
6.1 <mark>4</mark> 3	cultivar
6.1 <mark>5</mark> 4	dev_stage
6.1 <mark>8</mark> 7	ecotype
6.2 <mark>2</mark> 1	function
6.2 <mark>4</mark> 3	gene_synonym
6.2 <mark>6</mark> 5	haplogroup
6.2 <mark>8</mark> 7	host
6.2 <mark>9</mark> 8	identified_by
6. <mark>30</mark> 20	isolate
6.3 <mark>1</mark> 0	isolation_source
6.3 <mark>2</mark> 4	lab_host
6.3 <mark>6</mark> 5	mating_type
6.4 <mark>1</mark> 9	note
6.4 <mark>5</mark> 4	organism
6.4 <mark>7</mark> 6	phenotype
6.4 <mark>9</mark> 8	pop_variant
6. <mark>50</mark> 4 9	product
6.6 <mark>6</mark> 5	serotype
6.6 <mark>7</mark> 6	serovar
6.6 <mark>8</mark> 7	sex
6.6 <mark>9</mark> 2	standard_name
6. <mark>70</mark> 69	strain
6.7 <mark>1</mark> 9	sub_clone
6.7 <mark>2</mark> 4	sub_species
6.7 <mark>3</mark> 2	sub_strain
6.7 <mark>5</mark> 4	tissue_lib
6.7 <mark>6</mark> 5	tissue_type
6.8 <mark>1</mark> 0	variety

6.1.	Qualifier	allele
	Definition	name of the allele for the given gene
	Mandatory value format	free text
	Example	<insdqualifier_value>adh1-1</insdqualifier_value>
	Comment	all gene-related features (exon, CDS etc) for a given gene should share the same allele qualifier value; the allele qualifier value must, by definition, be different from the gene qualifier value; when used with the variation feature key, the allele qualifier value should be that of the variant.
6.2.	Qualifier	anticodon
0.2.	Definition	location of the anticodon of tRNA and the amino acid for which it codes
	Mandatory value format	(pos: <location>,aa:<amino_acid>,seq:<text>) where <location> is the position of the anticodon and <amino_acid> is the three letter abbreviation for the amino acid encoded and <text> is the sequence of the anticodon</text></amino_acid></location></text></amino_acid></location>
	Example	<pre><insdqualifier_value>(pos:3436,aa:Phe,seq:aaa)</insdqualifier_value> <insdqualifier_value>(pos:join(5,495496),aa:Leu,seq:taa)</insdqualifier_value> <insdqualifier_value>(pos:complement(41564158),aa:Glu,seq:ttg)</insdqualifier_value> ue></pre>
6.3.	Qualifier	bound_moiety
	Definition	name of the molecule/complex that may bind to the given feature
	Mandatory value format	free text Language-dependent: this value may require translation for National/Regional procedures
	Example	<insdqualifier_value>GAL4</insdqualifier_value>
	Comment	A single bound_moiety qualifier is permitted on the "misc_binding", "oriT" and "protein_bind" features.
6.4.	Qualifier	cell_line
	Definition	cell line from which the sequence was obtained
	Mandatory value format	free text
	Example	<insdqualifier_value>MCF7</insdqualifier_value>
6.5.	Qualifier	cell_type
	Definition	cell type from which the sequence was obtained
	Mandatory value format	free text Language-dependent: this value may require translation for National/Regional procedures
	Example	<insdqualifier_value>leukocyte</insdqualifier_value>
6.6.	Qualifier	Chromosome
	Definition	chromosome (e.g., Chromosome number) from which the sequence was obtained
	Mandatory value format	free text

Example <INSDQualifier_value>1</INSDQualifier_value> <INSDQualifier_value>X</INSDQualifier_value>

6.7. Qualifier circular_RNA

Definition indicates that exons are out-of-order or overlapping because this spliced RNA product is a circular RNA (circRNA) created by backsplicing, for example when a downstream exon in the gene is located 5' of an upstream exon in the RNA product

<u>Value format</u> none

Comment should be used on features such as CDS, mRNA, tRNA and other features that are produced as a result of a backsplicing event. This qualifier should be used only when the splice event is indicated in the "join" operator, eq join(complement(69611..69724),139856..140087)

6.8.	Qualifier	clone
	Definition	clone from which the sequence was obtained
	Mandatory value format	free text Language-dependent: this value may require translation for National/Regional procedures
	Example	<pre><insdqualifier_value>lambda-hIL7.3</insdqualifier_value></pre>
	Comment	a source feature must not contain more than one clone qualifier; where the sequence was obtained from multiple clones it may be further described in the feature table using the feature key misc_feature and a note qualifier to specify the multiple clones.
6.9.	Qualifier	clone_lib
	Definition	clone library from which the sequence was obtained
	Mandatory value format	free text Language-dependent: this value may require translation for National/Regional procedures
	Example	<pre><insdqualifier_value>lambda-hIL7</insdqualifier_value></pre>
6.10.	Qualifier	codon_start
	Definition	indicates the offset at which the first complete codon of a coding feature can be found, relative to the first base of that feature.
	Mandatory value format	1 or 2 or 3
	Example	<insdqualifier_value>2</insdqualifier_value>
6.11.	Qualifier	collected_by
	Definition	name of persons or institute who collected the specimen
	Mandatory value format	free text Language-dependent: this value may require translation for National/Regional procedures
	Example	<insdqualifier_value>Dan Janzen</insdqualifier_value>

6.12.	Qualifier	collection_date
	Definition	date that the specimen was collected.
	Mandatory value format	YYYY-MM-DD, YYYY-MM or YYYY
	Example	<pre><insdqualifier_value>1952-10-21</insdqualifier_value> <insdqualifier_value>1952-10</insdqualifier_value> <insdqualifier_value>1952</insdqualifier_value></pre>
	Comment	'YYYY' is a four-digit value representing the year. 'MM' is a two-digit value representing the month. 'DD' is a two-digit value representing the day of the month.
6.13.	Qualifier	compare
	Definition	Reference details of an existing public INSD entry to which a comparison is made
	Mandatory value format	[accession-number.sequence-version]
	Example	<pre><insdqualifier_value>AJ634337.1</insdqualifier_value></pre>
	Comment	This qualifier may be used on the following features: misc_difference, unsure, and variation. Multiple compare qualifiers with different contents are allowed within a single feature. This qualifier is not intended for large-scale annotation of variations, such as SNPs.
6.14.	Qualifier	cultivar
	Definition	cultivar (cultivated variety) of plant from which sequence was obtained
	Mandatory value format	free text Language-dependent: this value may require translation for National/Regional procedures
	Example	<pre><insdqualifier_value>Nipponbare</insdqualifier_value> <insdqualifier_value>Tenuifolius</insdqualifier_value> <insdqualifier_value>Candy Cane</insdqualifier_value> <insdqualifier_value>IR36</insdqualifier_value></pre>
	Comment	'cultivar' is applied solely to products of artificial selection; use the variety qualifier for natural, named plant and fungal varieties.
6.15.	Qualifier	dev_stage
	Definition	if the sequence was obtained from an organism in a specific developmental stage, it is specified with this qualifier
	Mandatory value format	free text Language-dependent: this value may require translation for National/Regional procedures
	Example	<pre><insdqualifier_value>fourth instar larva</insdqualifier_value></pre>

6.16. Qualifier direction direction of DNA replication Definition Mandatory value format left, right, or both where left indicates toward the 5' end of the sequence (as presented) and right indicates toward the 3' end Example <INSDQualifier_value>left</INSDQualifier_value> Comment The values left, right, and both are permitted when the direction qualifier is used to annotate a rep_origin feature key. However, only left and right values are permitted when the direction qualifier is used to annotate an oriT feature key. 6.17. Qualifier EC number Definition Enzyme Commission number for enzyme product of sequence Mandatory value format free text <INSDQualifier_value>1.1.2.4</INSDQualifier_value> Example <INSDQualifier_value>1.1.2.-</INSDQualifier_value> <INSDQualifier_value>1.1.2.n</INSDQualifier_value> <INSDQualifier_value>1.1.2.n1</INSDQualifier_value> valid values for EC numbers are defined in the list prepared by the Nomenclature Comment Committee of the International Union of Biochemistry and Molecular Biology (NC-IUBMB) (published in Enzyme Nomenclature 1992, Academic Press, San Diego, or a more recent revision thereof). The format represents a string of four numbers separated by full stops; up to three numbers starting from the end of the string may be replaced by dash "-" to indicate uncertain assignment. Symbols including an "n", e.g., "n", "n1" and so on, may be used in the last position instead of a number where the EC number is awaiting assignment. Please note that such incomplete EC numbers are not approved by NC-IUBMB. 6.18. Qualifier ecotype a population within a given species displaying genetically based, phenotypic traits Definition that reflect adaptation to a local habitat Mandatory value Format free text Language-dependent: this value may require translation for National/Regional procedures <INSDQualifier_value>Columbia</INSDQualifier_value> Example Comment an example of such a population is one that has adapted hairier than normal leaves as a response to an especially sunny habitat. 'Ecotype' is often applied to standard genetic stocks of Arabidopsis thaliana, but it can be applied to any sessile organism. 6.19. Qualifier environmental sample Definition identifies sequences derived by direct molecular isolation from a bulk environmental DNA sample (by PCR with or without subsequent cloning of the product, DGGE, or other anonymous methods) with no reliable identification of the source organism. Environmental samples include clinical samples, gut contents, and other sequences from anonymous organisms that may be associated with a particular host. They do not include endosymbionts that can be reliably recovered from a particular host, organisms from a readily identifiable but uncultured field sample (e.g., many cyanobacteria), or phytoplasmas that can be reliably recovered from diseased plants (even though these cannot be grown in axenic culture)

Value format

none

		environmental_sample qualifier should also contain the isolation_source qualifier; a source feature including the environmental_sample qualifier must not include the strain qualifier.
6.20.	Qualifier	exception
	Definition	indicates that the coding region cannot be translated using standard biological rules
	Mandatory value format	One of the following controlled vocabulary phrases: RNA editing rearrangement required for product annotated by transcript or proteomic data
	Example	<pre><insdqualifier_value>RNA editing</insdqualifier_value> <insdqualifier_value>rearrangement required for product</insdqualifier_value></pre>
	Comment	only to be used to describe biological mechanisms such as RNA editing; protein translation of a CDS with an exception qualifier will be different from the corresponding conceptual translation; must not be used where transl_except qualifier would be adequate, e.g., in case of stop codon completion use.
6.21.	Qualifier	frequency
	Definition	frequency of the occurrence of a feature
	Mandatory value format	free text representing the proportion of a population carrying the feature expressed as a fraction
	Example	<pre><insdqualifier_value>23/108</insdqualifier_value> <insdqualifier_value>1 in 12</insdqualifier_value> <insdqualifier_value>0.85</insdqualifier_value></pre>
6.22.	Qualifier	function
	Definition	function attributed to a sequence
	Mandatory value format	free text Language-dependent: this value may require translation for National/Regional procedures
	Example	<insdqualifier_value>essential for recognition of cofactor </insdqualifier_value>
	Comment	The function qualifier is used when the gene name and/or product name do not convey the function attributable to a sequence.
6.23.	Qualifier	gene
	Definition	symbol of the gene corresponding to a sequence region
	Mandatory value format	free text
	Example	<insdqualifier_value>ilvE</insdqualifier_value>
	Comment	Use gene qualifier to provide the gene symbol; use standard_name qualifier to

provide the full gene name.

used only with the source feature key; source feature keys containing the

environmental_sample qualifier should also contain the isolation_source qualifier;

Comment

6.24.	Qualifier	gene_synonym
	Definition	synonymous, replaced, obsolete or former gene symbol
	Mandatory value format	free text Language-dependent: this value may require translation for National/Regional procedures
	Example	<pre><insdqualifier_value>Hox-3.3</insdqualifier_value> in a feature where the gene qualifier value is Hoxc6</pre>
	Comment	used where it is helpful to indicate a gene symbol synonym; when the gene_synonym qualifier is used, a primary gene symbol must always be indicated in a gene qualifier
6.25.	Qualifier	germline
	Definition	the sequence presented has not undergone somatic rearrangement as part of an adaptive immune response; it is the unrearranged sequence that was inherited from the parental germline
	Value format	none
	Comment	germline qualifier must not be used to indicate that the source of the sequence is a gamete or germ cell; germline and rearranged qualifiers must not be used in the same source feature; germline and rearranged qualifiers must only be used for molecules that can undergo somatic rearrangements as part of an adaptive immune response; these are the T-cell receptor (TCR) and immunoglobulin loci in the jawed vertebrates, and the unrelated variable lymphocyte receptor (VLR) locus in the jawless fish (lampreys and hagfish); germline and rearranged qualifiers should not be used outside of the Craniata (taxid=89593)
6.26.	Qualifier	haplogroup
0.20.	Definition	name for a group of similar haplotypes that share some sequence variation. Haplogroups are often used to track migration of population groups.
	Mandatory value format	free text Language-dependent: this value may require translation for National/Regional procedures
	Example	<insdqualifier_value>H*</insdqualifier_value>
6.27.	Qualifier	haplotype
0.2	Definition	name for a specific set of alleles that are linked together on the same physical chromosome. In the absence of recombination, each haplotype is inherited as a unit, and may be used to track gene flow in populations.
	Mandatory value format	free text
	Example	<insdqualifier_value>Dw3 B5 Cw1 A1</insdqualifier_value>
6.28.	Qualifier	host
0.20.	Definition	natural (as opposed to laboratory) host to the organism from which sequenced molecule was obtained
	Mandatory value format	free text Language-dependent: this value may require translation for National/Regional procedures

<INSDQualifier_value>Rhizobium NGR234</INSDQualifier_value>

6.29.	Qualifier	identified_by
	Definition	name of the expert who identified the specimen taxonomically
	Mandatory value format	free text Language-dependent: this value may require translation for National/Regional procedures
	Example	<insdqualifier_value>John Burns</insdqualifier_value>
6.30.	Qualifier	isolate
	Definition	individual isolate from which the sequence was obtained
	Mandatory value format	free text Language-dependent: this value may require translation for National/Regional procedures
	Example	<insdqualifier_value>Patient #152</insdqualifier_value> <insdqualifier_value>DGGE band PSBAC-13</insdqualifier_value>
6.31.	Qualifier	isolation_source
	Definition	describes the physical, environmental and/or local geographical source of the biological sample from which the sequence was derived
	Mandatory value format	free text Language-dependent: this value may require translation for National/Regional procedures
	Examples	<pre><insdqualifier_value>rumen isolates from standard Pelleted ration-fed steer #67</insdqualifier_value> <insdqualifier_value>permanent Antarctic sea ice</insdqualifier_value> <insdqualifier_value>denitrifying activated sludge from carbon_limited continuous reactor</insdqualifier_value></pre>
	Comment	used only with the source feature key; source feature keys containing an environmental_sample qualifier should also contain an isolation_source qualifier
6.32.	Qualifier	lab_host
	Definition	scientific name of the laboratory host used to propagate the source organism from which the sequenced molecule was obtained ${\sf val}$
	Mandatory value format	free text Language-dependent: this value may require translation for National/Regional procedures
	Example	<pre><insdqualifier_value>Gallus gallus</insdqualifier_value> <insdqualifier_value>Gallus gallus embryo</insdqualifier_value> <insdqualifier_value>Escherichia coli strain DH5 alpha</insdqualifier_value> <insdqualifier_value>Homo sapiens HeLa cells</insdqualifier_value></pre>
	Comment	the full binomial scientific name of the host organism should be used when known; extra conditional information relating to the host may also be included

6.33.	Qualifier	lat_lon
0.33.		14C_10H
	Definition	geographical coordinates of the location where the specimen was collected
	Mandatory value format	free text - degrees latitude and longitude in format "d[d.dddd] N S d[dd.dddd] $W E$ "
	Example	<pre><insdqualifier_value>47.94 N 28.12 W</insdqualifier_value> <insdqualifier_value>45.0123 S 4.1234 E</insdqualifier_value></pre>
6.34.	Qualifier	macronuclear
	Definition	if the sequence shown is DNA and from an organism which undergoes chromosomal differentiation between macronuclear and micronuclear stages, this qualifier is used to denote that the sequence is from macronuclear DNA
	Value format	none
6.35.	Qualifier	тар
	Definition	genomic map position of feature
		generate map passeron of reactive
	Mandatory value format	free text
	Example	<insdqualifier_value>8q12-q13</insdqualifier_value>
6.36.	Qualifier	mating_type
	Definition	mating type of the organism from which the sequence was obtained; mating type is used for prokaryotes, and for eukaryotes that undergo meiosis without sexually dimorphic gametes
	Mandatory value format	free text Language-dependent: this value may require translation for National/Regional procedures
	Examples	<pre><insdqualifier_value>MAT-1</insdqualifier_value> <insdqualifier_value>plus</insdqualifier_value> <insdqualifier_value>-</insdqualifier_value> <insdqualifier_value>odd</insdqualifier_value> <insdqualifier_value>even</insdqualifier_value>"</pre>
	Comment	mating_type qualifier values male and female are valid in the prokaryotes, but not in the eukaryotes; for more information, see the entry for the sex qualifier.
6 27	Qualifier	mobile element tune
6.37.	Definition	mobile_element_type type and name or identifier of the mobile element which is described by the parent feature
	Mandatory value format	<pre><mobile_element_type>[:<mobile_element_name>] where <mobile_element_type> is one of the following: transposon retrotransposon integron insertion sequence non-LTR retrotransposon SINE MITE LINE other</mobile_element_type></mobile_element_name></mobile_element_type></pre>
	Example	<pre><insdqualifier_value>transposon:Tnp9</insdqualifier_value></pre>
	Comment	mobile_element_type is permitted on mobile_element feature key only. Mobile element

should be used to represent both elements which are currently mobile, and those which were mobile in the past. Value "other" for <mobile_element_type> requires a <mobile_element_name>

6.38.	Qualifier	mod_base
	Definition	abbreviation for a modified nucleotide base
	Mandatory value format	modified base abbreviation chosen from this Annex, Section 2
	Example	<pre><insdqualifier_value>m5c</insdqualifier_value> <insdqualifier_value>OTHER</insdqualifier_value></pre>
	Comment	specific modified nucleotides not found in Section 2 of this Annex are annotated by entering OTHER as the value for the mod_base qualifier and including a note qualifier with the full name of the modified base as its value

6 39	Ouglifion	mol type
6.39.		mol type

Definition molecule type of sequence

Mandatory value format One chosen from the following:

> genomic DNA genomic RNA mRNA tRNA rRNA other RNA other DNA transcribed RNA viral cRNA unassigned DNA unassigned RNA

Example <INSDQualifier_value>genomic DNA</INSDQualifier_value>

<INSDQualifier_value>other RNA</INSDQualifier_value>

Comment mol_type qualifier is mandatory on the source feature key; the value "genomic DNA"

does not imply that the molecule is nuclear (e.g., organelle and plasmid DNA must be described using "genomic DNA"); ribosomal RNA genes must be described using "genomic DNA"; "rRNA" must only be used if the ribosomal RNA molecule itself has been sequenced; values "other RNA" and "other DNA" must be applied to synthetic molecules, values "unassigned DNA", "unassigned RNA" must be applied where in vivo molecule is unknown.

6.40.	Oualifier	ncRNA	class

Definition a structured description of the classification of the non-coding RNA described by

the ncRNA parent key

Mandatory value format

TYPE

where TYPE is one of the following controlled vocabulary terms or phrases:

antisense_RNA

autocatalytically_spliced_intron

circRNA ribozyme

scaRNA

hammerhead_ribozyme

1ncrna RNase_P_RNA RNase_MRP_RNA telomerase_RNA quide_RNA sgRNA rasiRNA SCRNA

		sirna
		pre_miRNA
		miRNA
		piRNA
		SNORNA SNRNA
		SRP_RNA
		vault_RNA
		Y_RNA
		other
	Example	<pre><insdqualifier_value>autocatalytically_spliced_intron </insdqualifier_value> <insdqualifier_value>siRNA</insdqualifier_value> <insdqualifier_value>scRNA</insdqualifier_value> <insdqualifier_value>other</insdqualifier_value></pre>
	Comment	specific ncRNA types not yet in the ncRNA_class controlled vocabulary must be annotated by entering "other" as the ncRNA_class qualifier value, and providing a brief explanation of novel ncRNA_class in a note qualifier
6.41.	Qualifier	note
	p.fi.iii.	
	Definition	any comment or additional information
	Mandatory value format	free text Language-dependent: this value may require translation for National/Regional procedures
	Example	<pre><insdqualifier_value>A comment about the feature</insdqualifier_value></pre>
6.42.	Qualifier	number
	Definition	a number to indicate the order of genetic elements (e.g., exons or introns) in the 5' to 3 ' direction
	Mandatory value format	free text (with no whitespace characters)
	Example	<insdqualifier_value>4</insdqualifier_value> <insdqualifier_value>6B</insdqualifier_value>
	Comment	text limited to integers, letters or combination of integers and/or letters represented as a data value that contains no whitespace characters; any additional terms should be included in a standard_name qualifier. Example: a number qualifier with a value of 2A and a standard_name qualifier with a value of "long"
6.43.	Qualifier	operon
	Definition	name of the group of contiguous genes transcribed into a single transcript to which that feature belongs
	Mandatory value format	free text
	Example	<insdqualifier_value>lac</insdqualifier_value>
6.44.	Qualifier	organelle
	Definition	type of membrane-bound intracellular structure from which the sequence was obtained
	Mandatory value format	One of the following controlled vocabulary terms and phrases: chromatophore hydrogenosome mitochondrion nucleomorph plastid

plastid

mitochondrion:kinetoplast
plastid:chloroplast
plastid:apicoplast
plastid:chromoplast
plastid:cyanelle
plastid:leucoplast
plastid:proplastid

Examples

<INSDQualifier_value>hydrogenosome</INSDQualifier_value>
<INSDQualifier_value>mitochondrion</INSDQualifier_value>
<INSDQualifier_value>nucleomorph</INSDQualifier_value>
<INSDQualifier_value>plastid</INSDQualifier_value>
<INSDQualifier_value>mitochondrion:kinetoplast</INSDQualifier_value>
<INSDQualifier_value>plastid:chloroplast</INSDQualifier_value>
<INSDQualifier_value>plastid:chloroplast</INSDQualifier_value>

<INSDQualifier_value>chromatophore</INSDQualifier_value>

<INSDQualifier_value>plastid:chloroplast</INSDQualifier_value>
<INSDQualifier_value>plastid:apicoplast</INSDQualifier_value>
<INSDQualifier_value>plastid:chromoplast</INSDQualifier_value>
<INSDQualifier_value>plastid:cyanelle</INSDQualifier_value>
<INSDQualifier_value>plastid:leucoplast</INSDQualifier_value>
<INSDQualifier_value>plastid:proplastid</INSDQualifier_value>

6.45.	Qualifier	organism

Definition scientific name of the organism that provided the sequenced genetic material, if known, or the available taxonomic information if the organism is unclassified; or

an indication that the sequence is a synthetic construct

Mandatory value format free text

Language-dependent: this value may require translation for National/Regional

procedures

Example <INSDQualifier_value>Homo sapiens</INSDQualifier_value>

6.46. Qualifier PCR_primers

Definition PCR primers that were used to amplify the sequence. A single PCR_primers qualifier

should contain all the primers used for a single PCR reaction. If multiple forward

or reverse primers are present in a single PCR reaction, multiple sets of

fwd_name/fwd_seq or rev_name/rev_seq values will be present

Mandatory value format [fwd_name: XXX1,]fwd_seq: xxxxx1,[fwd_name: XXX2,]fwd_seq: xxxxx2, [rev_name:

YYY1,]rev_seq: yyyyy1,[rev_name: YYY2,]rev_seq: yyyyy2

Example <INSDQualifier_value>fwd_name: CO1P1, fwd_seq: ttgattttttggtcayccwgaagt,rev_name:

CO1R4, rev_seq: ccwvytardcctarraartgttg</INSDQualifier_value>

 $< \tt INSDQualifier_value> fwd_name: hoge1, fwd_seq: cgkgtgtatcttact, rev_name: hoge2, \\$

rev_seq: cg<i>gtgtatcttact</INSDQualifier_value>

<INSDQualifier_value>fwd_name: CO1P1, fwd_seq: ttgattttttggtcayccwgaagt, fwd_name:

CO1P2, fwd_seq: gatacacaggtcayccwgaagt, rev_name: CO1R4, rev_seq:

ccwvytardcctarraartgttg</INSDQualifier_value>

Comment fwd_seq and rev_seq are both mandatory; fwd_name and rev_name are both optional.

Both sequences must be presented in 5'to 3' order. The sequences must be
given in the symbols from Section 1 of this Annex, except for the modified bases,
which must be enclosed within angle brackets < >. In XML, the angle brackets < and
> must be substituted with < and > since they are reserved characters in XML.

6.47. Qualifier phenotype

Definition phenotype conferred by the feature, where phenotype is defined as a physical,

biochemical or behavioural characteristic or set of characteristics

Mandatory value format free text

Language-dependent: this value may require translation for National/Regional

procedures

	Example	<pre><insdqualifier_value>erythromycin resistance</insdqualifier_value></pre>
6.48.	Qualifier	plasmid
	Definition	name of naturally occurring plasmid from which the sequence was obtained, where plasmid is defined as an independently replicating genetic unit that cannot be described by chromosome or segment qualifiers
	Mandatory value format	free text
	Example	<insdqualifier_value>pC589</insdqualifier_value>
6.49.	Qualifier	pop_variant
	Definition	name of subpopulation or phenotype of the sample from which the sequence was derived
	Mandatory value format	free text Language-dependent: this value may require translation for National/Regional procedures
	Example	<insdqualifier_value>pop1</insdqualifier_value> <insdqualifier_value>Bear Paw</insdqualifier_value>
6.50.	Qualifier	product
	Definition	name of the product associated with the feature, e.g., the mRNA of an mRNA feature, the polypeptide of a CDS, the mature peptide of a mat_peptide, etc. $\ \ \ \ \ \ \ \ \ \ \ \ \ \ \ \ \ \ \$
	Mandatory value format	free text Language-dependent: this value may require translation for National/Regional procedures
	Example	<pre><insdqualifier_value>trypsinogen</insdqualifier_value> (when qualifier appears in CDS feature) <insdqualifier_value>trypsin</insdqualifier_value> (when qualifier appears in mat_peptide feature) <insdqualifier_value>XYZ neural-specific transcript</insdqualifier_value> (when qualifier appears in mRNA feature)</pre>
6.51.	Qualifier	protein_id
0.31.	Definition	protein sequence identification number, an integer used in a sequence listing to designate the protein sequence encoded by the coding sequence identified in the corresponding CDS feature key and translation qualifier
	Mandatory value format	an integer greater than zero
	Example	<insdqualifier_value>89</insdqualifier_value>
6.52.	Qualifier	proviral
	Definition	this qualifier is used to flag sequence obtained from a virus or phage that is integrated into the genome of another organism
	Value format	none
6.53.	Qualifier	pseudo
	Definition	indicates that this feature is a non-functional version of the element named by the feature key

Value format

Comment

The qualifier pseudo should be used to describe non-functional genes that are not formally described as pseudogenes, e.g., CDS has no translation due to other reasons than pseudogenization events. Other reasons may include sequencing or assembly errors. In order to annotate pseudogenes the qualifier pseudogene must be used, indicating the TYPE of pseudogene.

6.54. Qualifier pseudogene

Definition indicates that this feature is a pseudogene of the element named by the feature key

Mandatory value format

TYPE

none

where TYPE is one of the following controlled vocabulary terms or phrases:

processed unprocessed unitary allelic unknown

Example <INSDQualifier_value>processed</INSDQualifier_value>

<INSDQualifier_value>unprocessed</INSDQualifier_value>
<INSDQualifier_value>unitary</INSDQualifier_value>
<INSDQualifier_value>allelic</INSDQualifier_value>
<INSDQualifier_value>unknown</INSDQualifier_value>

Comment Definitions of TYPE values:

unprocessed - the pseudogene has arisen from a copy of the parent gene by
 duplication followed by accumulation of random mutations. The changes,
 compared to their functional homolog, include insertions, deletions,
 premature stop codons, frameshifts and a higher proportion of non-synonymous
 versus synonymous substitutions.

unitary - the pseudogene has no parent. It is the original gene, which is functional is some species but disrupted in some way (indels, mutation, recombination) in another species or strain.

allelic - a (unitary) pseudogene that is stable in the population but importantly it has a functional alternative allele also in the population. i.e., one strain may have the gene, another strain may have the pseudogene. MHC haplotypes have allelic pseudogenes.

unknown - the submitter does not know the method of pseudogenization.

6.55. Qualifier rearranged

Definition the so

the sequence presented in the entry has undergone somatic rearrangement as part of an adaptive immune response; it is not the unrearranged sequence that was inherited from the parental germline

Value format none

Comment

The rearranged qualifier must not be used to annotate chromosome rearrangements that are not involved in an adaptive immune response; germline and rearranged qualifiers must not be used in the same source feature; germline and rearranged qualifiers must only be used for molecules that can undergo somatic rearrangements as part of an adaptive immune response; these are the T-cell receptor (TCR) and immunoglobulin loci in the jawed vertebrates, and the unrelated variable lymphocyte receptor (VLR) locus in the jawless fish (lampreys and hagfish); germline and rearranged qualifiers should not be used outside of the Craniata (taxid=89593)

6.56. Qualifier recombination_class

Definition a structured description of the classification of recombination hotspot region within a sequence

Mandatory value format TYPE

where TYPE is one of the following controlled vocabulary terms or phrases:

meiotic

mitotic

non_allelic_homologous chromosome_breakpoint

other

Example <INSDQualifier_value>meiotic</INSDQualifier_value>

<INSDQualifier_value>chromosome_breakpoint</INSDQualifier_value>

Comment specific recombination classes not yet in the recombination_class controlled

vocabulary must be annotated by entering "other" as the recombination_class qualifier value and providing a brief explanation of the novel recombination_class

in a note qualifier

6.57. Qualifier regulatory_class

> Definition a structured description of the classification of transcriptional, translational,

replicational and chromatin structure related regulatory elements in a sequence

Mandatory value format TYPE

where TYPE is one of the following controlled vocabulary terms or phrases:

CAAT_signal

DNase_I_hypersensitive_site

enhancer

enhancer_blocking_element

GC signal

imprinting_control_region

insulator

locus_control_region

matrix_attachment_region minus_35_signal

minus_10_signal

polyA_signal_sequence

recoding_stimulatory_region

recombination_enhancer

replication_regulatory_region

response_element

ribosome_binding_site

riboswitch silencer

TATA_box terminator

transcriptional_cis_regulatory_region

uORF

other

<INSDQualifier_value>promoter</INSDQualifier_value> Example

<INSDQualifier_value>enhancer</INSDQualifier_value>

<INSDQualifier_value>ribosome_binding_site</INSDQualifier_value>

Comment specific regulatory classes not yet in the regulatory_class controlled vocabulary

> must be annotated by entering "other" as the $regulatory_class\ qualifier\ value\ and$ providing a brief explanation of the novel regulatory_class in a note qualifier

6.58. Qualifier replace

> Definition indicates that the sequence identified in a feature's location is replaced by the

sequence shown in the qualifier's value; if no sequence (i.e., no value) is

contained within the qualifier, this indicates a deletion

Mandatory value format free text

Example <INSDQualifier_value>a</INSDQualifier_value>

<INSDQualifier_value></INSDQualifier_value> - for a deletion

6.59.	Qualifier	ribosomal_slippage
	Definition	during protein translation, certain sequences can program ribosomes to change to an alternative reading frame by a mechanism known as ribosomal slippage
	Value format	none
	Comment	a join operator, e.g., [join(4861784,17874810)] must be used in the CDS feature location to indicate the location of ribosomal_slippage
6.60.	Qualifier	rpt_family
	Definition	type of repeated sequence; "Alu" or "Kpn", for example
	Mandatory value format	free text
	Example	<insdqualifier_value>Alu</insdqualifier_value>
6.61.	Qualifier	rpt_type
	Definition	structure and distribution of repeated sequence
	Mandatory value format	One of the following controlled vocabulary terms or phrases: tandem
		direct inverted
		flanking
		nested
		terminal
		dispersed long_terminal_repeat
		non_ltr_retrotransposon_polymeric_tract
		centromeric_repeat
		telomeric_repeat
		<pre>x_element_combinatorial_repeat y_prime_element</pre>
		other
	Example	<insdqualifier_value>inverted</insdqualifier_value>
		<pre><insdqualifier_value>long_terminal_repeat</insdqualifier_value></pre>
	Comment	Definitions of the values:
		tandem - a repeat that exists adjacent to another in the same orientation;
		direct - a repeat that exists not always adjacent but is in the same orientation; inverted - a repeat pair occurring in reverse orientation to one another on the same molecule;
		flanking - a repeat lying outside the sequence for which it has functional
		significance (eg. transposon insertion target sites); nested - a repeat that is disrupted by the insertion of another element;
		dispersed - a repeat that is found dispersed throughout the genome;
		terminal - a repeat at the ends of and within the sequence for which it has functional significance (eg. transposon LTRs);
		long_terminal_repeat- a sequence directly repeated at both ends of a defined
		sequence, of the sort typically found in retroviruses; non_ltr_retrotransposon_polymeric_tract - a polymeric tract, such as poly(dA),
		within a non LTR retrotransposon; centromeric_repeat - a repeat region found within the modular centromere;
		telomeric_repeat - a repeat region found within the telomere; x_element_combinatorial_repeat - a repeat region located between the X element and
		the telomere or adjacent Y' element; y_prime_element - a repeat region located adjacent to telomeric repeats or X element combinatorial repeats, either as a single copy or tandem repeat of
		two to four copies; other - a repeat exhibiting important attributes that cannot be described by other
		values.

6.62.	Qualifier	rpt_unit_range
	Definition	location of a repeating unit expressed as a range
	Mandatory value format	<pre><base_range> - where <base_range> is the first and last base (separated by two dots) of a repeating unit</base_range></base_range></pre>
	Example	<insdqualifier_value>202245</insdqualifier_value>
	Comment	used to indicate the base range of the sequence that constitutes a repeating unit within the region specified by the feature keys oriT and repeat_region.
6.63.	Qualifier	rpt_unit_seq
	Definition	identity of a repeat sequence
	Mandatory value format	free text
	Example	<insdqualifier_value>aagggc</insdqualifier_value> <insdqualifier_value>ag(5)tg(8)</insdqualifier_value> <insdqualifier_value>(AAAGA)6(AAAA)1(AAAGA)12</insdqualifier_value>
	Comment	used to indicate the literal sequence that constitutes a repeating unit within the region specified by the feature keys oriT and repeat_region
6.64.	Qualifier	satellite
	Definition	identifier for a satellite DNA marker, compose $\!$
	Mandatory value format	<pre><satellite_type>[:<class>][<identifier>] - where <satellite_type> is one of the following: satellite microsatellite minisatellite</satellite_type></identifier></class></satellite_type></pre>
	Example	<insdqualifier_value>satellite: Sla</insdqualifier_value> <insdqualifier_value>satellite: alpha</insdqualifier_value> <insdqualifier_value>satellite: gamma III</insdqualifier_value> <insdqualifier_value>microsatellite: DC130</insdqualifier_value>
	Comment	many satellites have base composition or other properties that differ from those of the rest of the genome that allows them to be identified.
6.65.	Qualifier	segment
	Definition	name of viral or phage segment sequenced
	Mandatory value format	free text
	Example	<insdqualifier_value>6</insdqualifier_value>
6.66.	Qualifier	serotype
	Definition	serological variety of a species characterized by its antigenic properties
	Mandatory value format	free text Language-dependent: this value may require translation for National/Regional procedures
	Example	<insdqualifier_value>B1</insdqualifier_value>
	Comment	used only with the source feature key; the Bacteriological Code recommends the use

of the term 'serovar' instead of 'serotype' for the prokaryotes; see the International Code of Nomenclature of Bacteria (1990 Revision) Appendix 10.B "Infraspecific Terms".

6.67.	Qualifier	serovar			
	Definition	serological variety of a species (usually a prokaryote) characterized by its antigenic properties			
	Mandatory value format Example Comment	free text Language-dependent: this value may require translation for National/Regional procedures <insdqualifier_value>0157:H7</insdqualifier_value> used only with the source feature key; the Bacteriological Code recommends the use of the term 'serovar' instead of 'serotype' for prokaryotes; see the International Code of Nomenclature of Bacteria (1990 Revision) Appendix 10.B "Infraspecific Terms".			
			6.68.	Qualifier	sex
				Definition	sex of the organism from which the sequence was obtained; sex is used for eukaryotic organisms that undergo meiosis and have sexually dimorphic gametes
	Mandatory value format	free text Language-dependent: this value may require translation for National/Regional procedures			
	Examples	<pre><insdqualifier_value>female</insdqualifier_value> <insdqualifier_value>male</insdqualifier_value> <insdqualifier_value>hermaphrodite</insdqualifier_value> <insdqualifier_value>unisexual</insdqualifier_value> <insdqualifier_value>bisexual</insdqualifier_value> <insdqualifier_value>asexual</insdqualifier_value> <insdqualifier_value>monoecious</insdqualifier_value> [or monecious] <insdqualifier_value>dioecious</insdqualifier_value> [or diecious]</pre>			
	Comment	The sex qualifier should be used (instead of mating_type qualifier) in the Metazoa, Embryophyta, Rhodophyta & Phaeophyceae; mating_type qualifier should be used (instead of sex qualifier) in the Bacteria, Archaea & Fungi; neither sex nor mating_type qualifiers should be used in the viruses; outside of the taxa listed above, mating_type qualifier should be used unless the value of the qualifier is taken from the vocabulary given in the examples above			
6.69.	Qualifier	standard_name			
	Definition	accepted standard name for this feature			
	Mandatory value format	free text this value may require translation for National/Regional procedures			
	Example	<insdqualifier_value>dotted</insdqualifier_value>			
	Comment	use standard_name qualifier to give full gene name, but use gene qualifier to give gene symbol (in the above example gene qualifier value is Dt).			
6.70.	Qualifier	strain			
	Definition	strain from which sequence was obtained			
	Mandatory value format	free text Language-dependent: this value may require translation for National/Regional			

procedures

	Example	<tnodquattitet_vatue>BALB/C</tnodquattitet_vatue>
	Comment	feature entries including a strain qualifier must not include the environmental_sample qualifier
6.71.	Qualifier	sub_clone
	Definition	sub-clone from which sequence was obtained
	Mandatory value format	free text Language-dependent: this value may require translation for National/Regional procedures
	Example	<insdqualifier_value>lambda-hIL7.20g</insdqualifier_value>
	Comment	a source feature must not contain more than one sub_clone qualifier; to indicate that the sequence was obtained from multiple sub_clones, multiple sources may be further described using the feature key "misc_feature" and the qualifier "note"
6.72.	Qualifier	sub_species
	Definition	name of sub-species of organism from which sequence was obtained
	Mandatory value format	free text Language-dependent: this value may require translation for National/Regional procedures
	Example	<insdqualifier_value>lactis</insdqualifier_value>
6.73.	Qualifier	sub_strain
	Definition	name or identifier of a genetically or otherwise modified strain from which sequence was obtained, derived from a parental strain (which should be annotated in the strain qualifier). sub_strain from which sequence was obtained
	Mandatory value format	free text Language-dependent: this value may require translation for National/Regional procedures
	Example	<insdqualifier_value>abis</insdqualifier_value>
	Comment	must be accompanied by a strain qualifier in a source feature; if the parental strain is not given, the modified strain should be annotated in the strain qualifier instead of sub_strain. For example, either a strain qualifier with the value K-12 and a substrain qualifier with the value MG1655 or a strain qualifier with the value MG1655
6.74.	Qualifier	tag_peptide
0.74		
	Definition	base location encoding the polypeptide for proteolysis tag of tmRNA and its termination codon
	Mandatory value format	<pre><base_range> - where <base_range> provides the first and last base (separated by two dots) of the location for the proteolysis tag</base_range></base_range></pre>
	Example	<insdqualifier_value>90122</insdqualifier_value>
	Comment	it is recommended that the amino acid sequence corresponding to the tag_peptide be annotated by describing a 5' partial CDS feature; e.g., CDS with a location of <90122

<INSDQualifier_value>BALB/c</INSDQualifier_value>

Example

6.75.	Qualifier	tissue_lib
	Definition	tissue library from which sequence was obtained
	Mandatory value format	free text Language-dependent: this value may require translation for National/Regional procedures
	Example	<insdqualifier_value>tissue library 772</insdqualifier_value>
6.76.	Qualifier	tissue_type
	Definition	tissue type from which the sequence was obtained
	Mandatory value format	free text Language-dependent: this value may require translation for National/Regional procedures
	Example	<insdqualifier_value>liver</insdqualifier_value>
6.77.	Qualifier	transl_except
	Definition	translational exception: single codon the translation of which does not conform to genetic code defined by organism or transl_table.
	Mandatory value format	(pos: <location>,aa:<amino_acid>) where <amino_acid> is the three letter abbreviation for the amino acid coded by the codon at the base_range position</amino_acid></amino_acid></location>
	Example	<pre><insdqualifier_value>(pos:213215,aa:Trp) </insdqualifier_value> <insdqualifier_value>(pos:462464,aa:OTHER) </insdqualifier_value> <insdqualifier_value>(pos:1017,aa:TERM) </insdqualifier_value> <insdqualifier_value>(pos:20002001,aa:TERM) </insdqualifier_value></pre>
	Comment	if the amino acid is not one of the specific amino acids listed in Section 3 of this Annex, use OTHER as <amino_acid> and provide the name of the unusual amino acid in a note qualifier; for modified amino-acid selenocysteine use three letter abbreviation 'Sec' (one letter symbol 'U' in amino-acid sequence) for <amino_acid>; for modified amino-acid pyrrolysine use three letter abbreviation 'Pyl' (one letter symbol 'O' in amino-acid sequence) for <amino_acid>; for partial termination codons where TAA stop codon is completed by the addition of 3' A residues to the mRNA either a single base_position or a base_range is used for the location, see the third and fourth examples above, in conjunction with a note qualifier indicating 'stop codon completed by the addition of 3' A residues to the mRNA'.</amino_acid></amino_acid></amino_acid>
6.78.	Qualifier	transl_table
27.01	Definition	definition of genetic code table used if other than universal or standard genetic code table. Tables used are described in this Annex
	Mandatory value format	<pre><integer> where <integer> is the number assigned to the genetic code table</integer></integer></pre>
	Example	<pre><insdqualifier_value>3</insdqualifier_value> - example where the yeast mitochondrial code is to be used</pre>
	Comment	if the transl_table qualifier is not used to further annotate a CDS feature key, then the CDS is translated using the Standard Code (i.e. Universal Genetic Code). Genetic code exceptions outside the range of specified tables are reported in transl_except qualifiers.
6.79.	Qualifier	trans_splicing
	Definition	indicates that exons from two RNA molecules are ligated in intermolecular reaction to form mature RNA $$

Value format none

Comment should be used on features such as CDS, mRNA and other features that are produced

as a result of a trans-splicing event. This qualifier must be used only when the

splice event is indicated in the "join" operator, e.g.,

join(complement(69611..69724),139856..140087) in the feature location

6.80. Qualifier translation

Definition one-letter abbreviated amino acid sequence derived from either the standard (or

universal) genetic code or the table as specified in a transl_table qualifier and

as determined by an exception in the transl_except qualifier

Mandatory value format contiguous string of one-letter amino acid abbreviations from Section 3 of this

Annex, "X" is to be used for AA exceptions.

Example <INSDQualifier_value>MASTFPPWYRGCASTPSLKGLIMCTW</INSDQualifier_value>

Comment to be used with CDS feature only; must be accompanied by protein_id qualifier when

the translation product contains four or more specifically defined amino acids; see transl_table for definition and location of genetic code Tables; only one of the qualifiers translation, pseudo and pseudogene are permitted to further annotate a

CDS feature.

6.81. Qualifier variety

Definition variety (= varietas, a formal Linnaean rank) of organism from which sequence was

derived.

Mandatory value format free text

Language-dependent: this value may require translation for National/Regional

procedures

Example <INSDQualifier_value>insularis</INSDQualifier_value>

Comment use the cultivar qualifier for cultivated plant varieties, i.e., products of

artificial selection; varieties other than plant and fungal variatas should be

annotated via a note qualifier, e.g., with the value
<INSDQualifier_value>breed:Cukorova</INSDQualifier_value>

6.xx Qualifier circular_RNA

Definition indicates that exons are out-of-order or overlapping because this spliced RNA product is a circular RNA (circRNA) created by backsplicing, for example when a downstream exon in the gene is

Value format none

SECTION 7: FEATURE KEYS FOR AMINO ACID SEQUENCES

This section contains the list of allow edfeature keys to be used for amino acid sequences. The feature keys are listed in alphabetic order.

7.1.	Feature Key	ACT_SITE
	Definition	Amino acid(s) involved in the activity of an enzyme
	Optional qualifiers	NOTE note
	Comment	Each amino acid residue of the active site must be annotated separately with the ACT_SITE feature key. The corresponding amino acid residue number must be provided as the location descriptor in the feature location element.
7.2.	Feature Key	BINDING
	Definition	Binding site for any chemical group (co-enzyme, prosthetic group, etc.). The chemical nature of the group is indicated in the NOTE note qualifier
	Mandatory qualifiers	note Note
	Comment	Examples of values for the "Note of examples" qualifier: "Heme (covalent)" and "Chloride." where appropriate, the features keys CA_BIND, DNA_BIND, METAL, and NP_BIND should be used rather than BINDING.
7.3.	Feature Key	CA_BIND
	Definition	Extent of a calcium-binding region
	Optional qualifiers	noteNoTE
7.4.	Feature Key	CARBOHYD
	Definition	Glycosylation site
	Mandatory qualifiers	note Note
	Comment	This key describes the occurrence of the attachment of a glycan (mono- or polysaccharide) to a residue of the protein. The type of linkage (C-, N- or O-linked) to the protein is indicated in the "Notenote" qualifier. If the nature of the reducing terminal sugar is known, its abbreviation is shown between parentheses. If three dots '' follow the abbreviation this indicates an extension of the carbohydrate chain. Conversely no dots means that a monosaccharide is linked. Examples of values used in the "NOTENOTE" qualifier: N-linked (GlcNAC); O-linked (GlcNAC); O-linked (Glc); C-linked (Man) partial; O-linked (Ara).
7.5.	Feature Key	CHAIN
	Definition	Extent of a polypeptide chain in the mature protein
	Optional qualifiers	noteNOTE
7.6.	Feature Key	COILED
	Definition	Extent of a coiled-coil region
	Optional qualifiers	noteNote

7.7.	Feature Key	COMPBIAS		
	Definition	Extent of a compositionally biased region		
	Optional qualifiers	note NOTE		
7.8.	Feature Key	CONFLICT		
	·			
	Definition	Different sources report differing sequences		
	Optional qualifiers	noteNote		
	Comment	Examples of values for the "Mossonte" qualifier: Missing; K -> Q; GSDSE -> RIRLR; V -> A.		
7.9.	Feature Key	CROSSLNK		
	Definition	Post translationally formed amino acid bonds		
	Mandatory qualifiers	noteWore		
	Comment	Covalent linkages of various types formed between two proteins (interchain cross-links) or between two parts of the same protein (intrachain cross-links); except for cross-links formed by disulfide bonds, for which the "DISULFID" feature key is to be used. For an interchain cross-link, the location descriptor in the feature location element is the residue number of the amino acid cross-linked to the other protein. For an intrachain cross-link, the location descriptor in the feature location element is the residue numbers of the cross-linked amino acids in "xy" format, e.g. "4250". The NOTE-NOTE qualifier indicates the nature of the cross-link; at least specifying the name of the conjugate and the identity of the two amino acids involved. Examples of values for the "NOTE-NOTE" qualifier: "Isoglutamyl cysteine thioester (Cys-Gln);" "Beta-methyllanthionine (Cys-Thr);" and "Glycyl lysine isopeptide (Lys-Gly) (interchain with G-Cter in ubiquitin)"		
7.10.	Feature Key	DISULFID		
	Definition	Disulfide bond		
	Mandatory qualifiers	noteNOTE		
	Comment	For an interchain disulfide bond, the location descriptor in the feature location element is the residue number of the cysteine linked to the other protein. For an intrachain cross-link, the location descriptor in the feature location element is the residue numbers of the linked cysteines in "xy" format, e.g. "4250". For interchain disulfide bonds, the NOTE note qualifier indicates the nature of the cross-link, by identifying the other protein, for example, "Interchain (between A and B chains)"		
7.11.	Feature Key	DNA_BIND		
	Definition	Extent of a DNA-binding region		
	Mandatory qualifiers	note ^{NOTE}		
	Comment	The nature of the DNA-binding region is given in the NOTE-note qualifier. Examples of values for the "NOTE-note" qualifier: "Homeobox" and "Myb 2"		
7.12.	Feature Key	DOMAIN		
	Definition	Extent of a domain, which is defined as a specific combination of secondary structures organized into a characteristic three-dimensional structure or fold		

	Mandatory qualifiers <u>note</u> Note			
	Comment	The domain type is given in the NOTE-note qualifier. Where several copies of a domain are present, the domains are numbered. Examples of values for the "NOTE-note" qualifier: "Ras-GAP" and "Cadherin 1"		
7.13.	Feature Key	HELIX		
	Definition	Secondary structure: Helices, for example, Alpha-helix; 3(10) helix; or Pi-helix		
	Optional qualifiers	noteNOTE		
	Comment	This feature is used only for proteins whose tertiary structure is known. Only three types of secondary structure are specified: helices (key HELIX), beta-strands (key STRAND) and turns (key TURN). Residues not specified in one of these classes are in a 'loop' or 'random-coil' structure.		
7.14.	Feature Key	INIT_MET		
	Definition	Initiator methionine		
	Optional qualifiers	note More		
	Comment	The location descriptor in the feature location element is "1". This feature key indicates the N-terminal methionine is cleaved off. This feature is not used when the initiator methionine is not cleaved off.		
7.15.	Feature Key	INTRAMEM		
	Definition	Extent of a region located in a membrane without crossing it		
	Optional qualifiers	noteNOTE		
7.16.	Feature Key	LIPID		
	Definition	Covalent binding of a lipid moiety		
	Mandatory qualifiers	noteNote:		
	Comment	The chemical nature of the bound lipid moiety is given in the MOTE_note_qualifier, indicating at least the name of the lipidated amino acid. Examples of values for the "MOTE_note" qualifier: "N-myristoyl glycine"; "GPI-anchor amidated serine" and "S-diacylglycerol cysteine."		
7.17.	Feature Key	METAL		
	Definition	Binding site for a metal ion.		
	Mandatory qualifiers	noteNOTE		
	Comment	The NOTE note qualifier indicates the nature of the metal. Examples of values for the "NOTE note" qualifier: "Iron (heme axial ligand)" and "Copper".		
7.18.	Feature Key	MOD_RES		
	Definition	Posttranslational modification of a residue		
	Mandatory qualifiers	note _{NOTE}		
	Comment	The chemical nature of the modified residue is given in the More note qualifier, indicating at least the name of the post-translationally modified amino acid. If		

the modified amino acid is listed in Section 4 of this Annex, the abbreviation may be used in place of the the full name. Examples of values for the "MOSF note" qualifier: "N-acetylalanine"; "3-Hyp"; and "MeLys" or "N-6-methyllysine"

7.19.	Feature Key	MOTIF
	Definition	Short (up to 20 amino acids) sequence motif of biological interest
	Optional qualifiers	note NOTE
7.20.	Feature Key	MUTAGEN
	Definition	Site which has been experimentally altered by mutagenesis
	Optional qualifiers	note Note:
7.21.	Feature Key	NON_STD
,		
	Definition	Non-standard amino acid
	Optional qualifiers	note NOTE
	Comment	This key <u>only</u> describes the occurrence of non-standard amino acids selenocysteine (U) and pyrrolysine (O) in the amino acid sequence.
7.22.	Feature Key	NON_TER
	Definition	The residue at an extremity of the sequence is not the terminal residue
	Optional qualifiers	note Notes
	Comment	If applied to position 1, this means that the first position is not the N-terminus of the complete molecule. If applied to the last position, it means that this position is not the C-terminus of the complete molecule.
7.23.	Feature Key	NP_BIND
	Definition	Extent of a nucleotide phosphate-binding region
	Mandatory qualifiers	notewers
	Manuacory quarrilers	
	Comment	The nature of the nucleotide phosphate is indicated in the NOTE note qualifier. Examples of values for the "NOTE note" qualifier: "ATP" and "FAD".
7.24.	Feature Key	PEPTIDE
	Definition	Extent of a released active peptide
	Optional qualifiers	note <mark>NOTE</mark>
7.25.	Feature Key	PROPEP
	Definition	Extent of a propeptide
	Optional qualifiers	note <mark>NOTE</mark>

7.26.	Feature Key	REGION
	Definition	Extent of a region of interest in the sequence
	Optional qualifiers	note Note
7.27.	Feature Key	REPEAT
	Definition	Extent of an internal sequence repetition
	Optional qualifiers	note ^{NOTE}
7.28.	Feature Key	SIGNAL
	Definition	Extent of a signal sequence (prepeptide)
	Optional qualifiers	note
7.29.	Feature Key	SITE
	Definition	Any interesting single amino-acid site on the sequence that is not defined by another feature key. It can also apply to an amino acid bond which is represented by the positions of the two flanking amino acids
	Mandatory qualifier	noteNote
	Comment	When SITE is used to annotate a modified amino acid the value for the qualifier "NOTE note" must either be an abbreviation set forth in Section 4 of this Annex, or the complete, unabbreviated name of the modified amino acid.
7.30.	Feature Key	SOURCE source
	Definition	Identifies the source of the sequence; this key is mandatory; every sequence will have a single <pre>sourceSource</pre> feature spanning the entire sequence
	Mandatory qualifiers	MOL_TXPSmol_type GRCANISMorganism
	Optional qualifiers	note Nove
7.31.	Feature Key	STRAND
	Definition	Secondary structure: Beta-strand; for example Hydrogen bonded beta-strand or residue in an isolated beta-bridge
	Optional qualifiers	note <mark>Note</mark>
	Comment	This feature is used only for proteins whose tertiary structure is known. Only three types of secondary structure are specified: helices (key HELIX), beta-strands (key STRAND) and turns (key TURN). Residues not specified in one of these classes are in a 'loop' or 'random-coil' structure.
7.32.	Feature Key	TOPO_DOM
	Definition	Topological domain
	Optional qualifiers	note <mark>Note</mark>

7.33.	Feature Key	TRANSMEM
	Definition	Extent of a transmembrane region
	Optional qualifiers	noteNOTE
7.34.	Feature Key	TRANSIT
	Definition	Extent of a transit peptide (mitochondrion, chloroplast, thylakoid, cyanelle, peroxisome etc.)
	Optional qualifiers	note Nove
7.35.	Feature Key	TURN
	Definition	Secondary structure Turns, for example, H-bonded turn (3-turn, 4-turn or 5-turn)
	Optional qualifiers	note NOTE
	Comment	This feature is used only for proteins whose tertiary structure is known. Only three types of secondary structure are specified: helices (key HELIX), beta-strands (key STRAND) and turns (key TURN). Residues not specified in one of these classes are in a 'loop' or 'random-coil' structure.
7.36.	Feature Key	UNSURE
7.50.		
	Definition	Uncertainties in the sequence
	Optional qualifiers	note <mark>NOTE</mark>
	Comment	Used to describe region(s) of an amino acid sequence for which the authors are unsure about the sequence presentation.
7.37.	Feature Key	VARIANT
	Definition	Authors report that sequence variants exist
	Optional qualifiers	note NOTE
7.38.	Feature Key	VAR_SEQ
	Definition	Description of sequence variants produced by alternative splicing, alternative promoter usage, alternative initiation and ribosomal frameshifting
	Optional qualifiers	note More
7.39.	Feature Key	ZN_FING
	Definition	Extent of a zinc finger region
	Mandatory qualifiers	note NOTE
	Comment	The type of zinc finger is indicated in the MOLE_note qualifier. For example: "GATA-type" and "NR C4-type"

SECTION 8: QUALIFIERS FOR AMINO ACID SEQUENCES

This section contains the list of allow ed qualifiers to be used for amino acid sequences.

Where the value format is free text that is identified as language-dependent, one of the following must be used:

- 1) the INSDQualifier value element; or
- 2) the NonEnglishQualifier value element; or
- 3) both the INSDQualifier value element and the NonEnglishQualifier value element.

Where the value format is not identified as language-dependent free text, the INSDQualifier_value element must be used and the NonEnglishQualifier_value element must not be used.

PLEASE NOTE: Any qualifier value provided for a qualifier with a "free text" value format may require translation for national or regional procedures. The qualifiers listed in the following table are considered to have language-dependent free text values:

Table 6: List of qualifiers for amino acid sequences with language-dependent free text values

Section	Language-Dependent Free Text Value
8.2	NOT E <mark>note</mark>
8.3	ORGANISM <u>organis</u> m

8.1.	Qualifier	MOL_TYPE <mark>mol_type</mark>
	Definition	In vivo molecule type of sequence
	Mandatory value format	protein
	Example	<insdqualifier_value>protein</insdqualifier_value>
	Comment	The "MOL_TYPEmol_type" qualifier is mandatory on the SOURCE_source_feature key.
8.2.	Qualifier	NOTE <mark>note</mark>
	Definition	Any comment or additional information
	Mandatory value format	free text Language-dependent: this value may require translation for National/Regional procedures
	Example	<insdqualifier_value>Heme (covalent)</insdqualifier_value>
	Comment	The "NOTE note" qualifier is mandatory for the feature keys: BINDING; CARBOHYD; CROSSLNK; DISULFID; DNA_BIND; DOMAIN; LIPID; METAL; MOD_RES; NP_BIND; SITE and ZN_FING
	510	
8.3.	Qualifier	ORGANISM <mark>organism</mark>
	Definition	Scientific name of the organism that provided the peptide
	Mandatory value format	free text Language-dependent: this value may require translation for National/Regional procedures
	Example	<insdqualifier_value>Homo sapiens</insdqualifier_value>
	Comment	The " <u>presents organism</u> " qualifier is mandatory for the <u>source</u> feature key.

SECTION 9: GENETIC CODE TABLES

Table 7 reproduces Genetic Code Tables to be used for translating coding sequences. The value for the trans_table qualifier is the number assigned to the corresponding genetic code table. Where a CDS feature is described with a translation qualifier but not a transl_table qualifier, the 1 - Standard Code is used by default for translation. (Note: Genetic code tables 7, 8, 15, and 17 to 20 do not exist, therefore these numbers do not appear in Table 7.)

Table 7: Genetic Code Tables

```
1 - Standard Code
AAS = FFLLSSSSYY**CC*WLLLLPPPPHHQQRRRRIIIMTTTTNNKKSSRRVVVVAAAADDEEGGGG
Base2 = ttttccccaaaaggggttttccccaaaaggggttttccccaaaaggggttttccccaaaagggg
2 - Vertebrate Mitochondrial Code
AAS = FFLLSSSSYY**CCWWLLLLPPPPHHQQRRRRIIMMTTTTNNKKSS**VVVVAAAADDEEGGGG
Base2 = ttttccccaaaaggggttttccccaaaaggggttttccccaaaaggggttttccccaaaagggg
3 - Yeast Mitochondrial Code
AAS = FFLLSSSSYY**CCWWTTTTPPPPHHQQRRRRIIMMTTTTNNKKSSRRVVVVAAAADDEEGGGG
    -----MM------M
Starts =
ttttccccaaaaggggttttccccaaaaggggttttccccaaaaggggttttccccaaaagggg
4 - Mold, Protozoan, Coelenterate Mitochondrial Code &
            Mycoplasma/SpiroplasmaCode
AAS = FFLLSSSSYY**CCWWLLLLPPPPHHQQRRRRIIIMTTTTNNKKSSRRVVVVAAAADDEEGGGG
Base2 = ttttccccaaaaggggttttccccaaaaggggttttccccaaaaggggt
5 - Invertebrate Mitochondrial Code
AAS = FFLLSSSSYY**CCWWLLLLPPPPHHQQRRRRIIMMTTTTNNKKSSSSVVVVAAAADDEEGGGG
   Starts =
Base2 = ttttccccaaaaggggttttccccaaaaggggttttccccaaaaggggttttccccaaaagggg
6 - Ciliate, Dasycladacean and Hexamita Nuclear Code
AAS = FFLLSSSSYYQQCC*WLLLLPPPPHHQQRRRRIIIMTTTTNNKKSSRRVVVVAAAADDEEGGGG
Starts =
Base2 = ttttccccaaaaggggttttccccaaaaggggttttccccaaaaggggttttccccaaaagggg
```

9 - Echinoderm and Flatworm Mitochondrial Code AAS = FFLLSSSSYY**CCWWLLLPPPPHHQQRRRRIIIMTTTTNNNKSSSSVVVVAAAADDEEGGGG Base2 = ttttccccaaaaggggttttccccaaaaggggttttccccaaaaggggttttccccaaaagggg 10 - Euplotid Nuclear Code AAS = FFLLSSSSYY**CCCWLLLLPPPPHHQQRRRRIIIMTTTTNNKKSSRRVVVVAAAADDEEGGGG Base2 = ttttccccaaaaggggttttccccaaaaggggttttccccaaaaggggtttttccccaaaagggg 11 - Bacterial, Archaeal, and Plant Plastid Code AAS = FFLLSSSSYY**CC*WLLLPPPPHHQQRRRRIIIMTTTTNNKKSSRRVVVVAAAADDEEGGGG Starts = Base2 = ttttccccaaaaggggttttccccaaaaggggttttccccaaaaggggttttccccaaaagggg 12 - Alternative Yeast Nuclear Code AAS = FFLLSSSSYY**CC*WLLLSPPPPHHQQRRRRIIIMTTTTNNKKSSRRVVVVAAAADDEEGGGG Base2 = ttttccccaaaaggggttttccccaaaaggggttttccccaaaaggggttttccccaaaagggg 13 - Ascidian Mitochondrial Code AAS = FFLLSSSSYY**CCWWLLLPPPPHHQQRRRRIIMMTTTTNNKKSSGGVVVVAAAADDEEGGGG Base2 = ttttccccaaaaggggttttccccaaaaggggttttccccaaaaggggttttccccaaaagggg 14 - Alternative Flatworm Mitochondrial Code AAS = FFLLSSSSYYY*CCWWLLLPPPPHHQQRRRRIIIMTTTTNNNKSSSSVVVVAAAADDEEGGGG Starts = Base2 = ttttccccaaaaggggttttccccaaaaggggttttccccaaaaggggttttccccaaaagggg $Base 3 \quad = \quad t cag t c$ 16 - Chlorophycean Mitochondrial Code AAS = FFLLSSSSYY*LCC*WLLLLPPPPHHQQRRRRIIIMTTTTNNKKSSRRVVVVAAAADDEEGGGG _____M_____ Starts = Base2 = ttttccccaaaaggggttttccccaaaaggggttttccccaaaaggggttttccccaaaagggg

21 - Trematode Mitochondrial Code AAS = FFLLSSSSYY**CCWWLLLPPPPHHQQRRRRIIMMTTTTNNNKSSSSVVVVAAAADDEEGGGG Base2 = ttttccccaaaaggggttttccccaaaaggggttttccccaaaaggggttttccccaaaagggg 22 - Scenedesmus obliquus Mitochondrial Code FFLLSS*SYY*LCC*WLLLLPPPPHHQQRRRRIIIMTTTTNNKKSSRRVVVVAAAADDEEGGGG AAS = Base2 = ttttccccaaaaggggttttccccaaaaggggttttccccaaaaggggttttccccaaaagggg 23 - Thraustochytrium Mitochondrial Code AAS = FF*LSSSSYY**CC*WLLLLPPPPHHQQRRRRIIIMTTTTNNKKSSRRVVVVAAAADDEEGGGG -----M-----M-----Starts = Base2 = ttttccccaaaaggggttttccccaaaaggggttttccccaaaaggggttttccccaaaagggg 24 - Pterobranchia Mitochondrial Code FFLLSSSSYY**CCWWLLLLPPPPHHQQRRRRIIIMTTTTNNKKSSSKVVVVAAAADDEEGGGG AAS = Base2 = ttttccccaaaaggggttttccccaaaaggggttttccccaaaaggggttttccccaaaagggg 25 - Candidate Division SR1 and Gracilibacteria Code = FFLLSSSSYY**CCGWLLLLPPPPHHQQRRRRIIIMTTTTNNKKSSRRVVVVAAAADDEEGGGG Base2 = ttttccccaaaaqqqqttttccccaaaaqqqqttttccccaaaaqqqq 26 - Pachysolentannophilus Nuclear Code AAS = FFLLSSSSYY**CC*WLLLAPPPPHHQQRRRRIIIMTTTTNNKKSSRRVVVVAAAADDEEGGGG 27 - Karyorelict Nuclear Code AAS = FFLLSSSSYYQQCCWWLLLLPPPPHHQQRRRRIIIMTTTTNNKKSSRRVVVVAAAADDEEGGGG Base2 = ttttccccaaaaggggttttccccaaaaggggttttccccaaaaggggttttccccaaaagggg

28 - Condylostoma Nuclear Code AAS = FFLLSSSSYYQQCCWWLLLLPPPPHHQQRRRRIIIMTTTTNNKKSSRRVVVVAAAADDEEGGGG Starts = ------**--* Base2 = ttttccccaaaaggggttttccccaaaaggggttttccccaaaaggggttttccccaaaagggg 29 - Mesodinium Nuclear Code AAS = FFLLSSSSYYYYCC*WLLLLPPPPHHQQRRRRIIIMTTTTNNKKSSRRVVVVAAAADDEEGGGG Base2 = ttttccccaaaaggggttttccccaaaaggggttttccccaaaaggggttttccccaaaagggg 30 - Peritrich Nuclear Code AAS = FFLLSSSSYYEECC*WLLLLPPPPHHQQRRRRIIIMTTTTNNKKSSRRVVVVAAAADDEEGGGG -----M------M Base2 = ttttccccaaaaggggttttccccaaaaggggttttccccaaaaggggttttccccaaaagggg 31 - Blastocrithidia Nuclear Code AAS = FFLLSSSSYYEECCWWLLLLPPPPHHOORRRRIIIMTTTTNNKKSSRRVVVVAAAADDEEGGGG Base2 = ttttccccaaaaggggttttccccaaaaggggttttccccaaaaggggttttccccaaaagggg 33 - Cephalodiscidae Mitochondrial UAA-Tyr Code AAS = FFLLSSSSYYY*CCWWLLLLPPPPHHQQRRRRIIIMTTTTNNKKSSSKVVVVAAAADDEEGGGG Base2 = ttttccccaaaaggggttttccccaaaaggggttttccccaaaaggggttttccccaaaagggg

[Annex II of ST.26 follows]

ANNEX II

DOCUMENT TYPE DEFINITION (DTD) FOR SEQUENCE LISTING

Version 1.3

Proposal presented by the Sequence Listings Task Force for consideration and approval at CWS/9. Revision approved by the Committee on WIPO Standards (CWS) at its eighth session on Docomber 1, 2020

<pre><?xml version="1.0" encoding="UTF-8"?> <!--Annex II of WIPO Standard ST.26, Document Type Definition (DTD) for Sequence Listing</pre--></pre>
This entity may be identified by the PUBLIC identifier: ***********************************
**** PUBLIC "-//WIPO//DTD SEQUENCE LISTING 1.3//EN" "ST26SequenceListing_ <mark>V1_3</mark> .dtd" ***********************************
**** * PUBLIC DTD URL
* https://www.wipo.int/standards/dtd/ST26SequenceListing_V1_3.dtd ***********************************
* Revision of Annex II to WIPO Standard ST.26 was approved by the Committee on WIPO * Standards (CWS) at its eighth session.

* CONTACTS ************************************
* * xml.standards@wipo.int *
* * ** ** ** ** ** ** ** ** ** ** ** **
* NOTES *************************
* The sequence data part is a subset of the complete INSDC DTD V.1.5 that only covers * the requirements of WIPO Standard ST.26.

* REVISION HISTORY ************************************
2020-05-20: Version 1.3 approved at CWS/8. Changes:
- Optional originalFreeTextLanguageCode attribute added to <st26sequencelisting> to allow applicants to indicate the language of the free text in the original sequence listing Optional nonEnglishFreeTextLanguageCode attribute added to <st26sequencelisting> to allow applicants to indicate the language of the free text provided in the element <nonenglishqualifier value="">.</nonenglishqualifier></st26sequencelisting></st26sequencelisting>
- Optional id attribute added to INSDQualifier to facilitate comparison of language-dependent qualifier values between sequence listings. - Optional element <nonenglishqualifier_value> added to element <insdqualifier> to allow applicants to type language-dependent qualifiers in a non-English Language with the characters set forth in paragraph 40(a) of the ST.26 main body document.</insdqualifier></nonenglishqualifier_value>
2018-10-19: Version 1.2 approved at CWS/6. Changes:
<pre><insdqualifier*> changed to <insdqualifier+> for alignment with business needs and advice from NCBI (an INSDFeature_quals element (if present) should have one or more INSDQualifier elements).</insdqualifier+></insdqualifier*></pre>
2017-06-02: Version 1.1 approved at the CWS/5 Changes:

```
Comments added to <INSDSeq length>, <INSDSeq division> and <INSDSeq sequence> to clarify
the reason of the differences between the INSDC DTD v.1.5 and ST26 Sequence Listing DTD
V1 1.
2016-03-24: Version 1.0 adopted at the CWS/4Bis
2014-03-11: Final draft for adoption.
******************
ST26SequenceListing
* ROOT ELEMENT
<!ELEMENT ST26SequenceListing ((ApplicantFileReference | (ApplicationIdentification,</pre>
ApplicantFileReference?)), EarliestPriorityApplicationIdentification?, (ApplicantName,
ApplicantNameLatin?)?, (InventorName, InventorNameLatin?)?, InventionTitle+,
SequenceTotalQuantity, SequenceData+)>
<!--The elements ApplicantName and InventorName are optional in this DTD to facilitate
the conversion between various encoding schemes -->
<!--originalFreeTextLanguageCode:
The language code (see reference in paragraph 9 to ISO 639-1:2002) for the single original
language in which the language-dependent free text qualifiers (NonEnglishQualifier value)
were prepared.
-->
<!--nonEnglishFreeTextLanguageCode:
The language code (see reference in paragraph 9 to ISO 639-1:2002) for the language in
which the language-dependent free text qualifiers (NonEnglishQualifier value) currently
correspond.
-->
<!ATTLIST ST26SequenceListing
              dtdVersion CDATA #REQUIRED
              fileName CDATA #IMPLIED
              softwareName CDATA #IMPLIED
              softwareVersion CDATA #IMPLIED
              productionDate CDATA #IMPLIED
              originalFreeTextLanguageCode CDATA #IMPLIED
              nonEnglishFreeTextLanguageCode CDATA #IMPLIED
<!--ApplicantFileReference
Applicant's or agent's file reference, mandatory if application identification not
provided.
-->
<!ELEMENT ApplicantFileReference (#PCDATA)>
<!--ApplicationIdentification
Application identification for which the sequence listing is submitted, when available.
<!ELEMENT ApplicationIdentification (IPOfficeCode, ApplicationNumberText, FilingDate?)>
<!--EarliestPriorityApplicationIdentification
Identification of the earliest priority application, which contains IPOfficeCode,
ApplicationNumberText and FilingDate elements.
<!ELEMENT EarliestPriorityApplicationIdentification (IPOfficeCode, ApplicationNumberText,</pre>
FilingDate?)>
<!--ApplicantName
The name of the first mentioned applicant in characters set forth in paragraph 40(a) of the
ST.26 main body document.
<!--languageCode: Appropriate language code from ISO 639-1-Codes for the representation of
names of languages - Part 1: Alpha-2
<!ELEMENT ApplicantName (#PCDATA)>
<!ATTLIST ApplicantName
             languageCode CDATA #REQUIRED
<!--ApplicantNameLatin
\hbox{Where ApplicantName is typed in characters other than those as set forth in paragraph}
40(b), a translation or transliteration of the name of the first mentioned applicant must
also be typed in characters as set forth in paragraph 40(b) of the ST.26 main body
document.
-->
```

```
<!ELEMENT ApplicantNameLatin (#PCDATA) >
<!--InventorName
Name of the first mentioned inventor typed in the characters as set forth in paragraph
40(a).-->
<!--languageCode: Appropriate language code from ISO 639-1-Codes for the representation of
names of languages - Part 1: Alpha-2
<!ELEMENT InventorName (#PCDATA)>
<!ATTLIST InventorName
              languageCode CDATA #REQUIRED
<!--InventorNameLatin
Where InventorName is typed in characters other than those as set forth in paragraph 40(b),
a translation or transliteration of the first mentioned inventor may also be typed in
characters as set forth in paragraph 40(b).
<!ELEMENT InventorNameLatin (#PCDATA)>
<!--InventionTitle
Title of the invention typed in the characters as set forth in paragraph 40(a) in the
language of filing. A translation of the title of the invention into additional languages
may be typed in the characters as set forth in paragraph 40(a) using additional
InventionTitle elements. The title of invention should be between two to seven words. Preferably two to seven words.
-->
<!--languageCode: Appropriate language code from ISO 639-1 - Codes
for the representation of names of languages - Part 1: Alpha-2
<!ELEMENT InventionTitle (#PCDATA)>
<!ATTLIST InventionTitle
              languageCode CDATA #REQUIRED
<!--SequenceTotalOuantity
Indicates the total number of sequences in the document.
Its purpose is to be quickly accessible for automatic processing.
-->
<!ELEMENT SequenceTotalQuantity (#PCDATA)>
<!--SequenceData
Data for individual Sequence.
For intentionally skipped sequences see the ST.26 main body document.
-->
<!ELEMENT SequenceData (INSDSeq)>
<!ATTLIST SequenceData
              sequenceIDNumber CDATA #REQUIRED
<!--IPOfficeCode
ST.3 code. For example, if the application identification is PCT/IB2013/099999, then
IPOfficeCode value will be "IB" for the International Bureau of WIPO.
<!ELEMENT IPOfficeCode (#PCDATA)>
<!--ApplicationNumberText
The application identification as provided by the office of filing (e.g. PCT/IB2013/099999)
<!ELEMENT ApplicationNumberText (#PCDATA)>
<!--FilingDate
The date of filing of the patent application for which the sequence listing is submitted in
ST.2 format "CCYY-MM-DD", using a 4-digit calendar year, a 2-digit calendar month and a 2-
digit day within the calendar month, e.g., 2015-01-31. For details, please see paragraphs 7
(a) and 11 of WIPO Standard ST.2.
<!ELEMENT FilingDate (#PCDATA)>
* INSD Part
******************
The purpose of the INSD part of this DTD is to define a customized DTD for sequence
```

The purpose of the INSD part of this DTD is to define a customized DTD for sequence listings to support the work of IP offices while facilitating the data exchange with the public repositories.

The INSD part is subset of the INSD DTD v1.5 and as such can only be used to generate an XML instance as it will not support the complete INSD structure.

This part is based on:

The International Nucleotide Sequence Database (INSD) collaboration. INSDSeq provides the elements of a sequence as presented in the GenBank/EMBL/DDBJ-style flatfile formats. Not all elements are used here. <!--INSDSea Sequence data. Changed INSD V1.5 DTD elements, INSDSeq division and INSDSeq sequence from optional to mandatory per business requirements. <!ELEMENT INSDSeq (INSDSeq length, INSDSeq moltype, INSDSeq division, INSDSeq otherseqids?, INSDSeq feature-table?, INSDSeq sequence)> <!--INSDSeq length The length of the sequence. INSDSeq length allows only integer. <!ELEMENT INSDSeq length (#PCDATA)> <!--INSDSeq_moltype Admissible values: DNA, RNA, AA <!ELEMENT INSDSeq_moltype (#PCDATA)> <!--INSDSeq division Indication that a sequence is related to a patent application. Must be populated with the value PAT. --> <!ELEMENT INSDSeq_division (#PCDATA)> <!--INSDSeq other-seqids In the context of data exchange with database providers, the Patent Offices IPOs should populate for each sequence the element INSDSeq other-seqids with one INSDSeqid containing a reference to the corresponding published patent and the sequence identification. <!ELEMENT INSDSeq other-seqids (INSDSeqid?)> <!--INSDSeq_feature-table Information on the location and roles of various regions within a particular sequence. Whenever the element INSDSeq feature-table is used, it must contain at least one feature. --> <!ELEMENT INSDSeq_feature-table (INSDFeature+)> <!--INSDSeq_sequence The residues of the sequence. The sequence must not contain numbers, punctuation or whitespace characters. <!ELEMENT INSDSeq sequence (#PCDATA)> <!--INSDSeqid Intended for the use of Patent Offices IPOs in data exchange only. pat|{office code}|{publication number}|{document kind code}|{Sequence identification number} where office code is the code of the IP office publishing the patent document, publication number is the publication number of the application or patent, document kind code is the letter codes to distinguish patent documents as defined in ST.16 and Sequence identification number is the number of the sequence in that application or patent Example: pat | WO | 2013 999 999 | A1 | 1234 56 This represents the 123456th sequence from WO patent publication No. 2013999999 (A1) <!ELEMENT INSDSeqid (#PCDATA)> <!--INSDFeature Description of one feature. <!ELEMENT INSDFeature (INSDFeature key, INSDFeature location, INSDFeature quals?)> <!--INSDFeature key A word or abbreviation indicating a feature. <!ELEMENT INSDFeature key (#PCDATA)> <!--INSDFeature_location Region of the presented sequence which corresponds to the feature. <!ELEMENT INSDFeature_location (#PCDATA)> <!--INSDFeature quals

```
List of qualifiers containing auxiliary information about a feature.
<!ELEMENT INSDFeature quals (INSDQualifier+)>
<!--INSDQualifier
Additional information about a feature.
For coding sequences and variants see the ST.26 main body document.
-->
<!--id
Unique identifier for the INSDQualifier to facilitate comparison of versions of a sequence
listing specifically having language-dependent qualifier values in different languages.
<!ELEMENT INSDQualifier (INSDQualifier name, INSDQualifier value?,
NonEnglishQualifier value?)>
<!ATTLIST INSDQualifier
                      id ID #IMPLIED
<!--INSDQualifier name
Name of the qualifier.
-->
<!ELEMENT INSDQualifier name (#PCDATA)>
<!--INSDQualifier value
Value of the qualifier. Where the qualifier is language-dependent its value must be in the
English language and typed with the characters set forth in paragraph 40 (b).
-->
<!ELEMENT INSDQualifier value (#PCDATA)>
<!--NonEnglishQualifier value
Value of a language-dependent qualifier in a language that is not English and typed with the characters set forth in paragraph 40 (a). The language is indicated with the attribute
nonEnglishFreeTextLanguageCode.
<!ELEMENT NonEnglishQualifier value (#PCDATA)>
```

[Annex III of ST.26 follows]

ANNEX III

SEQUENCE LISTING SPECIMEN (XML file)

Version 1.3

Proposal presented by the Sequence Listings Task Force for considerationand approval at CWS/9Revision approved by the Committee on WIPO Standards (CWS) at its eighth session on December 4, 2020

The Annex III is available at: http://www.wipo.int/edocs/mdocs/ows/en/cws 9/cws 9 12-relatedannex ii.xml

[Annex V of ST.26 follows]

Editorial note: Annex IV was excluded from this document considering that no change is proposed at CWS/9.

ANNEX V

ADDITIONAL DATA EXCHANGE REQUIREMENTS (FOR PATENT OFFICES IPOS ONLY)



Proposal presented by the Sequence Listings Task Force for consideration and approval at CWS/9Revision approved by the Committee on WIPO Standards (CWS) at its eighth session on December 4, 2020

In the context of data exchange with database providers (INSD members), the Patent-Intellectual Property Offices should populate for each sequence the element INSDSeq_other-seqids with one INSDSeqid containing a reference to the corresponding published patent and the sequence identification number in the following format:

patl{office code}|{publication number}|{document kind code}|{sequence identification number}

where office code is the code of the IP office publishing the patent document as set forth in ST.3; document kind code is the code for the identification of different kinds of patent documents as set forth in ST.16; publication number is the publication number of the application or patent; and Sequence identification number is the number of the sequence in that application or patent.

Example:

pat|WO|2013999999|A1|123456

Which would be translated into a valid XML instance as:

```
<INSDSeq_other-seqids>
  <INSDSeqid>pat|W0|2013999999|A1|123456</INSDSeqid>
</INSDSeq other-seqids>
```

Where "123456" is the 123456th sequence from the WO publication no. 2013999999 (A1).

[Annex VI of ST.26 follows]

ANNEX VI

GUIDANCE DOCUMENT WITH ILLUSTRATED EXAMPLES



Proposal presented by the Sequence Listings Task Force for consideration and approval at CWS/9Revision approved by the Committee on WIPO Standards (CWS) at its eighth session on December 4, 2020

TABLE OF CONTENTS

INTRODUCTION.	3.26.vi.2
EXAMPLE INDEX	3.26.vi.7
EXAMPLES.	
A PPENDIX	

INTRODUCTION

This Standard indicates as one of its purposes, to "allow applicants to draw up a single sequence listing in a patent application acceptable for the purposes of both international and national or regional procedures." The purpose of this Guidance Document is to ensure that all applicants and Intellectual Property Offices (IPOs) understand and agree on the requirements for inclusion and representation of sequence disclosures, such that this purpose is realized.

This guidance document consists of this introduction, an example index, examples of sequence disclosures, and an appendix containing a sequence listing in XML with sequences from the examples. This introduction explains certain concepts and terminology used in the remainder of this document. The examples illustrate the requirements of specific paragraphs of the standard and each example has been designated with the most relevant paragraph number. Some examples further illustrate other paragraphs and appropriate cross-references are indicated at the end of each example. The index provides page numbers for the examples and any indicated cross-references. Each sequence in an example that either must or may be included in a sequence listing has been assigned a sequence identification number (SEQ ID NO) and appears in XML format in the Appendix to this document.

For each example, any explanatory information presented with a sequence is intended to be considered as the entirety of the disclosure concerning that sequence. The given answers take into account only the information explicitly presented in the example.

The guidance provided in this document is directed to the preparation of a sequence listing for provision on the filing date of a patent application. Preparation of a sequence listing for provision subsequent to the filing date of a patent application must take into account whether the information provided could be considered by an IPO to add subject matter to the original disclosure. Therefore, it is possible that the guidance provided in this document may not be applicable to a sequence listing provided subsequent to the filing date of a patent application.

Preparation of a sequence listing

Sequence listing preparation for a patent application requires consideration of the following questions:

- 1. Does ST.26 paragraph 7 require inclusion of a particular disclosed sequence?
- 2. If inclusion of a particular disclosed sequence is not required, is inclusion of that sequence permitted by ST.26?
- 3. If inclusion of a particular disclosed sequence is required or permitted by ST.26, how should that sequence be represented in the sequence listing?

Regarding the first question, ST.26 paragraph 7 (with certain restrictions) requires inclusion of a sequence disclosed in a patent application by enumeration of its residues, where the sequence contains ten or more specifically defined nucleotides or four or more specifically defined amino acids.

Regarding the second question, ST.26 paragraph 8 prohibits inclusion of any sequences having fewer than ten specifically defined nucleotides or four specifically defined amino acids.

A clear understanding of "enumeration of its residues" and "specifically defined" is necessary to answer these two questions.

Regarding the third question, this document provides sequence disclosures which exemplify a variety of scenarios together with a complete discussion of the preferred means of representation of each sequence, or where a sequence contains multiple variations - the "most encompassing sequence", in accordance with this Standard. Since it is impossible to address every possible unusual sequence scenario, this guidance document attempts to set forth the reasoning behind the approach to each example and the manner in which ST.26 provisions are applied, such that the same reasoning can be applied to other sequence scenarios not exemplified.

Enumeration of its residues

ST.26 paragraph 3(c) defines "enumeration of its residues" as disclosure of a sequence in a patent application by listing, in order, each residue of the sequence, wherein (i) the residue is represented by a name, abbreviation, symbol, or structure; or (ii) multiple residues are represented by a shorthand formula. A sequence should be disclosed in a patent application by "enumeration of its residues" using conventional symbols, which are the nucleotide symbols set forth in Section 1, Table 1 of ST.26 Annex 1 (i.e., the lower case symbols or their upper case equivalents 1) and the amino acid symbols set forth in Section 3, Table 3 of ST.26 Annex 1 (i.e., the upper case symbols or their lower case equivalents 1). Hereinafter, these nucleotide and amino acid symbols are referred to as conventional symbols. Representations of nucleotides and amino acids that are other than those set forth in these tables are hereinafter referred to as "nonconventional". Symbols other than those set forth in these tables are "nonconventional".

Where a representation of a residue is disclosed as equivalent to a conventional symbol or abbreviation (e.g., "Z₁" means "A"), or to a specific sequence of conventional symbols (e.g., "Z₁" means "agga"), then the sequence is interpreted as though it were disclosed using the equivalent conventional symbol(s) or abbreviation(s), to determine whether ST.26 paragraph 7 requires inclusion in the sequence listing or whether paragraph 8 prohibits inclusion. Where a nonconventional nucleotide symbol is used as an ambiguity symbol (e.g., X1 = inosine or pseudouridine), but is not equivalent to one of the conventional ambiguity symbols in Section 1, Table 1 (i.e., "m", "r", "w", "s", "y", "k", "v", "h", "d", "b", or "n"), then the residue is interpreted as an "n" residue to determine whether ST.26 Paragraph 7 requires inclusion of the sequence in the sequence listing or whether ST.26 Paragraph 8 prohibits inclusion. Similarly, where a nonconventional amino acid symbol is used as an ambiguity symbol (e.g., "Z₁" means "A", "G", "S" or "T"), but is not equivalent to one of the conventional ambiguity symbols in Section 3, Table 3 (i.e., B, Z, J, or X), then the residue is interpreted as an "X" residue to determine whether ST.26 paragraph 8 prohibits inclusion.

A sequence is sometimes disclosed in a non-preferred manner by "enumeration of its residues" using conventional abbreviations or full names (as opposed to conventional symbols) as set forth in Tables A and B below, conventional symbols or abbreviations used in a nonconventional manner, nonconventional symbols or abbreviations, chemical formulas/structures, or shorthand formulas. Care should be taken to disclose sequences in the preferred manner using conventional symbols; however, where sequences are otherwise disclosed in a non-preferred manner, consultation of the explanation of the sequence in the disclosure it may be necessary to determine the meaning of the nonconventional representation.

Where a conventional symbol or abbreviation is used, the explanation of the sequence in the disclosure must still be consulted to confirm that the symbol is used in a conventional manner.

Otherwise, if the symbol is used in a nonconventional manner, this explanation is necessary to determine whether ST.26 paragraph 7 requires inclusion of the sequence listing or whether paragraph 8 prohibits inclusion.

Where a nonconventional symbol or abbreviation is disclosed as equivalent to a conventional symbol or abbreviation (e.g., "Z," means "A"), or to a specific sequence of conventional symbols (e.g., "Z," means "agga"), then the sequence is interpreted as though it were disclosed using the equivalent conventional symbol(s) or abbreviation(s), to determine whether ST.26 paragraph 7 requires inclusion in the sequence listing or whether paragraph 8 prohibits inclusion. Where a nonconventional nucleotide symbol is used as an ambiguity symbol (e.g., X1 = inosine or pseudouridine), but is not equivalent to one of the conventional ambiguity symbols in Section 1, Table 1 (i.e., "m", "r", "w", "s", "y", "k", "v", "h", "d", "b", or "n"), then the residue is interpreted as an "n" residue to determine whether ST.26 Paragraph 7 requires inclusion of the sequence in the sequence listing or whether ST.26 Paragraph 8 prohibits inclusion. Similarly, where a nonconventional amine acid symbol is used as an ambiguity symbol (e.g., "Z," means "A", "G", "S" or "T"), but is not equivalent to one of the conventional ambiguity symbols in Section 3, Table 3 (i.e., B, Z, J, or X), then the residue is interpreted as an "X" residue to determine whether ST.26 paragraph 7 requires inclusion of the sequence in the sequence listing or whether ST.26 paragraph 7 requires inclusion of the sequence in the sequence listing or whether ST.26 paragraph 7 requires inclusion of the sequence in the sequence listing or whether ST.26 paragraph 8 prohibits inclusion.

Specifically defined

ST.26 paragraph 3(k) defines "specifically defined" as any nucleotide other than those represented by the symbol "n" and any amino acid other than those represented by the symbol "X", listed in Annex I, wherein "n" and "X" are used in a conventional manner as described in Section 1, Table 1 (i.e., "a or c or g or t/u; 'unknow n' or 'other") and Section 3, Table 3 (i.e., "A or R or N or D or C or Q or E or G or H or I or L or K or M or F or P or O or S or U or T or W or Y or V; 'unknow n' or 'other"), respectively. The discussion above concerning conventional symbols or nonconventional symbols or abbreviations

¹ NOTE: While an application disclosure may represent nucleotides or amino acids with either lower case or upper case symbols, for a sequence included in a sequence listing, only lower case letters must be used for representation of a nucleotide sequence (see ST.26 paragraph 13) and only upper case letters must be used for representation of an amino acid sequence (see ST.26 paragraph 26).

and their use in a conventional or nonconventional manner will be taken into account to determine whether a nucleotide or an amino acid is "specifically defined".

Most encompassing sequence

Where a sequence that meets the requirements of paragraph 7 is disclosed by enumeration of its residues only once in an application, but is described differently in multiple embodiments, e.g., one embodiment "X" in one or more locations could be any amino acid, but in further embodiments, "X" could be only a limited number of amino acids, ST.26 requires inclusion in a sequence listing of only the single sequence that has been enumerated by its residues. As per paragraphs 15 and 27, where such a sequence contains multiple "n" or "X" ambiguity symbols, "n" or "X" is construed to represent any nucleotide or amino acid, respectively, in the absence of further annotation. Consequently, the single sequence required to be included is the most encompassing sequence disclosed. The most encompassing sequence is the single sequence having variant residues which that are represented by the most restrictive ambiguity symbols that include the most disclosed embodiments. Likewise, where a sequence is disclosed by enumeration of its residues only once, but the length of the sequence may vary due to copy number variation, the longest embodiment of the sequence is considered the most encompassing sequence. For example, consider a sequence containing a repeated region that can vary from 2 to 5 copies as enumerated. The embodiment with 5 copies of the repeat is the most encompassing sequence and should be included in the sequence listing. However, inclusion of additional specific sequences is strongly encouraged where practical, e.g., which those that represent additional embodiments that are a key part of the invention. Inclusion of the additional sequences allows for a more thorough search and provides public notice of the subject matter for which a patent is sought.

Usage of Ambiguity Symbol

Proper Usage of the Ambiguity Symbol "n" in a Sequence Listing

The symbol "n"

- a. must not be used to represent anything other than a single nucleotide;
- b. will be construed as any one of "a", "c", "g", or "t/u" except where it is used with a further description;
- c. should be used to represent any of the following nucleotides together with a further description:
 - i. modified nucleotide, e.g., natural, synthetic, or non-naturally occurring, that cannot otherwise be represented by any other symbol in Annex I (see Section 1, Table 1):
 - ii. "unknow n" nucleotide, i.e., not determined, not disclosed, or unsure;
 - iii. an abasic site; or
- d. may be used to represent a sequence variant, i.e., alternatives, deletions, insertions, or substitutions, where "n" is the most restrictive ambiguity symbol.

Proper Usage of the Ambiguity Symbol "X" in a Sequence Listing

The symbol "X"

- a. must not be used to represent anything other than a single amino acid;
- b. will be construed as any one of "A", "R", "N", "D", "C", "Q", "E", "G", "H", "I", "L", "K", "M", "F", "P", "O", "S", "U", "T", "W", "Y", or "V", except where it is used with a further description;
- c. should be used to represent any of the following amino acids together with a further description:
 - modified amino acid, e.g., natural, synthetic, or non-naturally occurring, that cannot otherwise be represented by any other symbol in Annex I (see Section 3, Table 3);
 - ii. "unknow n" amino acid, i.e., not determined, not disclosed, or unsure; or
- d. may be used to represent a sequence variant, i.e., alternatives, deletions, insertions, or substitutions, where "X" is the most restrictive ambiguity symbol.

Annotation of Modified Residues

Annetation of Modified Residues

ST.26 This Standard requires that "modified" residues are annotated per paragraph 17 for nucleotides, and per paragraph 30 for amino acids.

The Standard ST.26 paragraph 3(e) defines "modified amino acid" as any amino acid as described in paragraph 3(a) other than L-alanine, L-arginine, L-asparagine, L-aspartic acid, L-cysteine, L-glutamine, L-glutamic acid, L-glycine, L-histidine, L-isoleucine, L-leucine, L-lysine, L-methionine, L-phenylalanine, L-proline, L-pyrrolysine, L-serine, L-serine, L-selenocysteine, L-threonine, L-tryptophan, L-tyrosine, or L-valine (WIPO ST.26, paragraph 3(e)). Similarly, the Standard defines "modified nucleotide" as any nucleotide as described in paragraph 3(g) other than deoxyadenosine 3'-monophosphate, deoxycytidine 3'-monophosphate, deoxythymidine 3'- monophosphate, adenosine 3'-monophosphate, guanosine 3'-monophosphate, cytidine 3'-monophosphate, or uridine 3'- monophosphate (WIPO ST.26, paragraph 3(f)).

Based on the definitions above, modifications to the nucleobases or sugar-phosphatebackbone of a nucleic acid and modifications to the amnio acid R groups or peptide backbone of a peptide result in one or more "modified nucleotides" or "modified amino acids," respectively. Therefore, such nucleotides and amino acids must be annotated. Examples of backbone modifications include nucleotide analogs such as peptide nucleic acids (PNAs) and glycol nucleic acids (GNAs), and D-amino acids.

Note that modification of a terminal amino acid of a peptide or a terminal nucleotide of a nucleic acid does not necessarily result in a "modified amino acid" or "modified nucleotide". One must look at the terminal modification and determine whether the modification changes the chemical structure of residue such that residue falls outside the exceptions set forth within paragraph 3(e) and 3(f). For example, a peptide in which the Cterminal residue is linked to a structure (such as part of a branched sequence – see peptide #2 in example 7(b)-3) via a conventional amide linkage is not considered a "modified residue" and therefore is not required to be annotated. Similarly, a peptide in which the N terminal residue is amide bonded to biotin is not considered a "modified residue" and therefore is not required to be annotated. In both scenarios, the structure of the residue involved in the C-terminal or N-terminal linkage is not changed from the conventional amino acids recited in paragraph 3(e) of the Standard.

In contrast, terminal modifications that change the chemical structure of the residue are considered "modified residues" and must be annotated. For example, the methylation of the C-terminus in Example 3(c)-1 does change the chemical structure of the terminal residue, since the methyl group replaces the hydroxyl normally found at the alpha carboxyl group. Therefore, this methylated lysine must be annotated as a "modified residue".

Note that it will be up to the applicant to evaluate each terminal residue modification within an enumerated sequence and make a determination as to whether or not the structure of the terminal residue is changed. If the modified residue structure is different from the conventional amino acids or nucleotides recited indicated in paragraph 3(e) and 3(f) of the Standard, then the modification must be annotated.

Finally, it is always recommended that applicants include as much information as reasonable in their sequence listings to represent their disclosures as accurately as possible. Therefore, even if a modification isn't required to be annotated, it is in the best interests of the applicant, the patent offices, and the public if it is should preferably be included. H

Note, how ever, that annotation of variants of an enumerated, primary sequence are controlled must comply with the requirements of in-by-ST.26 paragraphs 93-100. Modifications that are disclosed as variants of an enumerated sequence may not be required to be included in the sequence listing. Consult For the definition of annotation of variants, see ST.26 paragraphs 93-95 for annotation of variants.

Representation of Modified Residues

ST.26 indicates that modified nucleotides and amino acids should be represented in the sequence listing as the corresponding unmodified residue w henever possible (see paragraphs 16 and 29). Note that this recommendation is a "should" – a "strongly encouraged approach, but not a requirement" (see paragraph 4(d)). It is up to the discretion of the applicant to decide if a modified residue will be represented by the corresponding unmodified residue or the variables "n" or "X".

As a general rule of thumb—if a residue is modified by the addition of a moiety, such as methylation or acetylation, and the structure of the unmodified residue is generally unchanged, then representation by the unmodified residue is recommended. For example, a methylated adenosine should preferably be represented by "a" in the sequence listing. How ever, when the modified residue is structurally different from any unmodified residue, then an "n" or an "X" is recommended. For example, norleucine is an isomer of leucine, and its side chain is a linear structure of 4 carbons. Leucine also has a 4 carbon side chain, but it is branched at the second carbon. Therefore, norleucine isn't simply the result of a modification added to a leucine, but a completely different (although related) structure. It is therefore recommended that Norleucine be represented by an "X" in a sequence listing.

A nucleotide is "specifically defined" when it is represented by anything other than 'n', and an amino acid is "specifically defined" when it is represented by anything other than 'X' (see ST.26, paragraph 3(k)). Therefore, a 2' O-methyl adenosine

represented by an 'a' in the sequence is specifically defined, whereas norleucine represented by 'X' in the sequence is NOT not specifically defined.

Symbol	<u>Definition</u> Abbreviation
а	<u>adenine</u>
С	<u>cytosine</u>
g	<u>guanine</u>
t	thymine in DNA
	uracilin RNA (t/u)
m	a or c
r	a or g
W	a or t/u
S	c or g
У	c or t/u
k	g or t/u
V	a or c or g; not t/u
h	a or c or t/u; not g
d	a or g or t/u; not c
b	c or g or t/u; not a
n	a or c or g or t/u; "unknow n" or "other"

Table B – Conventional Amino Acid Symbols, Threeletter Codes, Abbreviations and Definitions, and Names

Symbol	3-Letter Abbreviation Code	Amine Acid <mark>Name <mark>Definition</mark></mark>
Α	Ala	Alanine
R	Arg	Arginine
N	Asn	Asparagine
D	Asp	Aspartic Acid (Aspartate)
С	Cys	Cysteine
Q	Gln	Glutamine
Е	Glu	Glutamic Acid (Glutamate)
G	Gly	Glycine
Н	His	Histidine
I	lle	Isoleucine
L	Leu	Leucine
K	Lys	Lysine
М	Met	Methionine
F	Phe	Phenylalanine
Р	Pro	Proline
0	Pyl	Pyrrolysine
S	Ser	Serine
U	Sec	Selenocysteine
Т	Thr	Threonine
W	Trp	Tryptophan
Y	Tyr	Tyrosine
V	Val	Valine
В	Asx	Aspartic Acid or Asparagine
Z	Glx	Glutamine or Glutamic Acid
J	Xle	Leucine or Isoleucine
X	Xaa	A or R or N or D or C or Q or E or G or H or I or L or K or M or F or P or O or S or U or T or W or Y or V, "unknow n" or "other"

EXAMPLE INDEX

	Page
Paragraph 3(a) - Definition of "amino acid"	
Example 3(a)-1: D-amino acids	<u>18</u>
Cross-referenced examples	
Example 29-1: Most restrictive ambiguity symbol for an "other" amino acid	<u>56</u>
Example 29-2: Use of the corresponding unmodified amino acid.	<u>57</u>
Example 30-1: Feature key "CARBOHYD"	<u>58</u>
Paragraph 3(c) – Definition of "enumeration of its residues"	
Example 3(c)-1: Enumeration of amino acids by chemical structure	<u>19</u>
Example 3(c)-2: Shorthand formula for an amino acid sequence	<u>20</u>
Cross-referenced examples	
Example 27-1: Shorthand formula for an amino acid sequence	<u>51</u>
Example 27-3: Shorthand formula - four or more specifically defined amino acids	<u>53</u>
Paragraph 3(f) - Definition of "modified nucleotide"	
Cross-referenced examples	
Example 3(g)-4: Nucleic Acid Analogues	<u>24</u>
Paragraph 3(g) - Definition of "nucleotide"	
Example 3(g)-1: Nucleotide sequence interrupted by a C3 spacer	<u>21</u>
Example 3(g)-2: Nucleotide sequence with residue alternatives, including a C3 spacer	<u>22</u>
Example 3(g)-3: Abasic site	<u>23</u>
Example 3(g)-4: Nucleic Acid Analogues	<u>24</u>
Cross-referenced examples	
Example 11(b)-1: Double-stranded nucleotide sequence – different lengths	<u>47</u>
Example 14-1: The symbol "t" represents uracil in RNA	<u>49</u>
Paragraph 3(k) – Definition of "specifically defined"	
Example 3(k)-1: Nucleotide ambiguity symbols	<u>25</u>
Example 3(k)-2: Ambiguity symbol "n" used in both a conventional and nonconventional manner	<u>26</u>
Example 3(k)-3: Ambiguity symbol "n" used in a nonconventional manner	<u>27</u>
Example 3(k)-4: Ambiguity symbols other than "n" are "specifically defined"	<u>28</u>
Example 3(k)-5: Ambiguity abbreviation "Xaa" used in a nonconventional manner	<u>29</u>
Paragraph 7 – Sequences for which inclusion in a sequence listing is required	
Cross-referenced examples	
Example 28-1: Encoding nucleotide sequence and encoded amino acid sequence	<u>54</u>
Example 55-1: Combined DNA/RNA Molecule	<u>64</u>
Example 80-2: Feature location extends havond the disclosed sequence	66

Example 92-1: Amino acid sequence encoded by a coding sequence with introns	<u>68</u>
Paragraph 7(a) - Nucle otide sequences required in a sequence listing	
Example 7(a)-1: Branched nucleotide sequence	<u>30</u>
Example 7(a)-2: Linear nucleotide sequence having a secondary structure	<u>32</u>
Example 7(a)-3: Nucleotide ambiguity symbols used in a nonconventional manner	<u>33</u>
Example 7(a)-4: Nucleotide ambiguity symbols used in a nonconventional manner	<u>34</u>
Example 7(a)-5: Nonconventional nucleotide symbols	<u>35</u>
Example 7(a)-6: Nonconventional nucleotide symbols	<u>36</u>
Cross-referenced examples	
Example 3(g)-1: Nucleotide sequence interrupted by a C3 spacer	<u>21</u>
Example 3(g)-2: Nucleotide sequence with residue alternatives, including a C3 spacer	<u>22</u>
Example 3(g)-3: Abasic site	<u>23</u>
Example 3(g)-4: Nucleic Acid Analogues	<u>24</u>
Example 3(k)-1: Nucleotide ambiguity symbols	<u>25</u>
Example 3(k)-2: Ambiguity symbol "n" used in both a conventional and nonconventional manner	<u>26</u>
Example 3(k)-3: Ambiguity symbol "n" used in a nonconventional manner	<u>27</u>
Example 3(k)-4: Ambiguity symbols other than "n" are "specifically defined"	<u>28</u>
Example 11(a)-1: Double-stranded nucleotide sequence – same lengths	<u>46</u>
Example 11(b)-1: Double-stranded nucleotide sequence – different lengths	<u>47</u>
Example 11(b)-2: Double-stranded nucleotide sequence – no base-pairing segment	<u>48</u>
Example 14-1: The symbol "t" represents uracil in RNA	<u>49</u>
Example 89-1: Encoding nucleotide sequence and encoded amino acid sequence	<u>65</u>
Example 93-1: Representation of enumerated variants	<u>70</u>
Example 95(b)-1: Representation of individual variant sequences with multiple interdependent variations	<u>75</u>
Paragraph 7(b) - Amino acid sequences required in a sequence listing	
Example 7(b)-1: Four or more specifically defined amino acids	<u>37</u>
Example 7(b)-2: Branched amino acid sequence	<u>38</u>
Example 7(b)-3: Branched amino acid sequence	<u>41</u>
Example 7(b)-4: Cyclic peptide containing a branched amino acid sequence	42
Example 7(b)-5: Cyclic peptide containing a branched amino acid sequence	<u>45</u>
Cross-referenced examples	
Example 3(a)-1: D-amino acids	<u>18</u>
Example 3(c)-1: Enumeration of amino acids by chemical structure	<u>19</u>
Example 3(c)-2: Shorthand formula for an amino acid sequence	<u>20</u>
Example 3(k)-5: Ambiguity abbreviation "Xaa" used in a nonconventional manner	29

Example 27-1: Shorthand formula for a nucleotide sequence	<u>51</u>
Example 27-3: Shorthand formula - four or more specifically defined amino acids	<u>53</u>
Example 29-1: Most restrictive ambiguity symbol for an "other" amino acid	<u>56</u>
Example 29-2: Use of the corresponding unmodified amino acid	<u>57</u>
Example 30-1: Feature key "CARBODHYD"	<u>58</u>
Example 36-1: Sequence with a region of a known number of "X" residues represented as a single sequence	<u>59</u>
Example 37-1: Sequence with regions of an unknown number of "X" residues must not be represented as a single sequence	
Example 37-2: Sequence with regions of an unknown number of "X" residues must not be repressible as a single sequence	
Example 89-1: Encoding nucleotide sequence and encoded amino acid sequence	<u>65</u>
Example 93-2: Representation of enumerated variants	<u>71</u>
Example 93-3: Representation of a consensus sequence	<u>72</u>
Example 94-1: Representation of single sequence with enumerated alternative amino acids	<u>73</u>
Example 95(a)-1: Representation of a variant sequence by annotation of the primary sequence	<u>74</u>
Paragraph 8 – Threshold for inclusion of sequences	
Cross-referenced examples	
Example 3(k)-1: Nucleotide ambiguity symbols	<u>25</u>
Example 3(k)-2: Ambiguity symbol "n" used in both a conventional and nonconventional manne	r <u>26</u>
Example 7(a)-1: Branched nucleotide sequence	<u>30</u>
Example 7(a)-6: Nonconventional nucleotide symbols	<u>36</u>
Example 7(b)-1: Four or more specifically defined amino acids	<u>37</u>
Example 7(b)-2: Branched amino acid sequence	<u>38</u>
Example 7(b)-4: Cyclic peptide containing a branched amino acid sequence	<u>42</u>
Example 14-1: The symbol "t" represents uracil in RNA	<u>49</u>
Example 37-1: Sequence w ith regions of an unknown number of "X" residues must not be repressible as a single sequence	
Example 37-2: Sequence with regions of an unknown number of "X" residues must not be represented as a single sequence	esented <u>63</u>
Example 94-1: Representation of single sequence with enumerated alternative amino acids	<u>73</u>
Paragraph 11 – Representation of a nucleotide sequence	
Cross-referenced examples	
Example 3(g)-4: Nucleic Acid Analogues	<u>24</u>
Example 7(a)-1: Branched nucleotide sequence	<u>30</u>
Paragraph 11(a) - Double-stranded nucleotide sequence - fully complementary	
Example 11(a)-1: Double-stranded nucleotide sequence - same lengths	<u>46</u>
Paragraph 11(b) – Double-stranded nucleotide sequence – not fully complementary	

Example 11(b)	-1: Double-stranded nucle otide sequence - different lengths	<u>47</u>
Example 11(b)	-2: Double-stranded nucle otide se que nce - no base-pairing se gment	<u>48</u>
Paragraph 13	- Representation of nucleotides	
<u>(</u>	Cross-referenced examples	
E	Example 3(k)-2: Ambiguity symbol "n" used in both a conventional and nonconventional manner	<u>26</u>
E	Example 7(a)-1: Branched nucleotide sequence	<u>30</u>
E	Example 14-1: The symbol "t" represents uracil in RNA	<u>49</u>
E	Example 93-1: Representation of enumerated variants	<u>70</u>
Paragraph 14	– Symbol "t" construed as uracil in RNA	
Example 14-1:	The symbol "t" represents uracil in RNA	<u>49</u>
<u> </u>	Cross-referenced examples	
E	Example 55-1: Combined DNA/RNA Molecule	<u>64</u>
Paragraph 15	-The most restrictive nucleotide am biguity symbol should be used	
<u>(</u>	Cross-referenced examples	
E	Example 3(g)-1: Nucleotide sequence interrupted by a C3 spacer	<u>21</u>
E	Example 3(g)-2: Nucleotide sequence with residue alternatives, including a C3 spacer	<u>22</u>
E	Example 3(k)-4: Ambiguity symbols other than "n" are "specifically defined"	<u>28</u>
E	Example 95(b)-1: Representation of individual variant sequences with multiple interdependent variations	<u>75</u>
Paragraph 16	Representation of a modified nucleotide	
<u>.</u>	Cross-referenced examples	
E	Example 3(g)-1: Nucleotide sequence interrupted by a C3 spacer	<u>21</u>
E	Example 3(g)-4: Nucleic Acid Analogues	<u>24</u>
Paragraph 17	- Annotation of a modified nucleotide	
<u>9</u>	Cross-referenced examples	
E	Example 3(g)-1: Nucleotide sequence interrupted by a C3 spacer	<u>21</u>
E	Example 3(g)-3: Abasic site	<u>23</u>
E	Example 7(a)-1: Branched nucleotide sequence	<u>30</u>
E	Example 7(a)-2: Linear nucleotide sequence having a secondary structure	. <u>32</u>
E	Example 7(a)-6: Nonconventional nucleotide symbols	<u>36</u>
Paragraph 18	- Annotation of regions of consecutive modified nucleotides	
<u> </u>	Cross-referenced examples	
E	Example 3(g)-4: Nucleic Acid Analogues	<u>24</u>
E	Example 11(b)-1: Double-stranded nucleotide sequence – different lengths	<u>47</u>
Paragraph 19	– Annotation of uracil in DNA or thymine in RNA	
9	<u>Cross-referenced examples</u>	
E	Example 14-1: The symbol "t" represents uracil in RNA	<u>49</u>

Paragraph 25 - Amino acid sequence residue position number 1

Cross-referenced examples	
Example 3(a)-1: D-amino acids	<u>18</u>
Example 7(b)-4: Cyclic peptide containing a branched amino acid sequence	<u>42</u>
Example 7(b)-5: Cyclic peptide containing a branched amino acid sequence	<u>45</u>
Example 29-1: Most restrictive ambiguity symbol for an "other" amino acid	<u>56</u>
Paragraph 26 – Representation of amino acids	
Cross-referenced examples	
Example 7(b)-2: Branched amino acid sequence	<u>38</u>
Example 7(b)-4: Cyclic peptide containing a branched amino acid sequence	<u>42</u>
Example 7(b)-5: Cyclic peptide containing a branched amino acid sequence	<u>45</u>
Example 36-1: Sequence with a region of a known number of "X" residues represented as a single sequence	<u>59</u>
Example 89-1: Encoding nucleotide sequence and encoded amino acid sequence	<u>65</u>
Example 92-1: Amino acid sequence encoded by a coding sequence with introns	<u>68</u>
Example 93-2: Representation of enumerated variants	<u>71</u>
Example 93-3: Representation of a consensus sequence	<u>72</u>
Paragraph 27 – The most restrictive amino acid am biguity symbol should be used	
Example 27-1: Shorthand formula for an amino acid sequence	<u>51</u>
Example 27-2: Shorthand formula - less than four specifically defined amino acids	<u>52</u>
Example 27-3: Shorthand formula - four or more specifically defined amino acids	<u>53</u>

	Cross-referenced examples	
	Example 3(c)-2: Shorthand formula for an amino acid sequence	<u>20</u>
	Example 7(b)-1: Four or more specifically defined amino acids	<u>37</u>
	Example 29-1: Most restrictive ambiguity symbol for an "other" amino acid	<u>56</u>
	Example 36-1: Sequence with a region of a known number of "X" residues represented as a single sequence	<u>59</u>
	Example 36-2: Sequence with multiple regions of a known number or range of "X" residues represented as a single sequence	<u>60</u>
	Example 36-3: Sequence with multiple regions of a known number or range of "X" residues represented as a single sequence	<u>61</u>
	Example 37-2: Sequence with regions of an unknown number of "X" residues must not be represent single sequence	
	Example 93-3: Representation of a consensus sequence	<u>72</u>
	Example 94-1: Representation of single sequence with enumerated alternative amino acids	<u>73</u>
	Example 95(a)-1: Representation of a variant sequence by annotation of the primary sequence	<u>74</u>
<u>Paragraph</u>	28 – Amino acid sequences separated by internal terminator symbols	
Example 28	8-1: Encoding nucleotide sequence and encoded amino acid sequence	<u>54</u>
	Cross-referenced examples	
	Example 89-1: Encoding nucleotide sequence and encoded amino acid sequence	<u>65</u>
	Example 92-1: Amino acid sequence encoded by a coding sequence with introns	<u>68</u>
	29 - Representation of an "other" amino acid	
Example 29	9-1: Most restrictive ambiguity symbol for an "other" amino acid	<u>56</u>
Example 2	9-2: Use of the corresponding unmodified am ino acid	<u>57</u>
	Cross-referenced examples	
	Example 3(a)-1: D-amino acids	<u>18</u>
	Example 7(b)-2: Branched amino acid sequence	<u>38</u>
	Example 7(b)-3: Branched amino acid sequence	<u>41</u>
	Example 7(b)-4: Cyclic peptide containing a branched amino acid sequence	<u>42</u>
	Example 30-1: Feature key "CARBODHYD"	<u>58</u>
<u>Paragraph</u>	30 – Annotation of a modified amino acid	
Example 30	0-1: Feature key "CARBODHYD"	<u>58</u>
	Cross-referenced examples	
	Example 3(a)-1: D-amino acids	<u>18</u>
	Example 3(c)-1: Enumeration of amino acids by chemical structure	<u>19</u>
	Example 7(b)-2: Branched amino acid sequence	<u>38</u>
	Example 7(b)-3: Branched amino acid sequence	<u>41</u>
	Example 7(b)-4: Cyclic peptide containing a branched amino acid sequence	<u>42</u>
	Example 7(b)-5: Cyclic peptide containing a branched amino acid sequence	45

Example 29-1: Most restrictive ambiguity symbol for an "other" amino acid
Example 29-2: Use of the corresponding unmodified amino acid
Paragraph 31 – Representation of a D-amino acid
Cross-referenced examples
Example 3(a)-1: D-amino acids <u>18</u>
Example 3(c)-1: Enumeration of amino acids by chemical structure
Example 7(b)-2: Branched amino acid sequence38
Example 7(b)-3: Branched amino acid sequence
Example 7(b)-4: Cyclic peptide containing a branched amino acid sequence
Example 7(b)-5: Cyclic peptide containing a branched amino acid sequence45
Paragraph 32 – Annotation of an "unknown" amino acid
Cross-referenced examples
Example 3(c)-1: Enumeration of amino acids by chemical structure
Paragraph 34 – Annotation of a contiguous region of "X" residues
Cross-referenced examples
Example 29-1: Most restrictive ambiguity symbol for an "other" amino acid
Paragraph 36 – Sequences containing regions of an exact number of contiguous "n" or "X" residues
Example 36-1: Sequence with a region of a known number of "X" residues represented as a single sequence 59
Example 36-2: Sequence with multiple regions of a known number or range of "X" residues represented as a single sequence
Example 36-3: Sequence with multiple regions of a known number or range of "X" residues
represented as a single sequence
Paragraph 37 – Sequences containing regions of an unknown number of contiguous "n" or "X" residues
Example 37-1: Sequence with regions of an unknown number of "X" residues must not be represented as a single sequence
Example 37-2: Sequence with regions of an unknown number of "X" residues must not be represented as a single sequence
Paragraph 41 – Reserved characters
Cross-referenced examples
Example 89-2: Feature location extends beyond the disclosed sequence

Paragraph 54 – The element INSDSeq_moltype	
Cross-referenced examples	
Example 14-1: The symbol "t" represents uracil in RNA	<u>49</u>
Paragraph 55 – A nucleotide sequence that contains both DNA and RNA segments	
Example 55-1: Combined DNA/RNA Molecule	<u>64</u>
Paragraph 56 – Example illustrating a nucleotide sequence that contains both DNA and RNA segments	
Cross-referenced examples	
Example 55-1: Combined DNA/RNA Molecule	<u>64</u>
Paragraph 57 - The element INSDSeq sequence	
Cross-referenced examples	
Example 28-1: Encoding nucleotide sequence and encoded amino acid sequence	<u>54</u>
Example 92-1: Amino acid sequence encoded by a coding sequence with introns	<u>68</u>
Paragraph 65 – Location descriptor	
Cross-referenced examples	
Example 3(g)-4: Nucleic Acid Analogues	<u>24</u>
Example 89-2: Feature location extends beyond the disclosed sequence	<u>66</u>
Paragraph 66 – Location descriptor syntax	
Cross-referenced examples	
Example 3(g)-4: Nucleic Acid Analogues	<u>24</u>
Example 7(b)-4: Cyclic peptide containing a branched amino acid sequence	<u>42</u>
Example 29-1: Most restrictive ambiguity symbol for an "other" amino acid	<u>56</u>
Example 30-1: Feature key "CARBODHYD"	<u>58</u>
Example 89-2: Feature location extends beyond the disclosed sequence	<u>66</u>
Paragraph 67 – Location operator	
Cross-referenced examples	
Example 92-1: Amino acid sequence encoded by a coding sequence with introns	<u>68</u>
Paragraph 70 – Feature locations	
Cross-referenced examples	
Example 7(b)-4: Cyclic peptide containing a branched amino acid sequence	<u>42</u>
Example 29-1: Most restrictive ambiguity symbol for an "other" amino acid	<u>56</u>
Example 30-1: Feature key "CARBODHYD"	<u>58</u>
Example 89-2: Feature location extends beyond the disclosed sequence	<u>66</u>
Paragraph 71 – Representation of the characters "<" and ">" in a location descriptor	
Cross-referenced examples	
Example 29-1: Most restrictive ambiguity symbol for an "other" amino acid	<u>56</u>
Example 89-2: Feature location extends beyond the disclosed sequence	<u>66</u>
Paragraph 83 – Example illustrating a nucleotide sequence that is not naturally occurring	

Cross-referenced examples
Example 55-1: Combined DNA/RNA Molecule
Paragraph 89 – "CDS" Feature key
Example 89-1: Encoding nucleotide sequence and encoded amino acid sequence
Example 89-2: Feature location extends beyond the disclosed sequence
Cross-referenced examples
Example 92-1: Amino acid sequence encoded by a coding sequence with introns
Paragraph 90 – The qualifiers "transl table" and "translation"
Cross-referenced examples
Example 28-1: Encoding nucleotide sequence and encoded amino acid sequence
Example 89-1: Encoding nucleotide sequence and encoded amino acid sequence
Example 92-1: Amino acid sequence encoded by a coding sequence with introns
Paragraph 92 – Amino acid sequence encoded by a coding sequence
Example 92-1: Amino acid sequence encoded by a coding sequence with introns68
Example 32-1. Animo dold sequence encoded by a coding sequence with the oris
Cross-referenced examples
Cross-referenced examples
<u>Cross-referenced examples</u> Example 28-1: Encoding nucleotide sequence and encoded amino acid sequence
Cross-referenced examples Example 28-1: Encoding nucleotide sequence and encoded amino acid sequence
Cross-referenced examples Example 28-1: Encoding nucleotide sequence and encoded amino acid sequence 54 Example 89-1: Encoding nucleotide sequence and encoded amino acid sequence 65 Example 89-2: Feature location extends beyond the disclosed sequence 66
Cross-referenced examples Example 28-1: Encoding nucleotide sequence and encoded amino acid sequence 54 Example 89-1: Encoding nucleotide sequence and encoded amino acid sequence 65 Example 89-2: Feature location extends beyond the disclosed sequence 66 Paragraph 93 – Primary sequence and a variant, each enumerated by its residue
Cross-referenced examples Example 28-1: Encoding nucleotide sequence and encoded amino acid sequence 54 Example 89-1: Encoding nucleotide sequence and encoded amino acid sequence 65 Example 89-2: Feature location extends beyond the disclosed sequence 66 Paragraph 93 – Primary sequence and a variant, each enumerated by its residue Example 93-1: Representation of enumerated variants 70
Cross-referenced examples Example 28-1: Encoding nucleotide sequence and encoded amino acid sequence 54 Example 89-1: Encoding nucleotide sequence and encoded amino acid sequence 65 Example 89-2: Feature location extends beyond the disclosed sequence 66 Paragraph 93 – Primary sequence and a variant, each enumerated by its residue Example 93-1: Representation of enumerated variants 70 Example 93-2: Representation of enumerated variants 71
Cross-referenced examplesExample 28-1: Encoding nucleotide sequence and encoded amino acid sequence54Example 89-1: Encoding nucleotide sequence and encoded amino acid sequence65Example 89-2: Feature location extends beyond the disclosed sequence66Paragraph 93 – Primary sequence and a variant, each enumerated by its residueExample 93-1: Representation of enumerated variants70Example 93-2: Representation of enumerated variants71Example 93-3: Representation of a consensus sequence72
Cross-referenced examplesExample 28-1: Encoding nucleotide sequence and encoded amino acid sequence54Example 89-1: Encoding nucleotide sequence and encoded amino acid sequence65Example 89-2: Feature location extends beyond the disclosed sequence66Paragraph 93 – Primary sequence and a variant, each enumerated by its residueExample 93-1: Representation of enumerated variants70Example 93-2: Representation of enumerated variants71Example 93-3: Representation of a consensus sequence72Paragraph 94 – Variant sequence disclosed as a single sequence with enumerated alternative residues
Cross-referenced examples Example 28-1: Encoding nucleotide sequence and encoded amino acid sequence

Example 95(b)-1: Representation of individual variant sequences with multiple interdependent variations	<u>75</u>
Paragraph 96 – Feature keys and qualifiers for a variant sequence	
Cross-referenced examples	
Example 29-1: Most restrictive ambiguity symbol for an "other" amino acid	<u>56</u>
Paragraph 97 – Annotation of a variant sequence	
Cross-referenced examples	
Example 29-1: Most restrictive ambiguity symbol for an "other" amino acid	<u>56</u>
Example 93-3: Representation of a consensus sequence	<u>72</u>
Example 94-1: Representation of single sequence with enumerated alternative amino acids	73

EXAMPLES

Paragraph 3(a) Definition of "amino acid"

Example 3(a)-1: D-amino acids

A patent application describes the following sequence:

Cyclo (D-Ala-D-Glu-Lys-Nle-Gly-D-Met-D-Nle)

Question 1: Does ST.26 require inclusion of the sequence(s)?

YES

Paragraph 3(a) of the Standard defines "amino acid" as including "D-amino acids" and amino acids containing modified or synthetic side chains. Based on this definition, the enumerated peptide contains five amino acids that are specifically defined (D-Ala, D-Glu, Lys, Gly, and D-Met). Therefore, the sequence must be included in a sequence listing as required by ST.26 paragraph 7(b).

Question 3: How should the sequence(s) be represented in the sequence listing?

Paragraph 29 requires that D-amino acids should be represented in the sequence as the corresponding unmodified L-amino acid. Further, any modified amino acid that cannot be represented by any other symbol in Annex I, Section 3, Table 3, must be represented by the symbol "X".

In this example, the sequence contains three D-amino acids that can be represented by an unmodified L-amino acid in Annex I, Section 3, Table 3, one L-amino acid (Nle), and one D-amino acid (D-Nle) that must be represented by the symbol "X".

Paragraph 25 indicates that when amino acid sequences are circular in configuration and the ring consists solely of amino acid residues linked by peptide bonds, applicant must choose the amino acid in residue position number 1. Accordingly, the sequence may be represented as:

AEKXGMX (SEQ ID NO: 1)

or otherw ise, with any other amino acid in the sequence in residue position number 1. A feature key "SITE" and a qualifier "NOTE note" must be provided for each D-amino acid with the complete, unabbreviated name of the D-amino acid as the qualifier value, e.g., D-alanine and D-norleucine. Further, a feature key "SITE" and a qualifier "note NOTE" must be provided with the abbreviation for L-norleucine as the qualifier value, i.e. "NIe", as set forth in Annex I, Section 4, Table 4. Finally, a feature key "REGION" and a qualifier "note NOTE" should be provided to indicate that the peptide is circular.

Relevant ST.26 paragraphs: 3(a), 7(b), 25, 26, 29, 30, and 31

Paragraph 3(c) – Definition of "enumeration of its residues"

Example 3(c)-1: Enumeration of amino acids by chemical structure

Question 1: Does ST.26 require inclusion of the sequence(s)?

YES

The enumerated peptide, illustrated as a structure, contains at least four specifically defined amino acids. Therefore, the sequence must be included in a sequence listing.

Question 3: How should the sequence(s) be represented in the sequence listing?

The sequence may be represented as:

VAFXGK (SEQ ID NO: 2)

w herein "X" represents an "other" modified amino acid:

key "SITE" together w ith the qualifier "note NOTE". The qualifier "note NOTE" provides the complete, unabbreviated name of the modified tryptophan in position 4 of the enumerated peptide, e.g., "6-amino-7-(1H-indol-3-yl)-5-oxoheptanoic acid". The methylation of the C terminus changes the chemical structure of the terminal lysine since the -OH on the terminal end is replaced by -CH3. Due to this structural change, the lysine w ithin the sequence is considered a "modified amnio acid." Accordingly, a feature key "SITE" and qualifier "note" are required to indicate the methylation of the C-terminus. Valine, how ever, is not considered a "modified amino acid" since the addition of the acetyl group to the valine involves a conventional peptide linkage. The acylation does not alter the structure of the valine. Accordingly, an additional feature key "SITE" and qualifier "note" should be included to indicate the acetylation of the N terminus. Further, additional feature keys "SITE" and qualifier "NOTE" are required to indicate the acetylation of the N terminus and the mothylation of the C terminus.

Alternatively, the sequence may be represented as:

VAFW (SEQ ID NO: 3)

A feature key "SITE" and qualifier "note NOTE" are required to indicate modification of tryptophan in position 4 of the enumerated peptide with the value: "C-terminus linked via a glutaraldehyde bridge to dipeptide GK". Further, an additional feature key "SITE" at location 1 and qualifier "note NOTE" is required should be included to indicate the acetylation of the N-terminus.

Relevant ST.26 paragraph(s): 3(c), 7(b), 29, 30, and 31

Example 3(c)-2: Shorthand formula for an amino acid sequence

 $(G_4z)_n$

Where G = Glycine, z = any amino acid and variable n can be any whole integer.

Question 1: Does ST.26 require inclusion of the sequence(s)?

YES

The disclosure indicates that "n" can be "any w hole integer"; therefore, the most encompassing embodiment of "n" is indeterminate. Since "n" is indeterminate, the peptide of the formula cannot be expanded to a definite length, and therefore, the unexpanded formula must be considered.

The enumerated peptide in the unexpanded formula ("n" = 1) provides four specifically defined amino acids, each of w hich is Gly, and the symbol "z". Conventionally "Z" is the symbol for "glutamine or glutamic acid"; how ever, the example defines "z" as "any amino acid". Under ST.26, an amino acid that is not specifically defined is represented by "X". Based on this analysis, the enumerated peptide, i.e. GGGGX, contains four glycine residues that are enumerated and specifically defined. Thus, ST.26 paragraph 7(b) requires inclusion of the sequence in a sequence listing.

Question 3: How should the sequence(s) be represented in the sequence listing?

The sequence uses a nonconventional symbol "z", the definition of which must be determined from the disclosure (see Introduction to this document). Since "z" is defined as any amino acid, the conventional symbol used to represent this amino acid is "X." Therefore, the sequence must be represented as a single sequence:

GGGGX (SEQ ID NO: 4)

proferably which and should be annotated with the feature key REGION, feature location ">5" (corresponds to >5), with a note NOTE qualifier with the value "The entire sequence of amino acids 1-5 can be repeated one or more times."

According to paragraph 27, "X" will be construed as any one of "A", "R", "N", "D", "C", "Q", "E", "G", "H", "I", "L", "K", "M", "F", "P", "O", "S", "U", "T", "W", "Y", or "V", except where it is used with a further description in the feature table. Since in this example "X" represents "any amino acid", it must be annotated with the feature key VARIANT and a note qualifier with the value, "X can be any amino acid". Therefore, if "X" is intended to represent "any amino acid", then it should must be annotated with the feature key VARIANT and a NOTE qualifier with the value, "X can be any amino acid".

Where practicable, each "X" should be annotated individually. How ever, a region of contiguous "X" residues, or a multitude of "X" residues dispersed throughout the sequence, may be jointly described with the feature key VARIANT using the syntax "x..y" as the location descriptor, where x and y are the positions of the first and last "X" residues, and a note NOTE qualifier with the value, "X can be any amino acid".

CAUTION: The preferred representation of the sequence indicated above is directed to the provision of a sequence listing on the filing date of a patent application. The same representation may not be applicable to a sequence listing provided subsequent to the filing date of a patent application, since consideration must be given to w hether the information provided could be considered by an IPO to add subject matter to the original disclosure.

Relevant ST.26 paragraph(s): 3(c), 7(b) and 27.

Paragraph 3(g) Definition of "nucleotide"

Example 3(g)-1: Nucleotide sequence interrupted by a C3 spacer

A patent application describes the following sequence:

atgcatgcatgcncggcatgcatgc

where n = a C3 spacer with the following structure:

Question 1: Does ST.26 require inclusion of the sequence(s)?

YFS

The enumerated sequence contains two segments of specifically defined nucleotides separated by a C3 spacer.

The C3 spacer is not a nucleotide according to paragraph 3(g); the conventional symbol "n" is being used in a nonconventional manner (see Introduction to this document). Consequently, each segment is a separate nucleotide sequence. Since each segment contains more than 10 specifically defined nucleotides, both must be included in a sequence listing.

Question 3: How should the sequence(s) be represented in the sequence listing?

Each segment must be included in a sequence listing as a separate sequence, each with their own sequence identification number:

atgcatgcatgc (SEQ ID NO: 5)

cggcatgcatgc (SEQ ID NO: 6)

The cytosine in each segment that is attached to the C3 spacer should be further described in a feature table using the feature key "misc_feature" and the qualifier "note". The "note" qualifier value, w hich is "free text", should indicate the presence of the spacer, w hich is joined to another nucleic acid and identify the spacer by either its complete unabbreviated chemical name, or by its common name, e.g., C3 spacer.

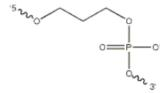
Relevant ST.26 paragraphs: 3(g), 7(a), and 15

Example 3(g)-2: Nucleotide sequence with residue alternatives, including a C3 spacer

A patent application describes the following sequence:

atgcatgcatgcncggcatgcatgc

where n = c, a, g, or a C3 spacer with the following structure:



Question 1: Does ST.26 require inclusion of the sequence(s)?

YES

There are 24 specifically defined residues in the enumerated sequence interrupted by the variable "n." The explanation of the sequence in the disclosure must be consulted to determine if the "n" is used in a conventional or nonconventional manner (see Introduction to this document).

The disclosure indicates that n = c, a, g, or a C3 spacer. The "n" is a conventional symbol used in a nonconventional manner, since it is described as including a C3 spacer, which does not meet the definition of a nucleotide. The symbol "n" is also described as including "c", "a", or "g"; therefore, ST.26 requires inclusion of the 25 nucleotide sequence in a sequence listing. Since two segments separated by the C3 spacer are distinct sequences from the 25 nucleotide sequence, the two 12 nucleotide sequences may also be included.

Question 3: How should the sequence(s) be represented in the sequence listing?

The example indicates that "n = c, a, g, or a C3 spacer". As discussed above, a C3 spacer is not a nucleotide. According to paragraph 15, the symbol "n" must not be used to represent anything other than a nucleotide; therefore, the symbol "n" cannot represent a C3 spacer in a sequence listing.

Paragraph 15 also states that where an ambiguity symbol is appropriate, the most restrictive symbol should be used. The symbol "v" represents "a or c or g" according to Annex I, Section 1, Table 1, which is more restrictive than "n".

Where variable "n" in the example is c, a, or q, the single sequence enumerated by its residues that includes the most disclosed embodiments, and is therefore, the most encompassing sequence (see Introduction to this document) that must be included in a sequence listing is:

atgcatgcatgcvcggcatgcatgc (SEQ ID NO: 7)

Inclusion of any additional sequences essential to the disclosure or claims of the invention is strongly encouraged, as discussed in the introduction to this document.

Where variable "n" in the example is a C3 spacer, the sequence can be considered two separate segments of specifically defined nucleotides on either side of the variable "n", i.e. atgcatgcatgc (SEQ ID NO: 8); and cggcatgcatgc (SEQ ID NO: 9). If essential to the disclosure or claims, these two sequences should also be included in the sequence listing, each with their own sequence identification number.

The cytosine in each segment that is attached to the C3 spacer should be further described in a feature table using the feature key "misc_feature" and the qualifier "note". The "note" qualifier value, w hich is "free text", should indicate the presence of the spacer, w hich is joined to another nucleic acid and identify the spacer by either its complete unabbreviated chemical name, or by its common name, e.g., C3 spacer.

CAUTION: The preferred representation of the sequence indicated above is directed to the provision of a sequence listing on the filing date of a patent application. The same representation may not be applicable to a sequence listing provided subsequent to the filing date of a patent application, since consideration must be given to w hether the information provided could be considered by an IPO to add subject matter to the original disclosure.

Relevant ST.26 paragraphs: 3(g), 7(a), and 15

Example 3(g)-3: Abasic site

A patent application describes the following sequence:

gagcattgac-AP-taaggct

Wherein AP is an abasic site

Question 1: Does ST.26 require inclusion of the sequence(s)?

YES

The specifically defined residues of the enumerated sequence are interrupted by an abasic site. The 5' side of the abasic site contains 10 nucleotides and the 3' side of the abasic site contains 7 nucleotides. Paragraph 3(g)(ii)(2) defines an abasic site as a "nucleotide" when it is part of a nucleotide sequence. Consequently, the abasic site in this example is considered a "nucleotide" for the purposes of determining if and how the sequence is required to be included in a sequence listing. Accordingly, the residues on each side of the abasic site are part of a single enumerated sequence containing 18 nucleotides total, 17 of which are specifically defined. Therefore, the sequence must be included as a single sequence in a sequence listing as required by ST.26 paragraph 7(a).

Question 3: How should the sequence(s) be represented in the sequence listing?

The sequence must be included in a sequence listing as:

gagcattgacntaaggct (SEQ ID NO: 10)

The abasic site must be represented by an "n" and must be further described in a feature table. The preferred means of annotation is the feature key "modified_base" and the mandatory qualifier "mod_base" with the value "OTHER". A "note" qualifier must be included that describes the modified base as an abasic site.

Relevant ST.26 paragraphs: 3(g), 7(a), and 17

Example 3(g)-4: Nucleic Acid Analogues

A patent application discloses the following glycol nucleic acid (GNA) sequence:

PO₄-tagttcattgactaaggctccccattgact-OH

Wherein the left end of the sequence mimics the 5' end of a DNA sequence.

Question 1: Does ST.26 require inclusion of the sequence(s)?

YES – The individual residues that comprise a GNA sequence are considered nucleotides according to ST.26 paragraph 3(g)(i)(2). Accordingly, the sequence has more than ten enumerated and "specifically defined" nucleotides and is required to be included in a sequence listing.

Question 3: How should the sequence(s) be represented in the sequence listing?

GNA sequences do not have a 5'-end and a 3'-end, but rather, a 3'-end and a 2'-end. The 3'-end, w hich is routinely depicted as having a terminal phosphate group, corresponds to the 5'-end of DNA or RNA. (Note that other nucleic acid analogues may correspond differently to the 5'-end and 3'-end of DNA and RNA.) According to paragraph 11, it must be included in a sequence listing "in the direction from left to right that mimics the 5'-end to 3'-end direction." Therefore, it must be included in a sequence listing as:

tagttcattgactaaggctccccattgact (SEQ ID NO: 11)

The sequence must be described in a feature table using the feature key "modified_base" and the mandatory qualifier "mod_base" with the abbreviation "OTHER". A "note" qualifier must be included with the complete unabbreviated name of the modified nucleotides, such as "glycol nucleic acids" or "2,3-dihydroxypropyl nucleosides". A single INSDFeature element can be used to describe the entire sequence as a GNA where the INSDFeature location has the range "1..30".

Relevant ST.26 paragraphs: 3(d), 3(g), 7(a), 11, 16, 18, 65, and 66

Paragraph 3(k) Definition of "specifically defined"

Example 3(k)-1: Nucleotide ambiguity symbols

5' NNG KNG KNG K 3'

N and K are IUPAC-IUB ambiguity codes

Question 1: Does ST.26 require inclusion of the sequence(s)?

NO

IUPAC-IUB ambiguity codes correspond to the list of nucleotide symbols defined in Annex I, Section 1, Table 1. According to paragraph 3(k), a specifically defined nucleotide is any nucleotide other than those represented by the symbol "n" listed in Annex I. Therefore, "K" and "G" are specifically defined nucleotides and "N" is not a specifically defined nucleotide.

The enumerated sequence does not have ten or more specifically defined nucleotides and therefore is not required by ST.26 paragraph 7(a) to be included in a sequence listing.

Question 2: Does ST.26 permit inclusion of the sequence(s)?

NO

According to paragraph 8, "A sequence listing must not include any sequences having fewer than ten specifically defined nucleotides...." The enumerated sequence does not have ten or more specifically defined nucleotides; therefore, it must not be included in a sequence listing.

Relevant ST.26 paragraphs: 3(k), 7(a), 8, and 13

Example 3(k)-2: Ambiguity symbol "n" used in both a conventional and nonconventional manner

An application discloses the artificial sequence: 5'-AATGCCGGAN-3'. The disclosure further states:

- (i) in one embodiment, N is any nucleotide;
- (ii) in one embodiment, N is optional but is preferably G;
- (iii) in one embodiment, N is K;
- (iv) in one embodiment, N is C.

Question 1: Does ST.26 require inclusion of the sequence(s)?

NC

The enumerated sequence contains 9 specifically defined nucleotides and an "N." The explanation of the sequence in the disclosure must be consulted to determine if the symbol "N" is used in a conventional manner (see Introduction to this document).

Consideration of disclosed embodiments (i) through (iv) of the enumerated sequence reveals that the most encompassing embodiment of "N" is "any nucleotide". In the most encompassing embodiment, "N" in the enumerated sequence is used in a conventional manner.

In certain embodiments "N" is described as specifically defined residues (i.e., "Nis C" in part (iv)). How ever, only the most encompassing embodiment (i.e., "N is any nucleotide") is considered when determining if a sequence must be included in a sequence listing. Thus, the enumerated sequence that must be evaluated is 5'-AATGCCGGAN-3'.

Based on this analysis, the enumerated sequence, i.e. AATGCCGGAN, does not contain ten specifically defined nucleotides. Therefore, ST.26 paragraph 7(a) does not require inclusion of the sequence in a sequence listing, despite the fact that "n" is also defined as specific nucleotides in some embodiments.

Question 2: Does ST.26 permit inclusion of the sequence(s)?

NO

The sequence "AATGCCGGAN" must not be included in a sequence listing.

How ever, a described alternative sequence may be included in a sequence listing if the "N" is replaced with a specifically defined nucleotide.

Question 3: How should the sequence(s) be represented in the sequence listing?

Inclusion of sequences which represent embodiments that are a key part of the invention is **strongly** encouraged. Inclusion of these sequences allows for a more thorough search and provides public notice of the subject matter for which a patent is sought.

For the above example, it is highly recommended that the following three additional sequences are included in the sequence listing, each with their own sequence identification number:

aatgccggag (SEQ ID NO: 12) aatgccggak (SEQ ID NO: 13) aatgccggac (SEQ ID NO: 14)

If less than all three of the above sequences are included, the nucleotide that replaces the "n" should be annotated to describe the alternatives. For example, if only SEQ ID NO: 12 above is included in the sequence listing, the feature key "misc_difference" with feature location "10" should be used together with two "replace" qualifiers where the value for one would be "g" and the second would be "c".

CAUTION: The preferred representation of the sequence indicated above is directed to the provision of a sequence listing on the filing date of a patent application. The same representation may not be applicable to a sequence listing provided subsequent to the filing date of a patent application, since consideration must be given to w hether the information provided could be considered by an IPO to add subject matter to the original disclosure.

Relevant ST.26 paragraphs: 3(k), 7(a), 8, and 13

Example 3(k)-3: Ambiguity symbol "n" used in a nonconventional manner

An application discloses the sequence: 5'-aatgttggan-3'

Wherein n is c

Question 1: Does ST.26 require inclusion of the sequence(s)?

YES

According to paragraph 3(k), a "specifically defined" nucleotide is any nucleotide other than those represented by the symbol "n" listed in Annex I, Section 1, Table 1.

In this example "n" is used in a nonconventional manner to represent only "c". The disclosure does not indicate that "n" is used in the conventional manner to represent "any nucleotide". Therefore, the sequence must be interpreted as if the equivalent conventional symbol, i.e. "c", had been used in the sequence (see Introduction to this document). Accordingly, the enumerated sequence that must be considered is:

5'-aatgttggac-3'

This sequence has ten specifically defined nucleotides and is required by ST.26 paragraph 7(a) to be included in a sequence listing.

Question 3: How should the sequence(s) be represented in the sequence listing?

The sequence must be included in a sequence listing as: aatgttggac (SEQ ID NO: 15)

Relevant ST.26 paragraphs: 3(k) and 7(a)

Example 3(k)-4: Ambiguity symbols other than "n" are "specifically defined"

A patent application describes the following sequence:

5' NNG KNG KNG KAG VCR 3'

wherein N, K, V, and R are IUPAC-IUB ambiguity codes

Question 1: Does ST.26 require inclusion of the sequence(s)?

YES

IUPAC-IUB ambiguity codes correspond to the list of nucleotide symbols defined in Annex I, Section 1, Table 1. According to paragraph 3(k), a "specifically defined" nucleotide is any nucleotide other than those represented by the symbol "n" listed in Annex I, Section 1, Table 1. Therefore, "K", "V", and "R" are "specifically defined" nucleotides.

The sequence has eleven enumerated and "specifically defined" nucleotides and is required by ST.26 paragraph 7(a) to be included in a sequence listing.

Question 3: How should the sequence(s) be represented in the sequence listing?

The sequence must be included in a sequence listing as:

nngkngkngkagvcr (SEQ ID NO: 16)

Relevant ST.26 paragraphs: 3(k), 7(a) and 15

Example 3(k)-5: Ambiguity abbreviation "Xaa" used in a nonconventional manner

A patent application describes the following sequence:

Xaa-Tyr-Glu-Xaa-Xaa-Xaa-Leu

Wherein Xaa in position 1 is any amino acid, Xaa in position 4 is Lys, Xaa in position 5 is Gly and Xaa in position 6 is Leucine or Isoleucine.

Question 1: Does ST.26 require inclusion of the sequence(s)?

YES

The enumerated peptide in the formula provides three specifically defined amino acids in positions 2, 3 and 7. The first amino acid is represented by a conventional abbreviation, i.e., Xaa, representing any amino acid. How ever, the 4th, 5th and 6th amino acids are represented by a conventional abbreviation used in a nonconventional manner (see Introduction to this document). Therefore, the explanation of the sequence in the disclosure is consulted to determine the definition of "Xaa" in these positions. Since "Xaa" in positions 4-6 are indicated as a specific amino acid, the sequence must be interpreted as if the equivalent conventional abbreviations had been used in the sequence, i.e. Lys, Gly, and (Leu or Ile). Consequently, the sequence contains four or more specifically defined amino acids and must be included in a sequence listing as required by ST.26 paragraph 7(b).

Question 3: How should the sequence(s) be represented in the sequence listing?

The sequence uses a conventional abbreviation "Xaa" in a nonconventional manner. Therefore, the explanation of the sequence in the disclosure must be consulted to determine the definition of "Xaa" in positions 4, 5 and 6. The explanation defines "Xaa" as a lysine in position 4, a glycine in position 5 and a leucine or isoleucine in position 6. The conventional symbols for these amino acids are K, G, and J respectively. Therefore, the sequence should be represented as in the sequence listing as:

XYEKGJL (SEQ ID NO: 17)

According to paragraph 27, "X" will be construed as any one of A", "R", "N", "D", "C", "Q", "E", "G", "H", "I", "K", "M", "F", "P", "O", "S", "U", "T", "W", "Y", or "V", except where it is used with a further description in the feature table. Since "X" at position 1 of SEQ ID NO: 17 represents "any amino acid", it must be annotated with the feature key VARIANT and a note qualifier with the value, "X can be any amino acid". Therefore, if "X" is intended to represent "any amino acid" in position 1, then it should be annotated with the feature key VARIANT and a NOTE qualifier with the value, "X can be any amino acid".

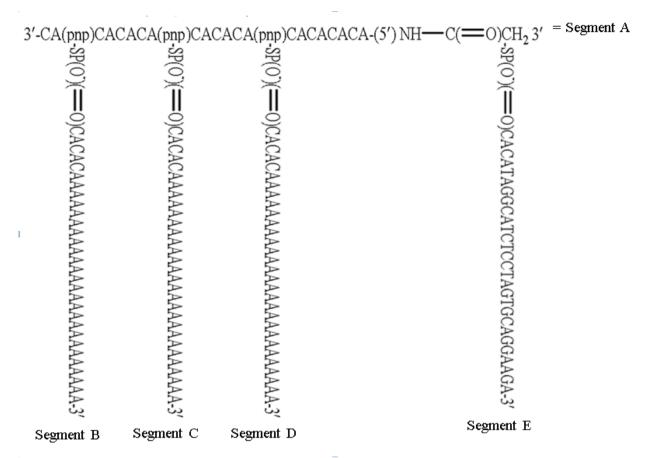
Where practicable, each "X" should be annotated individually. How ever, a region of contiguous "X" residues, or a multitude of "X" residues dispersed throughout the sequence, may be jointly described with the feature key VARIANT using the syntax "x..y" as the location descriptor, where x and y are the positions of the first and last "X" residues, and a note NOTE gualifier w ith the value, "X can be any amino acid".

Relevant ST.26 paragraphs: 3(k), 7(b), 26, and 27

Paragraph 7(a) - Nucleotide sequences required in a sequence listing

Example 7(a)-1: Branched nucleotide sequence

The description discloses the following branched nucleotide sequence:



w herein "pnp" is a linkage or monomer containing an bromoacetylamino functionality;

3'-CA(pnp)CACACA(pnp)CACACA(pnp)CACACACA-(5')NH—C(=0)CH₂ 3' is segment A;

SP(O')(=O)CACATAGGCATCTCCTAGTGCAGGAAGA 3' is segment E

Question 1: Does ST.26 require inclusion of the sequence(s)?

YES - the four vertical segments B-Emust be included in a sequence listing

NO - the horizontal segment A must not be included in a sequence listing

The above figure is an example of a "comb-type" branched nucleic acid sequence containing five linear segments: the horizontal segment A and the four vertical segments B-E.

According to paragraph 7(a), the linear regions of branched nucleotide sequences containing ten or more specifically defined nucleotides, wherein adjacent nucleotides are joined 3' to 5', must be included in a sequence listing.

The four vertical segments B-E each contain more than ten specifically defined nucleotides, wherein adjacent nucleotides are joined 3' to 5', and therefore each is required to be included in a sequence listing.

In horizontal segment A, the linear regions of the nucleotide sequence are linked by the non-nucleotide moiety "pnp" and each of these linked linear regions contains fewerthan ten specifically defined nucleotides. Therefore, since no region of segment A contains ten or more specifically defined nucleotides wherein adjacent nucleotides are joined 3' to 5', they are not required by ST.26 paragraph 7(a) to be included in a sequence listing.

Question 2: Does ST.26 permit inclusion of the sequence(s)?

According to paragraph 8, "A sequence listing must not include any sequences having fewer than ten specifically defined nucleotides...."

No region of Segment A contains ten or more specifically defined nucleotides wherein adjacent nucleotides are joined 3' to 5'; therefore, it must not be included in a sequence listing as a separate sequence with its own sequence identification number.

How ever, segments B, C, D, and E may be annotated to indicate that they are linked to segment A.

Question 3: How should the sequence(s) be represented in the sequence listing?

Segments B, C, and D are identical and must be included in a sequence listing as a single sequence:

The first "c" in the sequence should be further described as a modified nucleotide using the feature key "misc_feature" and the qualifier "note" with the value e.g., "This sequence is one of four branches of a branched polynucleotide".

Segment E must be included in a sequence listing as a single sequence:

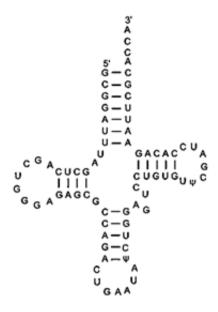
cacataggcatctcctagtgcaggaaga (SEQ ID NO: 19)

The first "c" in the sequence should be further described as a modified nucleotide using the feature key "misc_feature" and the qualifier "note" with the value e.g., "This sequence is one of four branches of a branched polynucleotide."

Relevant ST.26 paragraph(s): 7(a), 8, 11, 13, and 17

Example 7(a)-2: Linear nucleotide sequence having a secondary structure

A patent application describes the following sequence:



Wherein Ψ is pseudouridine.

Question 1: Does ST.26 require inclusion of the sequence(s)?

YES

The nucleotide sequence contains seventy-three enumerated and specifically defined nucleotides. Thus, the example has ten or more "specifically defined" nucleotides, and as required by ST.26 paragraph (7)(a), must be included in a sequence listing.

Question 3: How should the sequence(s) be represented in the sequence listing?

Consultation of the disclosure indicates that " Ψ " is equivalent to pseudouridine. The only conventional symbol that can be used to represent pseudouridine is "n"; therefore, the " Ψ " is a nonconventional symbol used to represent the conventional symbol "n" (see Introduction to this document). Accordingly, the sequence must be interpreted to have two "n" symbols in place of the two " Ψ " symbols.

The symbol "u" must not be used to represent uracil in an RNA molecule in the sequence listing. According to paragraph 14, the symbol "t" will be construed as uracil in RNA. The sequence must be included as:

geggatttageteagetgggagagegecagaetgaatanetggagteetgtgtnegateeacagaattegeacea(SEQID NO: 20)

The value of the mandatory "mol type" qualifier of the mandatory "source" feature key is "tRNA". Additional information may be provided with feature key "tRNA" and any appropriate qualifier(s).

The "n" residues must be further described in a feature table using the feature key "modified base" and the mandatory qualifier "mod_base" with the abbreviation "p" for pseudouridine as the qualifier value (see Annex 1, Table 2).

Relevant ST.26 paragraph(s): 7(a), 11, 13, 14, 17, 62, 84 and Annex I, sections 2 and 5, feature key 5.43

Example 7(a)-3: Nucleotide ambiguity symbols used in a nonconventional manner

A patent application describes the following sequence:

5' GATC-MDR-MDR-MDR-MDR-GTAC 3'

The explanation of the sequence in the disclosure further indicates: "A "DR Element" consists of the sequence 5' ATCAGCCAT 3'. A mutant DR Element, or MDR, is a DR element wherein the middle 5 nucleotides, CAGCC, are mutated to TTTTT."

Question 1: Does ST.26 require inclusion of the sequence(s)?

YES

The enumerated sequence uses the symbol "MDR". Where it is unclear if a symbol used in a sequence is intended to be a conventional symbol, i.e., a symbol set forth in Annex 1, Section 3, Table 3, or a nonconventional symbol, the explanation of the sequence in the disclosure must be consulted to make a determination (see Introduction to this document). According to Table 3, "MDR" could be interpreted as three conventional symbols (m = a or c, d = a or g or t/u, r = g or a) or as an abbreviation that is short-hand notation for some other structure.

Consultation of the disclosure indicates that an MDR element is equivalent to 5' ATTTTTAT 3'. The letters "MDR" are considered conventional symbols used in a nonconventional manner; therefore, the sequence must be interpreted as though it were disclosed using the equivalent conventional symbols. Accordingly, the enumerated sequence that is considered for inclusion in a sequence listing is:

5' GATC ATTITITAT ATTITITAT ATTITITAT ATTITITAT GTAC 3'

The enumerated sequence has 44 specifically defined nucleotides and is required by ST.26 paragraph 7(a) to be included in a sequence listing.

Question 3: How should the sequence(s) be represented in the sequence listing?

The sequence must be included in a sequence listing as:

gatcattttttatattttttatattttttatattttttatgtac (SEQ ID NO: 21)

Relevant ST.26 paragraphs: 7(a) and 13

Example 7(a)-4: Nucleotide ambiguity symbols used in a nonconventional manner

A patent application describes the following sequence:

5' ATTC-N-N-N-GTAC 3'

The explanation of the sequence in the disclosure further indicates that "N" consists of the sequence 5' ATACGCACT 3'.

Question 1: Does ST.26 require inclusion of the sequence(s)?

YES

The enumerated sequence uses the symbol "N". The explanation of the sequence in the disclosure must be consulted to determine if the "N" is used in a conventional or nonconventional manner (see Introduction to this document).

Consultation of the disclosure indicates that "N" is equivalent to 5' ATACGCACT 3'. Thus, the "N" is a conventional symbol used in a nonconventional manner. Accordingly, the sequence must be interpreted as though it were disclosed using the equivalent conventional symbols:

5' ATTC-ATACGCACT-ATACGCACT-ATACGCACT-ATACGCACT-GTAC 3'

The enumerated sequence has 44 specifically defined nucleotides and is required by ST.26 paragraph 7(a) to be included in a sequence listing.

Question 3: How should the sequence(s) be represented in the sequence listing?

The sequence must be included in a sequence listing as:

attcatacgcactatacgcactatacgcactgtac (SEQ ID NO: 22)

Relevant ST.26 paragraphs: 7(a) and 13

Example 7(a)-5: Nonconventional nucleotide symbols

A patent application describes the following sequence:

5' GATC-β-β-β-GTAC3'

The explanation of the sequence in the disclosure further indicates that " β " consists of the sequence 5' ATACGCACT 3'.

Question 1: Does ST.26 require inclusion of the sequence(s)?

YES

The enumerated sequence uses the nonconventional symbol " β ". The explanation of the sequence in the disclosure must be consulted to determine the meaning of " β " (see Introduction to this document).

Consultation of the disclosure indicates that "β" is equivalent to 5' ATACGCACT 3'. Thus, the "β" is a nonconventional symbol used to represent a sequence of nine specifically defined, conventional symbols. Accordingly, the sequence must be interpreted as though it were disclosed using the equivalent conventional symbols:

5' GATC-ATACGCACT-ATACGCACT-ATACGCACT-GTAC 3'

The enumerated sequence has 44 specifically defined nucleotides and is required by ST.26 paragraph 7(a) to be included in a sequence listing.

Question 3: How should the sequence(s) be represented in the sequence listing?

The sequence must be included in a sequence listing as:

gatcatacgcactatacgcactatacgcactatacgcactgtac (SEQ ID NO: 23)

Relevant ST.26 paragraphs: 7(a) and 13

Example 7(a)-6: Nonconventional nucleotide symbols

A patent application describes the following sequence:

5' GATC-β-β-β-β-GTAC3'

The explanation of the sequence in the disclosure further indicates that " β " is equal to adenine, inosine, or pseudouridine.

Question 1: Does ST.26 require inclusion of the sequence(s)?

NO

The enumerated sequence uses the nonconventional symbol " β ". The explanation of the sequence in the disclosure must be consulted to determine the meaning of " β " (see Introduction to this document).

Consultation of the disclosure indicates that " β " is equivalent to adenine, inosine, or pseudouridine. The only conventional symbol that can be used to represent "adenine, inosine, or pseudouridine" is "n"; therefore, the " β " is a nonconventional symbol used to represent the conventional symbol "n". Accordingly, the sequence must be interpreted to have four "n" symbols (shown as "N" below) in place of the four " β " symbols:

5' GATC-N-N-N-GTAC 3'

The enumerated sequence has only eight specifically defined nucleotides and is not required by ST.26 paragraph 7(a) to be included in a sequence listing.

Question 2: Does ST.26 permit inclusion of the sequence(s)?

NO

The enumerated sequence, 5' GATC-N-N-N-GTAC 3' must not be included in a sequence listing.

How ever, a disclosed alternative sequence may be included in a sequence listing if at least 2 of the "n" symbols are replaced by adenine, resulting in a sequence with at least 10 or more specifically defined nucleotides.

Question 3: How should the sequence(s) be represented in the sequence listing?

One possible permitted representation is:

gatcaaaagtac (SEQ ID NO: 24)

In the above example, the four adenine nucleotides that replace the β symbols should be annotated to note that these positions could be substituted with inosine or pseudouridine.

The feature key "misc_difference" should be used with a feature location 5-8 and a qualifier "note" with the value, e.g., "A nucleotide in any of positions 5-8 may be replaced with inosine or pseudouridine". Since these alternatives are modified nucleotides, then the feature key "modified_base" together with the qualifier "mod_base" would be required. The value for the "mod_base" qualifier can be "OTHER" with a "note" qualifier and the value of "i or p".

Other permutations are possible.

CAUTION: The preferred representation of the sequence indicated above is directed to the provision of a sequence listing on the filing date of a patent application. The same representation may not be applicable to a sequence listing provided subsequent to the filing date of a patent application, since consideration must be given to w hether the information provided could be considered by an IPO to add subject matter to the original disclosure.

Relevant ST.26 paragraphs: 7(a), 8, 13, and 17

Paragraph 7(b) - Amino Acid sequences required in a sequence listing

Example 7(b)-1: Four or more specifically defined amino acids

Where X = any amino acid

Question 1: Does ST.26 require inclusion of the sequence(s)?

YES

The enumerated peptide contains four specifically defined amino acids. The symbol "X" is used conventionally to represent the remaining amino acids as any amino acid (see Introduction to this document).

Because there are four specifically defined amino acids, i.e., Asp, Phe, Ala and Gly, ST.26 paragraph 7(b) requires that the sequence be included in a sequence listing.

Question 3: How should the sequence(s) be represented in the sequence listing?

The sequence must be represented as:

According to paragraph 27, "X" will be construed as any one of "A", "R", "N", "D", "C", "Q", "E", "G", "H", "I", "L", "K", "M", "F", "P", "O", "S", "U", "T", "W", "Y", or "V", except where it is used with a further description in the feature table. Since "X" in SEQ ID NO: 25 represents "any amino acid", it must be annotated with the feature key VARIANT and a note qualifier with the value, "X can be any amino acid". Therefore, if "X" is intended to represent "any amino acid", then it should be annotated with the feature key VARIANT and a NOTE qualifier with the value, "X can be any amino acid".

Where practicable, each "X" should be annotated individually. How ever, a region of contiguous "X" residues, or a multitude of "X" residues dispersed throughout the sequence, may be jointly described with the feature key VARIANT using the syntax "x..y" as the location descriptor, where x and y are the positions of the first and last "X" residues, and a note NOTE qualifier with the value, "X can be any amino acid".

Relevant ST.26 paragraph(s): 7(b), 8 and 27

Example 7(b)-2: Branched amino acid sequence

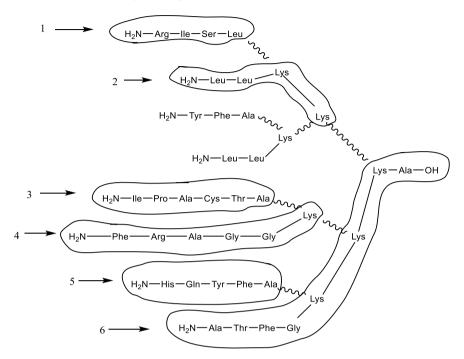
The application describes a branched sequence where the Lysine residues are used as a scaffolding core to form eight branches to w hich multiple linear peptide chains are attached. Lysine is a dibasic amino acid, providing it w ith two sites for peptide-bonding. The peptide is illustrated as follows:

In the above branched peptide, the bonds betw een lysine and another amino acid depicted by ———— represen an amide linkage betw een the terminal amine of the lysine and the carboxyl end of the bonded amino acid. The bonds depicted by

represent an amide linkage betw een the side chain amine of the lysine and the carboxyl end the bonded amino acid.

YES

The example discloses a branched sequence where the lysine residues are used as a scaffolding. Paragraph 7(b) requires that the unbranched or linear region of the sequence, containing four or more specifically defined amino acids, be included in a sequence listing. In the above example, the linear regions of the branched peptide that have four or more specifically defined amino acids are encircled:



ST.26 paragraph 7(b) requires inclusion of peptides 1-6 above in a sequence listing.

Peptides which are not required to be included in the sequence listing are:

YFA

LLK

Question 2: Does ST.26 permit inclusion of the sequence(s)?

NC

According to paragraph 8, a sequence listing must not include any sequences having fewer than four specifically defined amino acids.

The peptides YFA and LLK each contain only three specifically defined amino acids and therefore, they must not be included in a sequence listing as separate sequences with their own sequence identification numbers.

Question 3: How should the sequence(s) be represented in the sequence listing?

Peptides 1-6 must be represented with separate sequence identifiers:

RISL (SEQ ID NO: 26)
LLKK (SEQ ID NO: 27)
IPACTA (SEQ ID NO: 28)
FRAGGK (SEQ ID NO: 29)
HQYFA (SEQ ID NO: 30)
ATFGKKKA (SEQ ID NO: 31)

The cross linkage is preferably shouldmay be noted annotated using the feature key "SITE" and the mandatory qualifier "noteNOTE" with the value e.g., "This sequence is one part of a branched amino acid sequence". According to ST.26 paragraph 2930, SEQ ID Nos 27, 29, and 31, must include an annotation for each lysine to indicate that it is a modified amino acid, using the feature key "SITE" together with the qualifier "noteNOTE" describing that the side chain of the lysine is linked via an amide linkage to another sequence. Preferably, eEach of the SEQ ID Nos 26, 28, and 30 should include an annotation to indicate that the C-terminal amino acid is linked to another sequence, using the feature key "SITE" together with the qualifier "noteNOTE".

Relevant ST.26 paragraph(s): 7(b), 8, 26, 29, 30, and 31

Example 7(b)-3: Branched amino acid sequence

Peptide of the following sequence:

The linkage betw een the terminal Glycine residue in the low er sequence and the Lysine in the upper sequence is through an amide bond betw een the carboxy terminus of the Glycine and the amino terminal side chain of the Lysine.

Question 1: Does ST.26 require inclusion of the sequence(s)?

YES

The unbranched or linear region of a sequence, containing four or more specifically defined amino acids, must be included in a sequence listing. In the above example, the linear regions of the branched peptide that have more than four amino acids are:

ST.26 paragraph 7(b) requires inclusion of sequences 1 and 2 in a sequence listing.

Question 3: How should the sequence(s) be represented in the sequence listing?

Sequences 1 and 2 must be represented with separate sequence identifiers:

DGSAKKKK (SEQ ID NO: 32)

AASHG (SEQ ID NO: 33)

The sequence DGSAKKKK must include an annotation to indicate that the lysine in position number 5 is a modified amino acid, using the feature key "SITE" together with the qualifier "note NOTE" describing that the side chain of the lysine is linked via an amide linkage to another sequence. Preferably tThe sequence AASHG should include an annotation to indicate that the glycine in position number 5 is linked to another sequence using the feature key "SITE" together with the qualifier "note NOTE".

Relevant ST.26 paragraph(s): 7(b), 26, 29, 30, and 31

Example 7(b)-4: Cyclic peptide containing a branched amino acid sequence

A patent application discloses the following structure:

The Cysteine and Leucine in the cyclic structure are linked through the side chain of the Cys and carboxy terminus of the Leu.

Question 1: Does ST.26 require inclusion of the sequence(s)?

The structure shown is a branched cyclic amino acid sequence w hich contains the following amino acids:

Since the side chain of the Cys and carboxy terminus of the Leu are involved in the cyclization, the N-terminus of the cyclic peptide is located at Cys-1.

YES - the cyclic region of the peptide

ST.26 paragraph 7(b) requires that the linear region of a branched sequence containing four or more specifically defined amino acids, wherein the amino acids form a single peptide backbone, must be included in a sequence listing. In the above example, the cyclic region of the branched peptide has more than four amino acids, and therefore, must be included in a sequence listing.

NO - the tripeptide branch of the peptide

The tripeptide branch Ala-Leu-Glu is not required to be in the sequence listing.

Question 2: Does ST.26 permit inclusion of the sequence(s)?

NO

According to paragraph 8, a sequence listing must not include any sequences having fewer than four specifically defined amino acids.

The tripeptide branch contains only three specifically defined amino acids and therefore, it must not be included in a sequence listing as a separate sequence with its own sequence identification number.

Question 3: How should the sequence(s) be represented in the sequence listing?

While this example illustrates a peptide that is circular in configuration, the ring does not consist solely of amino acid residues in peptide linkages, as indicated in paragraph 25. Since the cyclization of the amino acid sequence occurs through the side chain of cysteine (Cys) and the carboxy terminus of the leucine (Leu), the cysteine must be assigned position number 1 w ithin the cyclic region of the peptide. Accordingly, the sequence must be represented as:

CALRDKL (SEQ ID NO: 89)

As indicated in the figure above, the amino acid sequence is cyclized through a thioester conjugation between the cysteine side chain and the carboxy terminus of the leucine. The feature key "SITE" must be used to describe the modified cysteine, which forms the intrachain linkage with leucine. The feature location element is the residue numbers of the cross-linked amino acids in "x..y" format, i.e., "1..7". The mandatory qualifier "noteNOTE" should indicate the nature of the linkage, e.g., "cysteine leucine thioester (Cys-Leu)", to specify that Cys-1 and Leu-7 are linked through a thioester bond. Further, the lysine in position number 6 must be annotated to indicate that it is modified, by using the feature key "SITE" together with the mandatory qualifier "noteNOTE", where the qualifier value describes that the lysine side chain links the tripeptide ALE.

Relevant ST.26 paragraphs: 7(b), 8, 25, 26, 29, 30, 31, 66(c), and 70

Example 7(b)-5: Cyclic peptide containing a branched amino acid sequence

A patent application discloses the following branched cyclic peptide:

The Ser and the Lys are linked through an amide bond between the carboxy terminus of the serine and amine in the side chain of the Lys.

Question 1: Does ST.26 require inclusion of the sequence(s)?

YES

Paragraph 7(b) requires inclusion of any sequence that contains four or more specifically defined amino acids and which can be represented as a linear region of a branched sequence in a sequence listing. In the above example, the peptide contains a cyclic region wherein the amino acids are joined by peptide bonds, and a branched region which is joined to a side chain of the Lys in the cyclic region. The regions of this branched peptide which can be represented as linear and which contain four or more specifically defined amino acids are:

ST.26 requires inclusion of sequences 1 and 2 of this cyclic branched peptide in a sequence listing, each with their own sequence identification number.

Question 3: How should the sequence(s) be represented in the sequence listing?

Sequence 1 must be represented as:

LRDQS (SEQ. ID. NO: 90)

Preferably, the sequence is Sequence 1 may be annotated by using the feature key "SITE" together with the qualifier "note NOTE" to describe that the serine in position 5 is linked to another sequence through an amide linkage between Ser and a side chain of a Lys in the other sequence.

Sequence 2 is a cyclic peptide. Paragraph 25 indicates that when an amino acid sequence is circular in configuration and has no amino and carboxy termini, applicant must choose the amino acid residue in position number 1. Accordingly, the sequence may be represented as:

ALFKNG (SEQ. ID. NO: 91)

Alternatively, any other amino acid in the sequence could be designated as residue position number 1. The sequence ALFKNG must be further described using the feature key "SITE" together with the qualifier "note NOTE" to describe that the side chain of the Lys in residue position number 4 is linked via an amide linkage to another sequence. This side chain linkage modifies the Lys, and according to ST.26 paragraph 30, a modified amino acid must be further described in the feature table. Moreover, a feature key "REGION" and a qualifier "note NOTE" should be provided to indicate that the peptide ALFKNG is circular.

Relevant ST.26 paragraphs: 7(b), 25, 26, 30, and 31

Paragraph 11(a) - Double-stranded nucleotide sequence - fully complementary

Example 11(a)-1: Double-stranded nucleotide sequence - same lengths

A patent application describes the following double-stranded DNA sequence:

```
3'-CCGGTTAACGCTA-5'
5'-GGCCAATTGCGAT-3'
```

Question 1: Does ST.26 require inclusion of the sequence(s)?

YES

Each enumerated nucleotide sequence has more than 10 specifically defined nucleotides. At least one strand must be included in the sequence listing, because the two strands of this double-stranded nucleotide sequence are fully complementary to each other.

Question 2: Does ST.26 permit inclusion of the sequence(s)?

YES

While the sequence of only one strand must be included in the sequence listing, the sequences of both strands may be included, each with its own sequence identification number.

Question 3: How should the sequence(s) be represented in the sequence listing?

The double-stranded DNA sequence must be represented either as a single sequence or as two separate sequences. Each sequence included in the sequence listing must be represented in the 5' to 3' direction and assigned its own sequence identification number.

atcgcaattggcc (top strand) (SEQ ID NO: 34)
and/or
ggccaattgcgat (bottomstrand) (SEQ ID NO: 35)

Relevant ST.26 paragraphs: 7(a), 11(a), and 13

Paragraph 11(b) – Double-stranded nucleotide sequence - not fully complementary

Example 11(b)-1: Double-stranded nucleotide sequence - different lengths

A patent application contains the following drawing and caption:

```
5'-tagttcattgactaaggctccccattgactaaggcgactagcattgactaaggcaagc-3'
|||||||||||
qqqtaactqantccqc
```

The human gene ABC1 promoter region (top strand) bound by a PNA probe (bottom strand), where "n" in the PNA probe is a universal PNA base selected from the group consisting of 5-nitroindole and 3-nitroindole.

Question 1: Does ST.26 require inclusion of the sequence(s)?

YES - the ABC1 promoter region (top strand)

The top strand has more than ten enumerated and "specifically defined" nucleotides and is required to be included in a sequence listing.

YES - the PNA probe (bottom strand)

The bottom strand must also be included in the sequence listing, with its own sequence identification number, because the two strands are not fully complementary to each other. The individual residues that comprise a PNA or "peptide nucleic acid" are considered nucleotides according to ST.26 paragraph 3(g). Therefore, the bottom strand has more than 10 enumerated and "specifically defined" nucleotides and is required to be included in a sequence listing.

Question 3: How should the sequence(s) be represented in the sequence listing?

The top strand must be included in a sequence listing as:

tagttcattgactaaggctccccattgactaaggcgactagcattgactaaggcaagc (SEQ ID NO: 36)

The bottom strand is a peptide nucleic acid and therefore does not have a 3' and 5' end. According to paragraph 11, it must be included in a sequence listing "in the direction from left to right that mimics the 5'—end to 3'-end direction." Therefore, it must be included in a sequence listing as:

cgcctnagtcaatggg (SEQ ID NO: 37)

The "organism" qualifier of the feature key "source" must have the value "synthetic construct" and the mandatory qualifier "mol_type" with the value "other DNA". The bottom strand must be described in a feature table using the feature key "modified_base" and the mandatory qualifier "mod_base" with the abbreviation "OTHER". A "note" qualifier must be included with the complete unabbreviated name of the modified nucleotides, such as "N-(2-aminoethyl) glycine nucleosides".

The "n" residue must be further described in a feature table using the feature key "modified_base" and the mandatory qualifier "mod_base" w ith the abbreviation "OTHER". A "note" qualifier must be included w ith the complete unabbreviated name of the modified nucleotide: "N-(2-aminoethyl) glycine 5-nitroindole or N-(2-aminoethyl) glycine 3-nitroindole".

Relevant ST.26 paragraphs: 3(g), 7(a), 11(b), 17, and 18

Example 11(b)-2: Double-stranded nucleotide sequence - no base-pairing segment

A patent application describes the following double-stranded DNA sequence:

```
3' -CCGGTTAGCTTATACGCTAGGGCTA-5'
|||||||
5' -GGCCAATATGGCTTGCGATCCCGAT-3'
```

Question 1: Does ST.26 require inclusion of the sequence(s)?

YES

Each strand of the enumerated, double-stranded nucleotide sequence has more than 10 specifically defined nucleotides. Both strands must be included in the sequence listing, each with its ownsequence identification number, because the two strands are not fully complementary to each other.

Question 3: How should the sequence(s) be represented in the sequence listing?

The sequence of each strand must be represented in the 5' to 3' direction and assigned its own sequence identification number:

atcgggatcgcatattcgattggcc (top strand) (SEQ ID NO: 38) and

ggccaatatggcttgcgatcccgat (bottomstrand) (SEQ ID NO: 39)

Relevant ST.26 paragraphs: 7(a), 11(b), and 13

Paragraph 14 - Symbol "t" construed as uracil in RNA

Example 14-1: The symbol "t" represents uracil in RNA

A patent application describes the following compound:

segment A: ccugucgt-3'
$$\stackrel{O}{P}$$
 $-$ O $\stackrel{H}{N}$ $\stackrel{O}{N}$ OH segment B: uaguuguagaggccugucct-5' $\stackrel{O}{P}$ $-$ O $\stackrel{O}{N}$ $= 3$

w herein segment A and segment B are RNA sequences.

Question 1: Does ST.26 require inclusion of the sequence(s)?

YES - segment B

NO - segment A

The enumerated sequence contains two segments of specifically defined nucleotides separated by the following "linker" structure:

The linker structure is not a nucleotide according to paragraph 3(g); therefore, each segment must be considered a separate sequence. Segment B contains more than 10 specifically defined nucleotides and ST.26 paragraph 7(a) requires inclusion in a sequence listing. Segment A contains only eight specifically defined nucleotides and therefore is not required to be included in a sequence listing.

Question 2: Does ST.26 permit inclusion of the sequence(s)?

NO

Segment A contains fewer than 10 specifically defined nucleotides, and as per ST.26 paragraph 8, it must not be included in a sequence listing.

Question 3: How should the sequence(s) be represented in the sequence listing?

Segment B is an RNA molecule; therefore, the element "INSDSeq moltype" must be "RNA." The symbol "u" must not be used to represent uracil in an RNA molecule in a sequence listing. According to paragraph 14, the symbol "t" will be construed as uracil in RNA. Accordingly, segment B must be included in the sequence listing as:

tcctgtccggagatgttgat (SEQ ID NO: 40)

Thymine in RNA is considered a modified nucleotide, i.e. modified uracil, and must be represented in the sequence as "t" and be further described in a feature table. Accordingly, the thymine in position 1 must be further described using the feature key "modified_base", the qualifier "mod_base" with "OTHER" as the qualifier value, and a qualifier "note" with "thymine" as the qualifier value.

The thymine, i.e. modified uracil, in position 1 should also be further described in a feature table using the feature key "misc_feature" and a qualifier "note" with the value e.g., "The 5' oxygen of the thymidine is attached through the linker (4-(3-hydroxybenzamido)butyl) phosphinic acid to another nucleotide sequence." Where practicable, the other sequence may be directly indicated as the value in the qualifier "note".

Relevant ST.26 paragraphs: 3(g), 7(a), 8, 13, 14, 19, and 54

Paragraph 27 – The most restrictive ambiguity symbol should be used

Example 27-1: Shorthand formula for an amino acid

(GGGz)₂

Where z is any amino acid.

Question 1: Does ST.26 require inclusion of the sequence(s)?

YES

The sequence is disclosed as a formula. $(GGGz)_2$ is simply a shorthand way of representing the sequence GGGzGGGz. Conventionally, a sequence is expanded first, and the definition of any variable, i.e. "z", is determined thereafter.

The sequence uses the nonconventional symbol "z". The definition of "z" must be determined from the explanation of the sequence in the disclosure, which defines this symbol as any amino acid (see Introduction to this document). The example does not provide any constraint on "z", e.g., that it is the same in each occurrence.

The peptide in the example has eight enumerated amino acids, six of which are specifically defined glycine residues, and the remaining two are the "z" variable that should be represented in this sequence using the conventional symbol "X". Therefore, "z" is equivalent to the conventional symbol "X", and the peptide in the example has eight enumerated amino acids, six of which are specifically defined glycine residues.—ST.26 paragraph 7(b) requires inclusion of the sequence in a sequence listing as a single sequence with a single sequence identification number.

Note that the sequence is still encompassed by Paragraph 7(b) despite the fact that the enumerated and specifically defined residues are not contiguous.

Question 3: How should the sequence(s) be represented in the sequence listing?

The sequence uses the nonconventional symbol "z", which according to the disclosure is any amino acid. The conventional symbol used to represent "any amino acid" is "X". Therefore, the sequence must be represented as the single expanded sequence:

GGGXGGGX (SEQ ID NO: 41)

According to paragraph 27, "X" will be construed as any one of "A", "R", "N", "D", "C", "Q", "E", "G", "H", "I", "L", "K", "M", "F", "P', "O", "S", "U", "T", "W", "Y", or "V", except where it is used with a further description in the feature table. Since in this example "X" represents "any amino acid", it must be annotated with the feature key VARIANT and a note qualifier with the value, "X can be any amino acid". Therefore, if "X" is intended to represent "any amino acid", then it should be annotated with the feature key VARIANT and a NOTE qualifier with the value, "X can be any amino acid".

Where practicable, each "X" should be annotated individually. How ever, a region of contiguous "X" residues, or a multitude of "X" residues dispersed throughout the sequence, may be jointly described with the feature key VARIANT using the syntax "x...y" as the location descriptor, where x and y are the positions of the first and last "X" residues, and a noteNOTE qualifier with the value, "X can be any amino acid".

Further, the example does not disclose that "z" is the same amino acid in both positions in the expanded sequence. How ever, if "z" is disclosed as the same amino acid in both positions, then a feature key "VARIANT" and a qualifier "note NOTE" should be provided stating that "X" in position 4 and 8 can be any amino acid, as long as they are the same in both positions.

Relevant ST.26 paragraph(s): 3(c), 7(b) and 27

Example 27-2: Shorthand formula - less than four specifically defined amino acids

A peptide of the formula (Gly-Gly-Gly-z)_n

The disclosure further states, that z is any amino acid and

- (i) variable n is any length; or
- (ii) variable n is 2-100, preferably 3

Question 1: Does ST.26 require inclusion of the sequence(s)?

NO

Consideration of both disclosed embodiments (i) and (ii) of the enumerated peptide of the formula reveals that "n" can be "any length"; therefore, the most encompassing embodiment of "n" is indeterminate. Since "n" is indeterminate, the peptide of the formula cannot be expanded to a definite length, and therefore, the unexpanded formula must be considered.

The enumerated peptide in the unexpanded formula ("n" = 1) provides three specifically defined amino acids, each of w hich is Gly, and the symbol "z". Conventionally "Z" is the symbol for "glutamine or glutamic acid"; how ever, the example defines "z" as "any amino acid" (see Introduction to this document). Under ST.26, an amino acid that is not specifically defined is represented by "X". Based on this analysis, the enumerated peptide, i.e. GGGX, does not contain four specifically defined amino acids. Therefore, ST.26 paragraph 7(b) does not require inclusion, despite the fact that "n" is also defined as specific numerical values in some embodiments.

Question 2: Does ST.26 permit inclusion of the sequence(s)?

YES

The example provides a specific numerical value for variable "n," i.e., a low er limit of 2, an upper limit of 100, and an exact value 3. Any sequence containing at least four specifically defined amino acids may be included in the sequence listing.

Question 3: How should the sequence(s) be represented in the sequence listing?

A sequence containing 100 copies of GGGX is preferred (SEQ ID NO: 42). A further annotation should indicate that up to 98 copies of GGGX could be deleted. Inclusion of further specific embodiments that are a key part of the invention is strongly encouraged.

According to paragraph 27, "X" will be construed as any one of "A", "R", "N", "D", "C", "Q", "E", "G", "H", "I", "L", "K", "M", "F", "P", "O", "S", "U", "T", "W", "Y", or "V", except where it is used with a further description in the feature table. Since "X" in SEQ ID NO: 42 represents "any amino acid", it must be annotated with the feature key VARIANT and a note qualifier with the value. "X can be any amino acid". Therefore, if "X" is intended to represent "any amino acid", then it should be annotated with the feature key VARIANT and a NOTE qualifier with the value, "X can be any amino acid".

Where practicable, each "X" should be annotated individually. How ever, a region of contiguous "X" residues, or a multitude of "X" residues dispersed throughout the sequence, may be jointly described with the feature key VARIANT using the syntax "x..y" as the location descriptor, where x and y are the positions of the first and last "X" residues, and a note NOTE qualifier with the value, "X can be any amino acid".

CAUTION: The preferred representation of the sequence indicated above is directed to the provision of a sequence listing on the filing date of a patent application. The same representation may not be applicable to a sequence listing provided subsequent to the filing date of a patent application, since consideration must be given to whether the information provided could be considered by an IPO to add subject matter to the original disclosure.

Relevant ST.26 paragraph(s): 3(c), 7(b), 26, and 27

Example 27-3: Shorthand formula - four or more specifically defined amino acids

A peptide of the formula (Gly-Gly-Gly-z)_n

Where z is any amino acid and variable n is 2-100, preferably 3.

Question 1: Does ST.26 require inclusion of the sequence(s)?

YES

The enumerated peptide of the formula provides three specifically defined amino acids, each of which is Gly, and the symbol "z". Conventionally, "Z" is the symbol for "glutamine or glutamic acid"; how ever, the description in this example defines "z" as "any amino acid" (see Introduction to this document). Under ST.26, an amino acid that is not specifically defined is represented by "X". Based on this analysis, the enumerated repeat peptide does not contain four specifically defined amino acids. How ever, the description provides a specific numerical value for variable "n," i.e., a low er limit of 2 and an upper limit of 100. Therefore, the example discloses a peptide having at least six specifically defined amino acids in the sequence GGGzGGGz, w hich is required by ST.26 to be included in a sequence listing.

Question 3: How should the sequence(s) be represented in the sequence listing?

Since "z" represents any amino acid, the conventional symbol used to represent the fourth and eighth amino acids is "X."

ST.26 requires inclusion in a sequence listing of only the single sequence that has been enumerated by its residues. Therefore, at least one sequence containing any of 2, 3, or 100 copies of GGGX must be included in the sequence listing; how ever, the most encompassing sequence containing 100 copies of GGGX is preferred (SEQ ID NO: 42) (see Introduction to this document). In the latter case, a further annotation could indicate that up to 98 copies of GGGX could be deleted. Inclusion of two additional sequences containing 2 and 3 copies of GGGX, respectively (SEQ ID NO: 44-45), is strongly encouraged.

According to paragraph 27, "X" will be construed as any one of "A", "R", "N", "D", "C", "Q", "E", "G", "H", "I", "L", "K", "M", "F", "P", "O", "S", "U", "T", "W", "Y", or "V", except where it is used with a further description in the feature table. Since "X" in this example represents "any amino acid", it must be annotated with the feature key VARIANT and a note qualifier with the value, "X can be any amino acid". Therefore, if "X" is intended to represent "any amino acid", then it should be annotated with the feature key VARIANT and a NOTE qualifier with the value, "X can be any amino acid".

Where practicable, each "X" should be annotated individually. How ever, a region of contiguous "X" residues, or a multitude of "X" residues dispersed throughout the sequence, may be jointly described with the feature key VARIANT using the syntax "x...y" as the location descriptor, where x and y are the positions of the first and last "X" residues, and a noteNOTE qualifier with the value, "X can be any amino acid".

Further, the example does not disclose that the "z" variable is the same in each of the two occurrences in the expanded sequence. How ever, if "z" is disclosed as the same amino acid in all locations, then a feature Key VARIANT and a Qualifier note NOTE should indicate that "X" in all positions can be any amino acid, as long as they are the same in all locations.

CAUTION: The preferred representation of the sequence indicated above is directed to the provision of a sequence listing on the filing date of a patent application. The same representation may not be applicable to a sequence listing provided subsequent to the filing date of a patent application, since consideration must be given to whether the information provided could be considered by an IPO to add subject matter to the original disclosure.

Relevant ST.26 paragraph(s): 3(c), 7(b), 26, and 27

Paragraph 28 - Amino acid sequences separated by internal terminator symbols

Example 28-1: Encoding nucleotide sequence and encoded amino acid sequence

A patent application describes the following sequences:

caattcaggg tggtgaat atg gcg ccc aat acg caa acc gcc tct ccc cgc

Met Ala Pro Asn Thr Gln Thr Ala Ser Pro Arg

gcg ttg gcc gat tca tta atg cag ctg gca cga cag gtt tcc cga ctg Ala Leu Ala Asp Ser Leu Met Gln Leu Ala Arg Gln Val Ser Arg Leu

Protein A

tta caa cgt cgt gac tgg gaa aac cct ggc gtt acc caa ctt aat cgc Leu Gln Arg Arg Asp Trp Glu Asn Pro Gly Val Thr Gln Leu Asn Arg

Protein B

ctt gca gca cat tgg tgt caa aaa taa taataaccgg atgtactatt Leu Ala Ala His Trp Cys Gln Lys

tatccctg atg ctg cgt cag gtg aat gaa gtc gct taa gcaatcaatg Met Leu Arg Arg Gln Val Asn Glu Val Ala

Protein C

tcggatgcgg cgcgacgctt atccgaccaa catatcataa

Question 1: Does ST.26 require inclusion of the sequence(s)?

YES

The application describes a nucleotide sequence, containing termination codons, which encodes three distinct amino acid sequences.

The enumerated nucleotide sequence contains more than 10 specifically defined nucleotides and must be included in a sequence listing as a single sequence.

Regarding the encoded amino acid sequences, paragraph 28 requires that amino acid sequences separated by an internal terminator symbol such as a blank space, must be included as separate sequences. Since each of "Protein A", "Protein B", and "Protein C" contain four or more specifically defined amino acids, ST.26 paragraph 7(b) requires that each must be included in a sequence listing and must be assigned its own sequence identification number.

Question 3: How should the sequence(s) be represented in the sequence listing?

The nucleotide sequence must be included in a sequence listing as:

The nucleotide sequence should further be described using a "CDS" feature key for each of the three proteins and the element INSDFeature_location must identify the location of each coding sequence, including the stop codon. In addition, for each "CDS" feature key, the "translation" qualifier should be included with the amino acid sequence of the protein as the qualifier value. The application does not disclose the genetic code table that applies to the translation (see Annex 1, Section 9, Table 7). If the Standard Code table applies, then the qualifier "transl_table" is not necessary; however, if a different genetic code table applies, then the appropriate qualifier value from Table 7 must be indicated for the qualifier "transl_table". Finally, the qualifier "protein_id" must be included with the qualifier value indicating the sequence identification number of each of the translated amino acid sequences.

The amino acid sequences must be included as separate sequences, each assigned its own sequence identification number:

MAPNTQTASPRALADSLMQLARQVSRLESGQ (SEQ ID NO: 47)

MTMITDSLAVVLQRRDWENPGVTQLNRLAAHWCQK (SEQ ID NO: 48)

MLRRQVNEVA (SEQ ID NO: 49)

NOTE: See "Example 90-1 Amino acid sequence encoded by a coding sequence with introns" for an illustration of a translated amino acid sequence represented as a single sequence.

Relevant ST.26 paragraphs: 7, 26, 28, 57, 89-92

Paragraph 29 - Representation of an "other" amino acid

Example 29-1: Most restrictive ambiguity symbol for an "other" amino acid

A patent application describes the following sequence:

Ala-Hse- X_1 - X_2 - X_3 - X_4 -Tyr-Leu-Gly-Ser Wherein, X_1 = Ala or Gly, X_2 = Ala or Gly, X_3 = Ala or Gly, X_4 = Ala or Gly, and

Hse = Homoserine

Question 1: Does ST.26 require inclusion of the sequence(s)?

YES

The enumerated peptide contains five specifically defined amino acids. The symbol "X" is used conventionally to represent two amino acids in the alternative (see Introduction to this document).

Because there are five specifically defined amino acids, i.e., Ala, Tyr, Leu, Gly and Ser, ST.26 paragraph 7(b) requires that the sequence must be included in a sequence listing.

Question 3: How should the sequence(s) be represented in the sequence listing?

Paragraph 29 requires any "other" amino acid must be represented by the symbol "X". In the example, the sequence contains the amino acid Hse in position 2 w hich is not found in Annex I, Section 3, Table 3. Accordingly, Hse is an "other" amino acid and must be represented by the symbol "X".

 X_1 - X_4 are variant positions, each of w hich can be A or G. The most restrictive ambiguity symbol for alternatives A or G is "X". Therefore, the sequence may be represented as:

AXXXXXYLGS (SEQ ID NO: 50)

Inclusion of any specific sequences essential to the disclosure or claims of the invention is strongly encouraged, as discussed in the introduction to this document.

Since amino acid Hse is not found in Annex I, Section 4, Table 4, a feature key "SITE" and a qualifier "note NOTE" must be provided with the complete, unabbreviated name of homoserine as per ST.26 paragraph 30.

According to paragraph 27, because X_1 - X_4 represent an alternative of only 2 amino acids, then further description is required. Paragraph 96 indicates that the feature key "VARIANT" should be used with the qualifier "note NOTE" and qualifier value "A or G". According to ST.26 paragraph 34, since these positions are adjacent and have the same description, they may be jointly described using the syntax "3..6" as the location descriptor in the element INSDFeature location.

Relevant ST.26 paragraphs: 3(a), 7(b), 25-27, 29, 30, 34, 66, 70, 71, and 96-97

Example 29-2: Use of the corresponding unmodified amino acid

A patent application describes the following sequence:

Ala-Hyl-Tyr-Leu-Gly-Ser-Nle-Val-Ser-5ALA

Wherein Hyl = hydroxylysine (post-translational modification of lysine), NIe = Norleucine, and $5ALA = \delta$ -Aminolevulinic acid

Question 1: Does ST.26 require inclusion of the sequence(s)?

YES

The enumerated peptide contains more than four specifically defined amino acids: therefore, the sequence must be included in a sequence listing.

Question 3: How should the sequence(s) be represented in the sequence listing?

The hydroxylysine in position 2, the norleucine in position 7, and the δ-aminolevulinic acid in position 10 are all "modified amino acids". First, we must consider each modified amino acid and determine if it should be represented by the corresponding unmodified amnio acid or the variable "X" in the sequence. Paragraph 29 states that a modified amino acid "should be represented in the sequence as the corresponding unmodified amino acids whenever possible."

It is up to the discretion of the applicant to decide if a modified amino acid will be represented by the corresponding unmodified residue or the variables "X". How ever, the following guidance should be taken into account: If an amino acid is modified by the addition of a moiety, such as methylation or acetylation, and the basic structure of the corresponding unmodified amino acid is generally unchanged, then representation by the unmodified amino acid is recommended. If the modified amino acid is structurally very different from the corresponding unmodified amino acid, then representation by an "X" is recommended.

The structure of hydroxylvsine is nearly identical to lysine, except that the third carbon in the R-group is modified with a hydroxyl group. Since the basic structure of the corresponding unmodified lysine residue is intact, hydroxylysine should be represented in the sequence by lysine ("K"), not by "X".

Norleucine is an isomer of leucine. The R-group of leucine is a 4 carbon chain, branched at the second carbon. Norleucine also has a 4 carbon R-group, but it is linear and not branched. Therefore, norleucine isn't simply the result of a modification added to a leucine, but a completely different (although related) structure. Therefore, it is recommended that norleucine be represented by an "X" in a sequence listing.

 δ -Aminolevulinic acid is not structurally similar to any of the amino acids listed in Annex I, Table 3. Therefore, it is recommended that δ -aminolevulinic acid be represented by an "X" in a sequence listing.

Accordingly, the sequence should be included in a sequence listing as:

AKYLGSXVSX (SEQ ID NO: 51)

Paragraph 30 requires the further annotation of each modified amino acid.

Hydroxylysine is a post-translational modification of lysine. Therefore, it must be described using the feature key "MOD_RES" together with a qualifier "note" that describes the modification. Note that "hydroxylysine" is listed in Annex 1, Section 4, Table 4, "List of Modified Amino Acids." Therefore, the value of the qualifier "note" can contain the abbreviation "Hyl" instead of the complete, unabbreviated name "hydroxylysine."

Norleucine is not a post-translationally modified residue, therefore it must be described using the feature key "SITE" together with a qualifier "note" that descries the modification. Note that "norleucine" is also listed in Annex 1, Section 4, Table 4. Therefore, the value of the qualifier "note" can contain the abbreviation "Nle" instead of the complete, unabbreviated name "norleucine."

δ-Aminolevulinic acid is also not a post-translationally modified residue, therefore it must be described using the feature key "SITE" together with a qualifier "note" that descries the modification. δ-Aminolevulinic acid is not listed in Annex 1, Section 4, Table 4, therefore, the value of the qualifier "note" must contain the complete, unabbreviated name of the modified residue, "δ-aminolevulinic acid."

Relevant ST.26 paragraphs: 3(a), 3(e), 7(b), 29, and 30

Paragraph 30 – Annotation of a modified amino acid

Example 30-1 - Feature key "CARBOHYD"

A patent application describes a polypeptide with a specifically modified amino acid, containing a glycosylated side chain, characterized in that Cys corresponding to positions 4 and 15 of the polypeptide forms a disulfide bond, according to the following sequence:

Leu-Glu-Tyr-Cys-Leu-Lys-Arg-Trp-Asn(asialyloligosaccharide)-Glu-Thr-lle-Ser-His-Cys-Ala-Trp

Question 1: Does ST.26 require inclusion of the sequence(s)?

YES

The enumerated peptide provides 17 specifically defined amino acids. There are 16 natural amino acids, wherein the ninth (asparagine) is glycosylated. Therefore, the sequence must be included in a sequence listing as required by ST.26 paragraph (7)(b).

Question 3: How should the sequence(s) be represented in the sequence listing?

According to ST.26 paragraph 29, a modified amino acid should be represented in the sequence as the corresponding unmodified amino acid w henever possible.

Therefore the sequence must be included in a sequence listing as:

LEYCLKRWNETISHCAW (SEQ ID NO: 524)

A further description of the modified amino acid is required. The feature key "CARBOHYD" together with the (mandatory) qualifier "note NOTE" should be used to indicate the occurrence of the attachment of a sugar chain (asialyloligosaccharide) to asparagine in position 9. The qualifier "note NOTE" describes the type of linkage, e.g., N-linked. The location descriptor in the feature location element is the residue position number of the modified asparagine.

In addition, there is a disulfide bond between the two Cys residues. Therefore the feature key "DISULFID" should be used to describe an intrachain crosslink. The feature location element is the residue position numbers of the linked Cys residues in "x..y" format, i.e., "4..15". The qualifier NOTE is not mandatory. The mandatory qualifier note NOTE should describe the intrachain disulfide bond.

Relevant ST.26 paragraph(s): 3(a), 7(b), 26, 29, 30, 66(c), 70, and Annex I, section 7, feature key 7.4

Paragraph 36 - Sequences containing regions of an exact number of contiguous "n" or "X" residues

Example 36-1: Sequence with a region of a known number of "X" residues represented as a single sequence

LL-100-KYMR

Where the "-100-"between amino acids Leucine and Lysine reflects a 100 amino acid region in the sequence.

Question 1: Does ST.26 require inclusion of the sequence(s)?

YES

ST.26 paragraph 36 requires inclusion of a sequence that contains at least four specifically defined amino acids separated by one or more regions of a defined number of "X" residues.

The disclosed sequence uses a nonconventional symbol, i.e. "-100-." The definition of "-100-" must be determined from the explanation of the sequence in the disclosure, which defines this symbol as 100 amino acids between leucine and lysine (see Introduction to this document). Therefore, "-100-" is a defined region of "X" residues. Since six of the 106 amino acids in the sequence are specifically defined, ST.26 paragraph 7(b) requires that the sequence must be included in a sequence listing.

Question 3: How should the sequence(s) be represented in the sequence listing?

The nonconventional symbol "-100-" is represented as 100 "X" residues (since any symbol used to represent an amino acid is equivalent to only one residue). Therefore, a single sequence of 106 amino acids in length, containing 100 "X" residues betw een LL and KYMR, must be included in a sequence listing (SEQ ID NO: 532).

This sequence contains 100 "X" variables between LL and KYMR. The ST.26 default value for "X" with no further annotation, is any one of "A", "R", "N", "D", "C", "Q", "E", "G", "H", "I", "L", "K", "M", "F", "P", "O", "S", "U", "T", "W", "Y", or "V" (paragraph 27). If these 100 "X" variables are defined as anything other than this default value, then a proper annotation for each "X" variable must be provided.

Relevant ST.26 paragraph(s): 7(b), 26, 27, and 36

Example 36-2: Sequence with multiple regions of a known number or range of "X" residues represented as a single sequence

 $Lys-z_2-Lys-z_m-Lys-z_3-Lys-z_n-Lys-z_2-Lys$

Where z is any amino acid, m=20, n=19-20, z_2 means that the pairs of Lysines are separated by any two amino acids, and z_3 means the pairs of Lysines are separated by any three amino acids.

Question 1: Does ST.26 require inclusion of the sequence(s)?

YES

The disclosed sequence uses a nonconventional symbol, i.e. "z." Therefore, the disclosure must be consulted to determine the definition; "z" is defined as any amino acid (see Introduction to this document). The conventional symbol used to represent any amino acid is "X". Considering the presence of "X" variables, the peptide contains six lysine residues that are enumerated and specifically defined, which is required to be included in a sequence listing.

Question 3: How should the sequence(s) be represented in the sequence listing?

The sequence uses a nonconventional symbol "z", the definition of w hich must be determined from the disclosure. Since "z" is defined as any amino acid, the conventional symbol is "X."

The preferred and most encompassing means of representation is (see Introduction to this document):

Wherein z_n is equal to 20 "X's", with a further description that the "X" variable corresponding to position 30 can be deleted

Alternatively, or in addition to the above, the sequence may be represented as:

Wherein z_n is equal to 19 "X's", with a further description that an "X" variable between position numbers 29 and 30 can be inserted.

According to paragraph 27, "X" will be construed as any one of "A", "R", "N", "D", "C", "Q", "E", "G", "H", "I", "L", "K", "M", "F", "P", "O", "S", "U", "T", "W", "Y", or "V", except where it is used with a further description in the feature table. Since "X" in SEQ ID Nos 54 and 55 represents "any amino acid", it must be annotated with the feature key VARIANT and a note qualifier with the value, "X can be any amino acid". Therefore, if "X" is intended to represent "any amino acid", then it should be annotated with the feature key VARIANT and a NOTE qualifier with the value, "X can be any amino acid".

Where practicable, each "X" should be annotated individually. How ever, a region of contiguous "X" residues, or a multitude of "X" residues dispersed throughout the sequence, may be jointly described with the feature key VARIANT using the syntax "x..y" as the location descriptor, where x and y are the positions of the first and last "X" residues, and a note NOTE qualifier w ith the value, "X can be any amino acid".

Relevant ST.26 paragraph(s): 26, 27, and 36

Example 36-3: Sequence with multiple regions of a known number or range of "X" residues represented as a single sequence

 $K-z_2-K-z_m-K-z_3-K-z_n-K-z_2-K$

Where z is any amino acid, where m=15-25, preferably 20-22, n=15-25, preferably 19-20, z_2 means that the pairs of Lysines are separated by any two amino acids, and z_3 means the pairs of Lysines are separated by any three amino acids.

Question 1: Does ST.26 require inclusion of the sequence(s)?

YES

The sequence in the example uses a nonconventional symbol, i.e., "z." Therefore, the surrounding disclosure is consulted to determine the definition of "z" (see Introduction to this document). The disclosure defines this symbol as any amino acid. The conventional symbol used to represent a residue defined as "any this amino acid" is "X." After considering the presence of "X" variables residues, the peptide contains 6 lysine residues that are enumerated and specifically defined, which is required in a sequence listing.

Question 3: How should the sequence(s) be represented in the sequence listing?

The sequence uses a nonconventional symbol "z", the definition of w hich must be determined from the disclosure. Since "z" is defined as any amino acid, the conventional symbol is "X". The preferred and most encompassing means of representation is:

(w here m=25 and n=25), w ith a further description that up to 10 "X" residues in each of the " z_m " or " z_n " regions may be deleted.

Inclusion of any specific sequences essential to the disclosure or claims of the invention is strongly encouraged, as discussed in the introduction to this document.

Alternatively, the sequence may be represented as:

(w here m=15 and n=15), w ith a further description that up to 10 "X" residues in each of the "z_m" or "z_n" regions may be inserted.

As further alternatives, any or all possible variations may be included.

According to paragraph 27, "X" will be construed as any one of "A", "R", "N", "D", "C", "Q", "E", "G", "H", "I", "L", "K", "M", "F", "P", "O", "S", "U", "T", "W", "Y", or "V", except where it is used with a further description in the feature table. Since "X" in SEQ ID Nos:56 and 57 represents "any amino acid", it must be annotated with the feature key VARIANT and a note qualifier with the value, "X can be any amino acid". Therefore, if "X" is intended to represent "any amino acid", then it should be annotated with the feature key VARIANT and a NOTE qualifier with the value, "X can be any amino acid".

Where practicable, each "X" should be annotated individually. How ever, a region of contiguous "X" residues, or a multitude of "X" residues dispersed throughout the sequence, may be jointly described with the feature key VARIANT using the syntax "x..y" as the location descriptor, where x and y are the positions of the first and last "X" residues, and a noteNOTE qualifier with the value, "X can be any amino acid".

CAUTION: The preferred representation of the sequence indicated above is directed to the provision of a sequence listing on the filing date of a patent application. The same representation may not be applicable to a sequence listing provided subsequent to the filing date of a patent application, since consideration must be given to w hether the information provided could be considered by an IPO to add subject matter to the original disclosure.

Relevant ST.26 paragraph(s): 27 and 36

Paragraph 37 – Sequences containing regions of an unknown number of contiguous "n" or "X" residues

Example 37-1: Sequence with regions of an unknown number of "X" residues must not be represented as a single sequence

w here the symbol ---- is an undefined gap within the sequence, where Xaa is any amino acid, and the Glycine and Xaa residues are connected to one another through peptide bonds.

Question 1: Does ST.26 require inclusion of the sequence(s)?

NO

ST.26 paragraph 37 prohibits the inclusion of any sequence that contains an undefined gap; therefore, inclusion of the entire sequence is not required.

ST.26 paragraph 37 does require inclusion of any region of a sequence adjacent to an undefined gap that contains four or more specifically defined amino acids. In the example above, inclusion of either region adjacent to the undefined gap is not required, since each region contains only two specifically defined amino acids.

Question 2: Does ST.26 permit inclusion of the sequence(s)?

NO - not the entire sequence

NO - not any region of the sequence

ST.26 paragraph 37 does not permit inclusion of the entire sequence.

ST.26 paragraph 8 does not permit inclusion of either region adjacent to the undefined gap, since each region contains only two specifically defined amino acids.

Relevant ST.26 paragraphs: 7(b), 8, 26, and 37

Example 37-2: Sequence with regions of an unknown number of "X" residues must not be represented as a single sequence

Gly-Gly----Gly-Gly-Ala-Gly-Xaa-Xaa

w herein the symbol ---- is an undefined gap within the sequence, where Xaa is any amino acid, and the Glycine and Xaa residues are connected to one another through peptide bonds.

Question 1: Does ST.26 require inclusion of the sequence(s)?

NO - not the entire sequence

YES - a region of the sequence

ST.26 paragraph 37 prohibits the inclusion of any sequence that contains an undefined gap, but requires inclusion of any region of a sequence adjacent to an undefined gap that contains four or more specifically defined amino acids.

In the example above, ST.26 does not require (and prohibits) inclusion of both the entire sequence, w hich contains an undefined gap, and the Gly-Gly region adjacent to the undefined gap, w hich contains only two specifically defined amino acids. How ever, ST.26 requires inclusion of the Gly-Gly-Ala-Gly-Xaa-Xaa region adjacent to the undefined gap, since it contains at least four specifically defined amino acids.

Question 2: Does ST.26 permit inclusion of the sequence(s)?

NO - not the entire sequence and not the Gly-Gly region

Question 3: How should the sequence(s) be represented in the sequence listing?

The region of the sequence adjacent to the undefined gap that contains four specifically defined amino acids must be represented as:

GGAGXX (SEQ ID NO: 587)

Preferably, to esquence should be annotated to indicate that the represented sequence is part of a larger sequence that contains an undefined gap by using the feature key "SITE", the feature location "1" and the qualifier "note NOTE" with the value, e.g., "This residue is linked N-terminally to a peptide having an N-terminal Gly-Gly and a gap of undefined length.".

According to paragraph 27, "X" will be construed as any one of "A", "R", "N", "D", "C", "Q", "E", "G", "H", "I", "L", "K", "M", "F", "P", "O", "S", "U", "T", "W", "Y", or "V", except where it is used with a further description in the feature table. Since "X" in SEQ ID NO: 58 represents "any amino acid", it must be annotated with the feature key VARIANT and a note qualifier with the value, "X can be any amino acid". Therefore, if "X" is intended to represent "any amino acid", then it should be annotated with the feature key VARIANT and a NOTE qualifier with the value, "X can be any amino acid".

Where practicable, each "X" should be annotated individually. How ever, a region of contiguous "X" residues, or a multitude of "X" residues dispersed throughout the sequence, may be jointly described with the feature key VARIANT using the syntax "x..y" as the location descriptor, where x and y are the positions of the first and last "X" residues, and a note NOTE qualifier with the value, "X can be any amino acid".

Relevant ST.26 paragraph(s): 7(b), 8, 26, 27, and 37

Paragraph 55 – A nucleotide sequence that contains both DNA and RNA segments

Example 55-1: Combined DNA/RNA Molecule

A patent application describes the following oligonucleotide sequence:

AGACCTTcggagucuccuguugaacagauagucaaaguagauC

Wherein the upper-case letters represent DNA residues and low er-case letters represent RNA residues.

Question 1: Does ST.26 require inclusion of the sequence(s)?

YES

The disclosed sequence has more than ten enumerated and specifically defined nucleotides; therefore, it is required to be included in a sequence listing.

Question 3: How should the sequence(s) be represented in the sequence listing?

The nucleotide sequence must be included in a sequence listing as:

agaccttcggagtctcctgttgaacagatagtcaaagtagatc (SEQ ID NO: 932)

Note that the uracil nucleotides must be represented by the symbol "t" in the sequence listing.

ST.26 paragraph 55 dictates that a nucleotide sequence containing both DNA and RNA segments must be indicated as molecule type "DNA" and must be further described using the feature key "source" and the mandatory qualifier "organism" with the value "synthetic construct" and the mandatory qualifier "mol_type" with the value "other DNA". In addition, each segment of the sequence must be further described with the feature key "misc_feature," which includes the location of the segment, and the qualifier "note," w hich indicates whether the segment is DNA or RNA. The disclosed sequence contains two DNA segments (nucleotide positions 1-7 and 43) and one RNA segment (nucleotide positions 8-42).

Relevant ST.26 paragraphs: 7, 14, 55-56, and 83

Paragraph 89 – "CDS" Feature key

Example 89-1: Encoding nucleotide sequence and encoded amino acid sequence

A patent application describes the following nucleotide sequence and its translation:

```
atg acc gga aat aaa cct gaa acc gat gtt tac gaa att tta tga
Met Thr Gly Asn Lys Pro Glu Thr Asp Val Tyr Glu Ile Leu STOP
```

Question 1: Does ST.26 require inclusion of the sequence(s)?

YES

The enumerated nucleotide sequence has more than ten specifically defined nucleotides.

The enumerated amino acid sequence has more than four specifically defined amino acids.

Question 3: How should the sequence(s) be represented in the sequence listing?

The nucleotide sequence must be presented as:

atgaccggaaataaacctgaaaccgatgtttacgaaattttatga (SEQID NO: 599)

The nucleotide sequence should further be described using the "CDS" feature key and the element INSDFeature_location must identify the entire sequence, including the stop codon (i.e., position 1 through 45). In addition, the "translation" qualifier should be included with the qualifier value "MTGNKPETDVYEIL". The application does not disclose the genetic code table that applies to the translation (see Annex 1, Section 9, Table 7). If the Standard Code table applies, then the qualifier "transl_table" is not necessary; however, if a different genetic code table applies, then the appropriate qualifier value from Table 7 must be indicated for the qualifier "transl_table". Finally, the qualifier "protein_id" must be included with the qualifier value indicating the sequence identification number of the translated amino acid sequence.

The amino acid sequence must be separately presented with its own sequence identification number using single letter codes as follows:

MTGNKPETDVYEIL (SEQ ID NO: 6059)

The STOP following the enumerated amino acid sequence must not be included in the amino acid sequence in the sequence listing.

CAUTION: The preferred representation of the sequence indicated above is directed to the provision of a sequence listing on the filing date of a patent application. The same representation may not be applicable to a sequence listing provided subsequent to the filing date of a patent application, since consideration must be given to w hether the information provided could be considered by an IPO to add subject matter to the original disclosure.

Relevant ST.26 paragraphs: 7(a), 7(b), 26, 28, 89, 90, and 92

Example 89-2: Feature location extends beyond the disclosed sequence

A patent application contains the following figure disclosing a partial coding sequence and its translated amino acid sequence:

				gga Gly					48
				tgt Cys					96
				tgt Cys					144
				ggc Gly 55					192
_		 _	_	act Thr					216

Figure 1 – partial coding sequence of the *Homo sapi*ens *ITCH1* gene, which encodes amino acids 20 through 91 of the 442 amino acid long ITCH1 protein.

Question 1: Does ST.26 require inclusion of the sequence(s)?

YES

The application discloses a nucleotide sequence and its translated amino acid sequence. The enumerated nucleotide sequence contains more than 10 specifically defined nucleotides and must be included in a sequence listing.

The amino acid sequence contains more than 4 specifically defined amino acids and also must be included in a sequence listing as a separate sequence with its own sequence identification number.

Question 3: How should the sequence(s) be represented in the sequence listing?

The nucleotide sequence must be included in a sequence listing as:

The nucleotide sequence should further be described using a "CDS" feature key. The element INSDFeature_location must identify the location of the "CDS" feature in the sequence and must include the stop codon

The figure describes a partial coding sequence that does not include the start codon or the stop codon. How ever, the description of the sequence indicates that the start codon is upstream of the nucleotide in position 1 and the stop codon is downstream of the last nucleotide in position 216.

ST.26 dictates that the location descriptor must not include numbering for residues beyond the range of the sequence in the INSDSeq_sequence element. Consequently, in the above example, the location descriptor for the CDS feature key cannot include position numbers outside the range of 1 through 216. The location of the stop codon in the element INSDFeature_location must be represented using the symbol ">" to indicate that the stop codon is located downstream of position 216. Likew ise, the symbol "<" can be used to indicate that the location of the start codon is upstream of position 1. Thus, the location descriptor for the CDS feature key should appear as follows:

<1..>216

Note that "<" and ">" are reserved characters and will be replaced by "<" and ">", respectively, in the XML instance of the sequence listing.

The "translation" qualifier should be included with the amino acid sequence of the protein as the qualifier value. The figure does not disclose the genetic code table that applies to the translation (see Annex 1, Section 9, Table 7). If the Standard Code table applies, then the qualifier "transl_table" is not necessary; however, if a different genetic code table applies, then the appropriate qualifier value from Table 7 of ST.26 Annex I must be indicated for the qualifier "transl_table". Finally, the qualifier "protein_id" must be included in the CDS feature with the qualifier value indicating the sequence identification number of the translated amino acid sequence.

The translated amino acid sequence must be included as a separate sequence with its own sequence identification number:

HHAAECGFCPQQWQVLRGSLCICEGPAEGWFISRCWLWCGPQVQGFIFGEGKEGGGDRRAEASPQEFWECTW (SEQ ID NO: 954)

CAUTION: The preferred representation of the sequence indicated above is directed to the provision of a sequence listing on the filing date of a patent application. The same representation may not be applicable to a sequence listing provided subsequent to the filing date of a patent application, since consideration must be given to w hether the information provided could be considered by an IPO to add subject matter to the original disclosure.

Relevant ST.26 paragraphs: 7, 41, 65, 66, 70, 71, 89, and 92

Paragraph 92 – Amino acid sequence encoded by a coding sequence

Example 92-1: Amino acid sequence encoded by a coding sequence with introns

A patent application contains the following figure disclosing a coding sequence and its translation:

```
atg aag act ttc gca gcc ttg ctt tcc gct gtc act ctc gcg ctc tcg
Met Lys Thr Phe Ala Ala Leu Leu Ser Ala Val Thr Leu Ala Leu Ser
gtg cgc gcc cag gcg gct gtc tgg agt caa t gtaagtgccg ctgcttttca
Val Arg Ala Gln Ala Ala Val Trp Ser Gln
ttgatacgag actctacgcc gagctgacgt gctaccgtat ag gt ggc ggt aca
                                               Cvs Gly Gly Thr
ccg ggt tgg acg ggc gag acc act tgc gtt ggt tcg gtt tgt acc
Pro Gly Trp Thr Gly Glu Thr Thr Cys Val Ala Gly Ser Val Cys Thr
tcc ttg agc tca qtqaqcqact ttcaatccqt cqtcattqct cctcatqtat
Ser Leu Ser Ser
tgacgattgg ccttcatag tca tac tct caa tgc gtt ccg ggc tcc gca acg
                     Ser Tyr Ser Gln Cys Val Pro Gly Ser Ala Thr
tcc ago got ccg gcg gcc ccc tca gcg aca act tca ggc ccc gca cct
Ser Ser Ala Pro Ala Ala Pro Ser Ala Thr Thr Ser Gly Pro Ala Pro
acg gac gga acg tgc tcg gcc agc ggg gca tgg ccg cca ttg acc tga
Thr Asp Gly Thr Cys Ser Ala Ser Gly Ala Trp Pro Pro Leu Thr Ter
```

Figure 1 – nucleotides shown in bold-face are intron regions.

Question 1: Does ST.26 require inclusion of the sequence(s)?

YES

The application discloses a nucleotide sequence and its amino acid translation. The enumerated nucleotide sequence contains more than 10 specifically defined nucleotides and must be included in a sequence listing as a single sequence.

The nucleotide sequence contains coding sequence (exons) separated by noncoding sequence (introns). The figure depicts the translation of the nucleotide sequence as three non-contiguous amino acid sequences. According to the figure caption, the bolded regions of nucleotides are intron sequences that will be spliced out of an RNA transcript before translation into a protein. Accordingly, the three amino acid sequences are actually a single, contiguous, enumerated sequence, which contains more than four specifically defined amino acids and must be included in a sequence listing as a single sequence.

Question 3: How should the sequence(s) be represented in the sequence listing?

The nucleotide sequence must be included in a sequence listing as:

The nucleotide sequence should further be described using a "CDS" feature key and the element INSDFeature_location must identify the location of the coding sequence, including the stop codon indicated by "Ter". The CDS INSDFeature_location must use the "join" location operator to indicate that the translation products encoded by the indicated locations are joined and form a single, contiguous polypeptide using the format "join(x1..y1,x2..y2,x3..y3)", e.g., "join(1..79,142..212,272..400)". In addition, the "translation" qualifier should be included, with the amino acid sequence of the protein as the qualifier value. (Note that the terminator symbol "Ter" in the last position of the sequence must not be included in the amino acid sequence.) The application does not disclose the genetic code table that applies to the translation (see Annex 1, Section 9, Table 7). If the "Standard Code" table applies, then the qualifier "transl_table" is not necessary; however, if a different genetic code table applies, then the appropriate qualifier value from Table 7 must be indicated for the qualifier "transl_table". Finally, the qualifier "protein_id" must be included with the qualifier value indicating the sequence identification number of the translated amino acid sequence.

The amino acid sequence must be included as a single sequence:

MKTFAALLSAVTLALSVRAQAAVWSQCGGTPGWTGETTCVAGSVCTSLSSSYSQCVPGSATSSAPAAPSATTSGPAPTDGTCSASGAWPPLT (SEQ ID NO: 765)

Relevant ST.26 paragraphs: 7, 26, 28, 57, 67, and 89-92

Paragraph 93 – Primary sequence and a variant, each enumerated by its residues

Example 93-1: Representation of enumerated variants

The description includes the following sequence alignment.

Question 1: Does ST.26 require inclusion of the sequence(s)?

YES

It is common in the art to include "dots" in a sequence alignment to indicate "this position is the same as the position above it." Therefore, the "dots" in *D. virilis* and *D. simulans* sequences are considered enumerated and specifically defined nucleotides, as they are simply a short-hand way of indicating that a given position is the same nucleotide as in *D. melanogaster*. In addition, sequence alignments frequently display the symbol "-" to indicate the absence of a residue in order to maximize the alignment.

Accordingly, the nucleotide sequences of *D. melanogaster* and *D. simulans* contain twenty-two enumerated and specifically defined nucleotides, whereas the nucleotide sequence of *D. virilis* contains nineteen. Thus, each sequence is required by ST.26 paragraph 7(a) to be included in a sequence listing with separate sequence identification numbers.

Question 3: How should the sequence(s) be represented in the sequence listing?

Drosophila melanogaster sequence must be included in a sequence listing as:

acattgaatctcataccacttt (SEQ ID NO: 610)

Drosophila virilis sequence must be included in a sequence listing as:

acatggatcccacgacttt (SEQ ID NO: 624)

Drosophila simulans sequence must be included in a sequence listing as:

gtatggcgtcgtatsgtagttt (SEQ ID NO: 632)

Relevant ST.26 paragraphs: 7(a), 13, and 93

Example 93-2: Representation of enumerated variants

The description includes the following table of a peptide and functional variants thereof. A blank space in the table below indicates that an amino acid in the variant is the same as the corresponding amino acid in the "Sequence" and a "-" indicates deletion of the corresponding amino acid in the "Sequence".

Position	1	2	3	4	5	6	7	8	9
Sequence	Α	V	L	Т	Υ	L	R	G	Е
Variant 1									Α
Variant 2			Р			Р			
Variant 3			Α	I	G	Υ			
Variant 4							-		

Question 1: Does ST.26 require inclusion of the sequence(s)?

YES

As indicated, a blank space in this table indicates that an amino acid in the variant is the same as the corresponding amino acid in the "Sequence". Therefore, the amino acids of the variant sequences are enumerated and specifically defined.

Since the four variant sequences each contain more than four enumerated and specifically defined amino acids, each sequence is required by ST.26 paragraph 7(b) to be included in a sequence listing with separate sequence identification numbers.

Question 3: How should the sequence(s) be represented in the sequence listing?

AVLTYLRGE (SEQ ID NO: 776)

AVLTYLRGA (SEQID NO: 787)

AVPTYPRGE (SEQ ID NO: 798)

AVAIGYRGE (SEQ ID NO: 8079)

AVLTYLGE (SEQ ID NO: 819)

Relevant ST.26 paragraphs: 7(b), 26, and 93

Example 93-3: Representation of a consensus sequence

A patent application includes Figure 1 with the following multiple sequence alignment.

LEGnEQFINAakIIRHPkYnrkTlnNDImLIK Consensus Homo sapiens LEGNEQFINAAKIIRHPQYDRKTLNNDIMLIK Pongo abelii LEGNEQFINAAKIIRHPQYDRKTVNNDIMLIK Papio Anubis LEGTEQFINA**AK**IIRHP**D**Y**DRK**T**LN**NDI**L**LIK Rhinopithecus roxellana LEGTEQFINAAKIIRHPNYNRITLDNDILLIK Pan paniscus LEGNEOFINAAKIIRHPKYNRITLNNDIMLIK Rhinopithecus bieti LEGNEOFINATKIIRHPKYNGNTLNNDIMLIK Rhinopithecus roxellana LEGNEQFINATQIIRHPKYNGNTLNNDIMLIK

The consensus sequence includes upper case letters to represent conserved amino acid residues, while the low er case letters "n", "a", "k", "r", "l" and "m" represent the predominant amino acid residues among the aligned sequences.

Question 1: Does ST.26 require inclusion of the sequence(s)?

YES

The low er case letters in the consensus sequence each represent a single amino acid residue. Consequently, the consensus sequence, as well as each of the remaining seven sequences in Figure 1, includes at least four specifically defined amino acids. ST.26 paragraph 7(b) requires inclusion of all eight sequences in the sequence listing.

Question 3: How should the sequence(s) be represented in the sequence listing?

The low er case letters in the consensus sequence are being used as ambiguity symbols to represent the predominant amino acid among the possible variants for a specific position. Therefore, the lower case letters "n", "a", "k", "r", "l" and "m" are conventional symbols used in a nonconventional manner and the consensus sequence must be represented using an ambiguity symbol in place of each of the low er case letters.

The most restrictive ambiguity symbol should be used. For most positions in the consensus sequence, "X" is the most restrictive ambiguity symbol; how ever, the most restrictive ambiguity symbol for "D" or "N" in positions 20 and 25 is "B". The consensus sequence should be included in the sequence listing as:

LEGXEQFINAXXIIRHPXYBXXTXBNDIXLIK (SEQ ID NO: 824)

According to paragraph 27, the symbol "X" will be construed as any one of "A", "R", "N", "D", "C", "Q", "E", "G", "H", "I", "L", "K", "M", "F", "P", "O", "S", "U", "T", "W", "Y", or "V", except where it is used with a further description in the feature table. Therefore, each "X" in the consensus sequence must be further described in a feature table using the feature key "VARIANT" and the qualifier "note NOTE" to indicate the possible variants for each position.

The remaining seven sequences must be included in the sequence listing as:

LEGNEQFINAAKIIRHPQYDRKTLNNDIMLIK (SEQ ID NO: 832)
LEGNEQFINAAKIIRHPQYDRKTVNNDIMLIK (SEQ ID NO: 842)
LEGTEQFINAAKIIRHPDYDRKTLNNDILLIK (SEQ ID NO: 854)
LEGTEQFINAAKIIRHPNYNRITLDNDILLIK (SEQ ID NO: 865)
LEGNEQFINAAKIIRHPKYNRITLNNDIMLIK (SEQ ID NO: 873)
LEGNEQFINATKIIRHPKYNGNTLNNDIMLIK (SEQ ID NO: 893)

CAUTION: The preferred representation of the sequence indicated above is directed to the provision of a sequence listing on the filing date of a patent application. The same representation may not be applicable to a sequence listing provided subsequent to the filing date of a patent application, since consideration must be given to w hether the information provided could be considered by an IPO to add subject matter to the original disclosure.

Relevant ST.26 paragraphs: 7(b), 26, 27, 93, and 97

Paragraph 94 – Variant sequence disclosed as a single sequence with enumerated alternative residues

Example 94-1: Representation of single sequence with enumerated alternative amino acids

A patent application claims a peptide of the sequence:

(i) Gly-Gly-Gly-[Leu or lle]-Ala-Thr-[Ser or Thr]

Question 1: Does ST.26 require inclusion of the sequence(s)?

YES

The sequence provides four specifically defined amino acids and ST.26 paragraph 7(b) requires inclusion of the sequence in a sequence listing.

Question 3: How should the sequence(s) be represented in the sequence listing?

Table 3 of Annex I, Section 3 defines the ambiguity symbol "J" as isoleucine or leucine. Therefore, the preferred representation of the sequence is:

GGGJATX (SEQ ID NO: 643)

w hich requires a further description in a feature table using the feature key "VARIANT" and the qualifier "noteNOTE" to indicate that the "X" is serine or threonine.

Alternatively, the sequence may be represented, for example, as:

GGGLATS (SEQ ID NO: 654)

w hich requires a further description in a feature table using the feature key "VARIANT" and the qualifier "note NOTE" to indicate that L can be replaced by I, and S can be replaced by T.

CAUTION: The preferred representation of the sequence indicated above is directed to the provision of a sequence listing on the filing date of a patent application. The same representation may not be applicable to a sequence listing provided subsequent to the filing date of a patent application, since consideration must be given to w hether the information provided could be considered by an IPO to add subject matter to the original disclosure.

Relevant ST.26 paragraph(s): 7(b), 8, 26, 27, 94, and 97

Paragraph 95(a) – A variant sequence disclosed only by reference to a primary sequence with multiple independent variations

Example 95(a)-1: Representation of a variant sequence by annotation of the primary sequence

An application contains the following disclosure:

"Peptide fragment 1 is Gly-Leu-Pro-Xaa-Arg-lle-Cys wherein Xaa can be any amino acid....

In another embodiment, peptide fragment 1 is Gly-Leu-Pro-Xaa-Arg-Ile-Cys wherein Xaa can be Val, Thr, or Asp....

In another embodiment, peptide fragment 1 is Gly-Leu-Pro-Xaa-Arg-lle-Cys wherein Xaa can be Val."

Question 1: Does ST.26 require inclusion of the sequence(s)?

YES

"Peptide fragment 1" in each of the three disclosed embodiments provides at least six specifically defined amino acids; therefore, the sequence must be included in a sequence listing as required by ST.26 paragraph 7(b).

Question 3: How should the sequence(s) be represented in the sequence listing?

In this example, the enumerated sequence of "Peptide fragment 1" is disclosed three times, as three different embodiments, each with an alternative description of Xaa. In this example, "X" is the most restrictive ambiguity symbol for the Xaa position.

ST.26 requires inclusion of the disclosed enumerated sequence only once. In the most encompassing of the three embodiments, Xaa is any amino acid (see Introduction to this document). Therefore, the sequence that must be included in the sequence listing is:

GLPXRIC (SEQ ID NO: 665)

According to paragraph 27, "X" will be construed as any one of "A", "R", "N", "D", "C", "Q", "E", "G", "H", "I", "L", "K", "M", "F", "P", "O", "S", "U", "T", "W", "Y", or "V", except where it is used with a further description in the feature table. Since "X" in SEQ ID NO: 66 represents "any amino acid", it must be annotated with the feature key VARIANT and a note qualifier with the value, "X can be any amino acid". Therefore, if "X" is intended to represent "any amino acid", then it should be annotated with the feature key VARIANT and a NOTE qualifier with the value, "X can be any amino acid".

Where practicable, each "X" should be annotated individually. How ever, a region of contiguous "X" residues, or a multitude of "X" residues dispersed throughout the sequence, may be jointly described with the feature key VARIANT using the syntax "x..y" as the location descriptor, where x and y are the positions of the first and last "X" residues, and a note NOTE qualifier with the value, "X can be any amino acid".

Inclusion of any additional sequences essential to the disclosure or claims of the invention is strongly encouraged, as discussed in the introduction to this document.

For the above example, it is strongly encouraged that the following additional three sequences are included in the sequence listing, each with their own sequence identification number:

GLPVRIC (SEQ ID NO: 676)

GLPTRIC (SEQ ID NO: 687)

GLPDRIC (SEQ ID NO: 698)

CAUTION: The preferred representation of the sequence indicated above is directed to the provision of a sequence listing on the filing date of a patent application. The same representation may not be applicable to a sequence listing provided subsequent to the filing date of a patent application, since consideration must be given to w hether the information provided could be considered by an IPO to add subject matter to the original disclosure.

Relevant ST.26 paragraph(s): 7(b), 26, 27, and 95(a)

Paragraph 95(b) – A variant sequence disclosed only by reference to a primary sequence with multiple interdependent variations

Example 95(b)-1: Representation of individual variant sequences with multiple interdependent variations

A patent application describes the following consensus sequence:

cgaatgn1cccactacgaatgn2cacgaatgn3cccaca

wherein n_1 , n_2 , and n_3 can be a, t, g, or c.

Several variant sequences are disclosed as follows:

if n₁ is a, then n2 and n3 are t, g, or c;

if n_1 is t, then n_2 and n_3 are a, q, or c;

if n₁ is g, then n2 and n3 are t, a, or c;

if n₁ is c, then n2 and n3 are t, g, or a.

Question 1: Does ST.26 require inclusion of the sequence(s)?

YES

The sequence has more than ten enumerated and "specifically defined" nucleotides and is required by ST.26 paragraph 7(a) to be included in a sequence listing.

Question 3: How should the sequence(s) be represented in the sequence listing?

The enumerated sequence contains more than ten specifically defined nucleotides and three "n" residues. ST.26 requires inclusion of the disclosed enumerated sequence and where an ambiguity symbol is appropriate, the most restrictive symbol should be used. In this example, n_1 , n_2 , and n_3 can be a, t, g, or c, so "n" is the most restrictive ambiguity symbol. Therefore, the sequence that must be included in the sequence listing is:

cgaatgncccactacgaatgncacgaatgncccaca (SEQ ID NO: 7069)

ST.26 paragraph 15 states that "the symbol "n" will be construed as any one of "a", "c", "g", or "t/u" except where it is used with a further description in the feature table. Since the value of every "n" residue in this sequence is equivalent to the default "a", "c", "g", or "t", no further annotation is required.

The enumerated sequence contains variations at three distinct locations and the occurrence of the variations is interdependent. Inclusion of additional sequences which represent additional embodiments that are a key part of the invention is **strongly** encouraged, as discussed in the introduction to this document. Therefore, according to ST.26 paragraph 95(b), the additional embodiments should be included in a sequence listing as four separate sequences, each with its own sequence identification number:

cgaatgacccactacgaatgbcacgaatgbcccaca (SEQ ID NO: 710)

cgaatgtcccactacgaatgvcacgaatgvcccaca (SEQ ID NO: 724)

cgaatggcccactacgaatghcacgaatghcccaca (SEQ ID NO: 7322)

cgaatgcccactacgaatgdcacgaatgdcccaca (SEQ ID NO: 743)

(Note that b = t, g, or c; v = a, g, or c; h = t, a, or c; and d = t, g, or a; see Annex I, Section 1, Table 1)

According to ST.26 paragraph 15, the most restrictive symbol must be used to represent variable positions. Consequently, n2 and n3 must not be represented by "n" in the sequence.

CAUTION: The preferred representation of the sequence indicated above is directed to the provision of a sequence listing on the filing date of a patent application. The same representation may not be applicable to a sequence listing provided subsequent to the filing date of a patent application, since consideration must be given to w hether the information provided could be considered by an IPO to add subject matter to the original disclosure.

Relevant ST.26 paragraphs: 7(a), 15, and 95(b)

APPENDIX

GUIDANCE DOCUMENT SEQUENCES IN XML

The Appendix is available at: https://www.wipo.int/edocs/mdocs/cws/en/cws_9/cws_9_12-relatedannex_iii.xml

[Annex VII to ST.26 follows]

ANNEX VII

RECOMMENDATION FOR THE TRANSFORMATION OF A SEQUENCE LISTING FROM ST.25 TO ST.26: POTENTIAL ADDED OR DELETED SUBJECT MATTER

Version 1.54

Proposal presented by the Sequence Listings Task Force for consideration and approval at CWS/9Revision approved by the Committee on WIPO Standards (CWS) at its eighth session on December 4, 2020

Introduction

The requirements for the presentation of nucleotide and amino acid sequences differ between WIPO Standards ST.25 and ST.26. Consequently, the question has been raised as to whether Standard ST.26 would require addition or deletion of any subject matter in a sequence listing submitted as part of an international application under Standard ST.26 that may not be supported by an application from which priority is claimed.

Scope of the Document

This document addresses the mandatory requirements of ST.26, and any potential consequences of those requirements. This document does not address every possible scenario; if the means of representation in ST.26, of information contained in an ST.25 sequence listing, is not clear, then the information may alw ays be included in the application description to avoid deleted subject matter.

Recommendations for Potential Added or Deleted Subject Matter

Review of the issues contained in this document demonstrates that transformation from ST.25 to ST.26 by itself should not inherently result in added or deleted subject matter, in particular, where the ST.25 sequence listing was fully compliant with Standard ST.25. However, there are certain scenarios that will require applicant caution. Recommendations have been provided to avoid added or deleted subject matter.

Scenario 1

ST.25 uses numeric identifiers to tag various types of data, e.g., <110> for Applicant Name. ST.26 uses terms in the English language, as element names and attributes, for data tagging.

Recommendation:

The ST.26 terms simply describe the type of data content; therefore, the use of the ST.26 element names and attributes does not constitute added subject matter.

Scenario 2

ST.26 explicitly requires inclusion of: (a) branched sequences; (b) sequences with D-amino acids; (c) nucleotide analogues; and (d) sequences with abasic sites. Under ST.25, the requirement for inclusion or the prohibition of such sequences is not clear.

Recommendation:

The disclosure contained in the application should be sufficient to represent these sequences in an ST.26 sequence listing, when they may not have been included in an ST.25 sequence listing. For certain types of information required by ST.26, care must be taken not to add subject matter beyond that disclosed, e.g., see discussion below (in Scenario 4) on the mol_type qualifier for nucleotide sequences.

Scenario 3

ST.26 excludes sequences with less than 10 specifically defined nucleotides (not including "n") and less than 4 specifically defined amino acids (not including "X").

Recommendation:

The excluded sequences may be included in the application body, where those sequences have not already been included therein.

Scenario 4

ST.26 has the mandatory feature keys – "source" for all nucleotide sequences and "SOURCE source" for all amino acid sequences, each with two mandatory qualifiers. ST.25 has a corresponding feature key for nucleotide sequences (w hich is rarely used) with no corresponding qualifiers and there is no corresponding feature key for amino acid

sequences. Nucleotide sequences

ST.26 – feature key 5.37 source; mandatory qualifiers 6.454 organism and 6.392 mol_type (see ST.26 paragraph 75)

Qualifier	Value					
mol_type	genomic DNA					
	genomic RNA					
	mRNA					
	trna					
	rRNA					
	other DNA (applies to synthetic molecules)					
	other RNA (applies to synthetic molecules)					
	transcribed RNA					
	viral cRNA					
	unassigned DNA (applies w here in vivo molecule is					
	unknow n)					
	unassigned RNA (applies w here in vivo molecule is					
	unknow n)					

Amino acid sequences

ST.26 – feature key 7.30 SOURCEsource; mandatory qualifiers 8.3 ORGANISM organism and 8.1 MOL_TYPE mol_type (see ST.26 paragraph 75)

Qualifier	Value
MOL_TYPEmol type	protein

Recommendation:

The only issue of concern is the controlled vocabulary values associated with the mol_type qualifier for nucleotide sequences. Some of the value choices listed above may not be sufficiently supported in the disclosure. Added subject matter may be avoided, how ever, by use of the most generic value for a particular sequence, e.g., "other DNA" and "other RNA" for a synthetic molecule and "unassigned DNA" and "unassigned RNA" for an *in vivo* molecule.

Scenario 5

Where a sequence includes "Xaa", ST.25 requires that further information concerning that residue be included in field <223>, w hich accompanies fields <221> (feature name) and <222> (feature location). ST.25 does not provide a default value for "Xaa" ("X" in ST.26). How ever, ST.26 does provide such a default value, and therefore, further information is not alw ays required. Two of the most frequently used annotations in peptide sequences is "any amino acid" or "any naturally occurring amino acid" for variable "Xaa" or "X". This language could be interpreted to include amino acids other than those listed in the amino acid tables contained in either ST.25 or ST.26. The ST.26 default value for "X" with no further annotation, is any of the 22 individual amino acids listed in Annex I (see Section 3, Table 3). This ST.26 default value may itself constitute added or deleted subject matter, and therefore, adversely affect the scope of a patent application when transitioning from ST.25 to ST.26.

Recommendations:

- (a) Where the ST.25 sequence listing includes a <221> feature name, <222> feature location corresponding to the Xaa, and <223> further information on Xaa, and the <221> feature name is also an appropriate ST.26 feature key, e.g., SITE, VARIANT, or UNSURE, then the ST.26 feature key should be used. Furthermore, to avoid potential deleted subject matter, the information in field <223> must be included in an accompanying qualifier "note NOTE".
- (b) Where the ST.25 sequence listing includes a <221> feature name, <222> feature location corresponding to the Xaa, and <223> further information on Xaa, and the <221> feature name is not an ST.26 feature key, then ST.26 feature keys SITE or REGION, as appropriate, should be used. Furthermore, to avoid potential deleted subject matter, the information in field <223>, as well as the inappropriate <221> feature name, must be included in an accompanying qualifier "noteNOTE". For example, an ST.25 listing used a feature name that is not in ST.25 or ST.26, <221> Variable, together with further information <223> Xaa is any amino acid. In this example, the value of the ST.26 qualifier noteNOTE would be "Variable Xaa is any amino acid".
- (c) Where the ST.25 sequence listing provides no <221>, <222>, or <223> field corresponding to the Xaa or w here fields <221> and <222> corresponding to the Xaa are included, but no information is included in a corresponding <223> field (neither scenario is compliant w ith ST.25, but has occurred nonetheless), any information contained in the application body to describe "Xaa" should be included in the ST.26 qualifier "noteNOTE" together w ith an appropriate feature key, e.g., SITE, REGION, or UNSURE, and location.

Scenario 6

In ST.25, uracil is represented in the sequence by "u" and thymine is represented by "t". In ST.26, uracil and thymine are both represented in the sequence by "t" and w ithout further annotation; "t" represents uracil in RNA and thymine in DNA.

Recommendations:

- (a) Where a DNA sequence contains uracil, ST.26 considers it to be a modified nucleotide, and requires that uracil must be represented as a "t" and be further described using the feature key "modified_base", the qualifier "mod_base" with "OTHER" as the qualifier value and the qualifier "note" with "uracil" as the qualifier value. This ST.26 annotation is not considered added subject matter where the ST.25 DNA sequence contained a "u".
- (b) Where an RNA sequence contains thymine, ST.26 considers it to be a modified nucleotide, and requires that thymine must be represented as a "t" and be further described using the feature key "modified_base", the qualifier "mod_base" with "OTHER" as the qualifier value and the qualifier "note" with "thymine" as the qualifier value. This ST.26 annotation is not considered added subject matter where the ST.25 RNA sequence contained a "t".

Scenario 7

In both ST.25 and ST.26, modified nucleotides or amino acids must have a further description. In ST.26, the identity of a modified nucleotide may be indicated using an abbreviation from Annex I, Section 2, Table 2, where applicable. Otherwise, the complete unabbreviated name of the modified nucleotide must be indicated. Similarly, the identity of a modified amino acid may be indicated using an abbreviation from Annex I, Section 4, Table 4, where applicable. Otherwise, the complete unabbreviated name of the modified amino acid must be indicated. In contrast, if a modified residue is not contained in an ST.25 table, use of the complete, unabbreviated name is not required, and not infrequently, an abbreviation is used instead.

Recommendations:

- (a) Where only an abbreviated name, w hich is not in Annex I, Section 2, Table 2 or Section 4, Table 4, w as used both in the application and in an ST.25 sequence listing for either a modified nucleotide or a modified amino acid, and the abbreviated name is known in the art to reference only one specific modified nucleotide or modified amino acid, then use of the full, unabbreviated name w ould not itself constitute added subject matter.
- (b) Where only an abbreviated name, w hich is not in Annex I, Section 2, Table 2 or Section 4, Table 4, w as used both in the application and in an ST.25 sequence listing for either a modified nucleotide or a modified amino acid (and the application contains no chemical structure), and the abbreviated name is not know n in the art to reference one specific modified nucleotide or modified amino acid, i.e., the abbreviation is either not know n at all in the art, or could possibly represent multiple different modified nucleotides or modified amino acids, then compliance w ith ST.26, w ithout introduction of added subject matter, is not possible in this situation. Of course in this case, the priority application and sequence listing are themselves vague. To avoid potential deleted subject matter, the abbreviated name from the ST.25 sequence listing should be placed in an ST.26 "note" or "NOTE" qualifier in addition to the value of the complete unabbreviated name of the modified nucleotide or modified amino acid. The complete unabbreviated name of the modified nucleotide or modified amino acid required in an ST.26 sequence listing will not be afforded priority to the earlier application. Care should be taken to draft the original (ST.25) sequence listing and application disclosure to include the unabbreviated name to avoid future issues.

Scenario 8

ST.25 contains a number of feature keys that are not contained in ST.26. Therefore, applicants must take care to capture the information contained in those ST.25 feature keys in a manner compliant with ST.26 without the introduction of added or deleted subject matter.

Recommendations:

The following table provides guidance as to the manner in which the information contained in a former ST.25 feature key may be included in compliance with ST.26 without the introduction of added or deleted subject matter. Numbers 1-23 are feature keys related to nucleotide sequences and numbers 24–43 are feature keys related to amino acid sequences.

No.	ST.25 Feature key	ST.26 equivalent						
	<221>	Feature key	Qualifier	Qualifier value				
1	allele	misc_feature	allele	<223> value				
2	attenuator	regulatory¹	regulatory_class1	"attenuator"				
			note (if <223> present)	<223> value				
3	CAAT_signal	regulatory '	regulatory_class'	"CAAT_signal"				
			note (if <223> present)	<223> value				
4	conflict	misc_feature	note	"conflict" and <223> value				
5	enhancer	regulatory ¹	regulatory_class1	"enhancer"				
			note (if <223> present)	<223> value				
6	GC_signal	regulatory	regulatory_class ¹	"GC_signal"				
•		. og alatol y	note (if <223> present)	<223> value				
7	LTR	mobile_element ¹	rpt_type ¹	"long_terminal_repeat"				
•			note (if <223> present)	<223> value				
8	misc_signal	regulatory ¹	regulatory_class ¹	"other"				
	1 2		note (if <223> present)	<223> value				
9	mutation	variation	note (n <220> present)	"mutation" and <223> value				
				"old sequence" and <223> value				
10	old_sequence	misc_feature	note regulatory_class¹					
11	polyA_signal	regulatory ¹		"polyA_signal_sequence"				
10	promotor	rogulatoru/	note (if <223> present)	<223> value				
12	promoter	regulatory ¹	regulatory_class ¹	"promoter" <223> value				
12	RBS	regulatory ¹	note (if <223> present)					
13	RBS	regulatory	regulatory_class¹ note (if <223> present)	"ribosome_binding_site" <223> value				
			note (II <223> present)	<223> value				
14	repeat_unit (a) w hen repeat_region not used	misc_feature	note	"repeat_unit" and <223> value				
	repeat_unit (b) w hen repeat_region used	repeat_region	rpt_unit_range	1 st residuelast residue				
			note (if <223> present)	<223> value				
15	satellite	repeat_region	satellite	"satellite" (or "microsatellite" or				
				"minisatellite" – if supported)				
			note (if <223> present)	<223> value				
16	scRNA	ncRNA1	ncRNA_class ¹	"scRNA"				
			note (if <223> present)	<223> value				
17	snRNA	ncRNA '	ncRNA_class'	"snRNA"				
			note (if <223> present)	<223> value				
18	TATA_signal	regulatory ¹	regulatory_class ¹	"TATA box"				
		• •	note (if <223> present)	<223> value				
19	terminator	regulatory ¹	regulatory_class ¹	"terminator"				
			note (if <223> present)	<223> value				
20	3'clip	misc_feature	note	"3'clip" and <223> value				
21	5'clip	misc_feature	note	"5'clip" and <223> value				
22	-10_signal	regulatory ¹	regulatory_class ¹	"minus_10_signal"				
			note (if <223> present)	<223> value				
23	-35_signal	regulatory ¹	regulatory_class ¹	"minus_35_signal"				
23	-33_8igi iai	1 egulator y	note (if <223> present)					
			110te (11 <223> present)	<223> value				

 $^{^1}$ ST.26 may require that a specific ST.25 feature, e.g., TATA_signal, be replaced by a broader feature key/qualifier/value, e.g., regulatory/regulatory_class/TATA_box. In such a case, the narrower ST.25 feature will be afforded priority to the earlier ap plication. However, the full breadth of the broader ST.26 feature key/qualifier, e.g., regulatory/regulatory_class, will not be afforded priority to the earlier application.

No.	ST.25 Feature key	ST.26 equivalent						
	<221>	Feature key	Qualifie	er Qualifier value				
24	NON_CONS	w hich is prohibited in each region of specil must be included in t sequence identificati	n both ST.25 (paragraph 22) fically defined residues that is he sequence listing as a seption number. To avoid added/	per of residues in a single sequence, and ST.26 (paragraph 37). Consequently, sencompassed by ST.26 paragraph 7 parate sequence and assigned its ow now /deleted subject matter, each such part of a larger sequence that contains an				
		REGION Description - as to w	noteNOTE here and to w hat the sequen	Description nce is linked, e.g., this residue is linked N-				
		terminally to a peptid	le having an N-terminal Gly-0	Gly and a gap of undefined length.				
25	SIMILAR	REGION	note NOTE	"SIMILAR" and <223> value if present				
26	THIOETH	Comment		"THIOETH" and <223> value if present .26 Annex I, CROSSLNK Feature Key				
27	THIOLEST	CROSSLNK	note NOTE	"THIOLEST" and <223> value if present				
		For further location in Feature Key Comme	nformation guidance, see ST. nt	.26 Annex I, CROSSLNK				
28	VARSPLIC	Discussed in a Scen	ario 13 below					
29	ACETYLATION	MOD_RES	note NOTE	"ACETYLATION" and <223> value if present				
			<u>note</u> NOTE	Information required by ST.26 Annex I MOD_RES Feature Key Comment, if possible (w ithout added subject matter)				
30	AMIDATION	MOD_RES	note:NOTE note:NOTE	"AMIDATION" and <223> value if present Information required by ST.26 Annex I MOD_RES Feature Key Comment, if				
31	BLOCKED	MOD_RES	noteNOTE noteNOTE	possible (w ithout added subject matter) "BLOCKED" and <223> value if present Information required by ST.26 Annex I MOD_RES Feature Key Comment, if possible (w ithout added subject matter)				
32	FORMYLATION	MOD_RES	noteNOTE	"FORMY LATION" and <223> value if present Information required by ST.26 Annex I MOD_RES Feature Key Comment, if				
33	GAMMA- CARBOXYGLUTAMIC ACID HYDROXYLATION	MOD_RES	note:NOTE	possible (w ithout added subject matter) "GAMMA-CARBOXYLGLUTAMIC ACID HYDROXYLATION" and <223> value if present Information required by ST.26 Annex I MOD_RES Feature Key Comment, if				
34	METHYLATION	MOD_RES	noteNOTE	possible (w ithout added subject matter) "METHYLATION" and <223> value if present Information required by ST.26 Annex I				
35	PHOSPHORYLATION	MOD_RES	note <mark>NOTE</mark>	MOD_RES Feature Key Comment, if possible (w ithout added subject matter) "PHOSPHORYLATION" and <223>				
			note:NOTE	value if present Information required by ST.26 Annex I MOD_RES Feature Key Comment, if possible (w ithout added subject matter)				
36	PYRROLIDONE CARBOXYLIC ACID	MOD_RES	noteNOTE	"PYRROLIDONE CARBOXYLIC ACID" and <223> value if present				
			noteNOTE	Information required by ST.26 Annex I MOD_RES Feature Key Comment, if possible (w ithout added subject matter)				

No.	ST.25 Feature key	ST.26 equivalent						
	<221>	Feature key	Qualifier	Qualifier value				
37	SULFATATION	MOD_RES	noteNOTE	"SULFATATION" and <223> value if				
				present				
			<u>note</u> NOTE	Information required by ST.26 Annex I				
				MOD_RES Feature Key Comment, if				
- 00	A A / DIOTA TE	LIDID	, NOTE	possible (w ithout added subject matter)				
38	MYRISTATE	LIPID	note NOTE	"MYRISTATE" and <223> value if				
			TOTAL NOTE	present				
			note NOTE	Information required by ST.26 Annex I				
				LIPID Feature Key Comment, if possible (w ithout added subject matter)				
39	PALMITATE	LIPID	noteNOTE	"PALMITATE" and <223> value if				
00	TALIVIIIA IL		HOTE TO TE	present				
			note!NO!!=	Information required by ST.26 Annex I				
				LIPID Feature Key Comment, if				
				possible (w ithout added subject matter)				
40	FARNESYL	LIPID	noteNOTE	"FARNESYL" and <223> value if				
				present				
			note NOTE	Information required by ST.26 Annex I				
				LIPID Feature Key Comment, if				
				possible (w ithout added subject matter)				
41	GERANYL-GERANYL	LIPID	note NOTE	"GERANYL-GERANYL" and <223>				
			1 NOTE	value if present				
			note NOTE	Information required by ST.26 Annex I				
				LIPID Feature Key Comment, if possible (w ithout added subject matter)				
42	GPI-ANCHOR	LIPID	noteNOTE	"GPI-ANCHOR" and <223> value if				
42	GEFANCHOR	LIFID	HOLENOTE	present				
			noteNOTE	Information required by ST.26 Annex I				
			HOTE.	LIPID Feature Key Comment, if				
				possible (w ithout added subject matter)				
43	N-ACYL	LIPID	noteNOTE	"N-ACYL DIGLY CERIDE" and <223>				
	DIGLYCERIDE			value if present				
			note NOTE	Information required by ST.26 Annex I				
				LIPID Feature Key Comment, if				
				possible (w ithout added subject matter)				

Scenario 9

Certain feature keys present in both ST.25 and in ST.26, both for nucleotide sequences and amino acid sequences, have mandatory qualifiers in ST.26, as indicated below . The nucleotide sequence feature key "modified_base" is also present in both ST.25 and ST.26; how ever, Scenario 7 contains appropriate recommendations. ST.25 did not have any qualifiers, but did have a <223> free text field. When the information contained in an ST.25 <223> field is appropriate as the value for the ST.26 mandatory qualifier, then the information should be included as such. When an ST.25 <223> field has either not been provided or contains information that is not appropriate as the value for the ST.26 mandatory qualifier, then applicants must take care to capture the information contained in the ST.25 feature key/<223> field in a manner compliant with ST.26 without the introduction of added or deleted subject matter.

Nucle otide sequences²

Feature Key	Mandatory Qualifier
5.12 - misc_binding	6.3 - bound_moiety
5.30 - protein_bind	6.3 - bound_moiety

Recommendations:

- (a) If the ST.25 <223> field is absent or inappropriate, and the application description disclosed the name of the molecule/complex that may bind to the feature location of the nucleic acid, then that name should be included in the qualifier "bound moiety".
 - (i) Any information contained in the ST.25 <223> field that is inappropriate for inclusion in the qualifier "bound moiety" should be inserted into an appropriate optional qualifier of the feature key, e.g., "note".
- (b) If the ST.25 <223> field is absent or inappropriate, and the application description did not disclose the name of the molecule/complex that may bind to the feature location of the nucleic acid, then the ST.26 feature key "misc_feature" should be used instead of misc_binding or protein_bind, with the qualifier "note".
 - (i) If the ST.25 <223> field w as absent, then the value of the qualifier "note" should be the name of the ST.25 feature key;
 - (ii) If the ST.25 <223> field contained inappropriate information, then the value of the qualifier "note" should be the name of the ST.25 feature key and the information from the <223> field.

Amino acid sequences3

Feature Key	Mandatory Qualifier
7.2 – BINDING	8.2 – note NOTE
7.4 – CARBOHYD	8.2 – note NOTE
7.10 – DISULFID	8.2 – note NOTE
7.11 – DNA_BIND	8.2 – note NOTE
7.12 – DOMAIN	8.2 – <u>note</u> NOTE
7.16 – LIPID	8.2 – <u>note</u> NOTE
7.17 – METAL	8.2 – note
7.18 – MOD_RES	8.2 – <u>note NOTE</u>
7.23 – NP_BIND	8.2 – note
7.29 – SITE	8.2 – note
7.39 – ZN_FING	8.2 – noteNOTE

Recommendations:

- (a) If the ST.25 <223> field is absent or inappropriate, and the application description disclosed the specific information required in the mandatory qualifier, then that information should be included in the mandatory qualifier "noteNOTE".
 - (i) Any information contained in the ST.25 <223> field that is inappropriate for inclusion in the mandatory qualifier "note NOTE" (see feature key definition and comment) should be inserted into a second qualifier "note NOTE".
- (b) If the ST.25 <223> field is absent or inappropriate, and the application description did not disclose the specific information required in the mandatory qualifier, then the ST.26 feature key "SITE" (for one amino acid) or "REGION" (for a range of amino acids) should be used instead, with the qualifier "note NOTE".
 - (i) If the ST.25 <223> field is absent, then the value of the qualifier "noteNOTE" should be the name of the ST.25 feature key;
 - (ii) If the ST.25 <223> field contained inappropriate information, then the value of the qualifier "note NOTE" should be the name of the ST.25 feature key and the information from the <223> field.

Scenario 10

Each specific feature key in ST.25 has a <222> field to indicate a feature location; how ever, ST.25 does not require an indication of the location for most features and the format of the location information is not standardized. Furthermore, ST.25 does not have location operators, e.g., "join". ST.26 has standardized location descriptors and operators and each feature must contain at least one location descriptor. (CDS features are a special case and are discussed below in Scenario 11).

Recommendations:

(a) If the ST.25 sequence listing had a <222> field, direct importation or importation into ST.26 format should not raise any added subject matter consideration;

³ The numeric references in the table below refer to the Feature key and Qualifier numbers of ST.26, Annex I Controlled Vocabulary.

- (b) If the ST.25 sequence listing did not have a <222> field, but location information was contained in the application description, then direct importation or importation into ST.26 format should not raise any added subject matter consideration:
- (c) If neither the ST.25 sequence listing, nor the application description contained location information, then presumably, the feature applies to the entire sequence. (Indicating a location that is less than the entire sequence without support in the application description would likely constitute added/deleted subject matter.) Care should be taken to draft the original (ST.25) sequence listing and application disclosure to include location information to the extent possible to avoid future issues.

Scenario 11

In ST.25, a coding sequence that encoded a single, contiguous polypeptide but that w as interrupted by one or more non-coding sequence(s), e.g., introns, was indicated as multiple separate CDS features, as illustrated below:

```
<220>
<221> CDS
<222> (1)..(571)
<220>
<221> CDS
<221> CDS
<221> CDS
<222> (639)..(859)
```

In contrast, ST.26 has a join location operator that specifies that the polypeptides encoded by the indicated locations are joined and forma single, contiguous polypeptide. (Note: both ST.25 and ST.26 require that the stop codon be included in the CDS feature location.)

Recommendations:

(a) If the ST.25 sequence listing or the application description clearly indicated that the polypeptide sequences encoded by the multiple separate CDS features form a single, contiguous polypeptide, then a coding sequence interrupted by an intron in a single CDS feature must be represented with the join location operator, as illustrated below, such that no added subject matter is introduced:

```
<INSDFeature_key>CDS</INSDFeature_key>
<INSDFeature_location>join(1..571,639..859)</INSDFeature_location>
```

(b) If the ST.25 sequence listing or the application description did not indicate that the polypeptide sequences encoded by the two separate CDS features form a single, contiguous polypeptide, then use of the join location operator would likely constitute added subject matter.

Scenario 12

ST.25 specifies that feature names must be one from Table 5 or 6. How ever, U.S. regulations indicated that these feature names were recommended, but not required. Therefore, a sequence in an ST.25 sequence listing (compliant with U.S. regulations) might have a "custom" feature key name with no corresponding feature key in ST.26. It is also possible that no feature name was provided for the <221> field or the <221> field is absent. These scenarios may be handled in a similar manner.

Recommendation:

The "custom" feature key name from ST.25 may be represented in an ST.26 sequence listing with no added subject matter as follows:

Туре	ST.25 Feature Key <221>	Pote	ntial ST.26 Equ	uivalent
		Feature key	Qualifier	Qualifier value
NA	"Custom" feature key	misc_feature	note	"custom" feature key name and <223> value if present
AA	"Custom" feature key	SITE or REGION	note NOTE	"custom" feature key name and <223> value if present

Scenario 13

ST.25 contains a feature key "VARSPLIC" defined as "description of sequence variants produced by alternative splicing". In ST.26, "VARSPLIC" has been replaced with the broader feature key VAR_SEQ defined as "description of sequence variants produced by alternative splicing, alternative promoter usage, alternative initiation and ribosomal frameshifting". Therefore, the ST.26 sequence listing should not use "VAR_SEQ" as a replacement of "VARSPLIC" without a further explanation.

Recommendation:

In ST.26 the feature "VAR_SEQ" should be used with the qualifier "noteNOTE", whose value should include an explanation of the ST.25 narrower scope, e.g., "sequence variant produced by alternative splicing". Any additional information contained in an accompanying ST.25 <223> field should also be included in the qualifier "noteNOTE".

Scenario 14

If the source of a sequence was artificial, the ST.25 <213> Organism field requires the phrase "Artificial Sequence". In ST.26, the feature key "source" or "SOURCE" requires the qualifier "organism" or "ORGANISM", whose value must be indicated as "synthetic construct", rather than "Artificial Sequence".

Recommendation:

The value for the ST.26 qualifier "organism" or "ORGANISM"—must be indicated as "synthetic construct". To avoid potential deleted subject matter, any explanatory information contained in the required ST.25 <223> field should be included in a qualifier "note" or "NOTE" (of the feature key "source" or "SOURCE").

Scenario 15

If the scientific name of the source organism of a sequence is unknown, the ST.25 <213> Organism field requires the term "Unknown". In ST.26, the feature key "source" or "SOURCE" requires the qualifier "organism" or "ORGANISM", whose value must be indicated as "unidentified", rather than "Unknown".

Recommendation:

The value for the ST.26 qualifier "organism" or "ORGANISM"—must be indicated as "unidentified". To avoid potential deleted subject matter, any explanatory information contained in the required ST.25 <223> field should be included in a qualifier "note" or "NOTE" (of the feature key "source" or "SOURCE").

Scenario 16

ST.25 allows for the enumeration of amino acids to optionally include negative numbers, counting backwards starting with the amino acid next to number 1, for the amino acids preceding the mature protein, for example pre-sequences, prosequences, pre-pro-sequences and signal sequences. ST.26 does not allow for negative numbers in the feature location.

Recommendations:

- (a) If the ST.25 sequence listing had a feature or features represented in a <221> and an accompanying <222> field w hich contained negative and/or positive numbering, e.g., "PROPEP" and/or "CHAIN", then in the ST.26 sequence listing, the appropriate feature key, e.g., "PROPEP" and/or "CHAIN", should be used. A qualifier "noteNOTE" may be used with the information in a <223> field, if any, as the qualifier value;
- (b) If the ST.25 sequence listing did not have a feature or features represented in a <221> and accompanying <222> field, but information w as contained in the application description regarding the negative and/or positive numbering, then in the ST.26 sequence listing, the appropriate feature key, e.g., "PROPEP" and/or "CHAIN", should be used. Otherwise, the feature key "REGION" may be used. A qualifier "note NOTE" may be used with information in the application description, if any, as the qualifier value;
- (c) If neither the ST.25 sequence listing, nor the application description, contains information explaining the negative and/or positive numbering, then to avoid potential deleted subject matter in the ST.26 sequence listing, the "REGION" feature key should be used, where the feature location spans the negatively numbered region of the ST.25 sequence. Also, a qualifier "noteNOTE" should be used to indicate that the amino acid sequence was negatively numbered in the ST.25 sequence listing of the application to which priority is claimed.

Scenario 17

ST.25 provides for publication information in fields <300> to <313>. ST.26 does not provide for inclusion of such information.

Recommendation:

The information contained in ST.25 fields <300> to <313> should be inserted into the accompanying application body, if not already contained therein.

Scenario 18

ST.25 does not provide a standardized way to indicate that a CDS region of a nucleotide sequence was to be translated using a genetic code table other than the standard genetic code table. In contrast, ST.26 has a "transl_table" qualifier that can be used with the "CDS" feature key to indicate that the region is to be translated using an alternative genetic code table. If the "transl table" qualifier is not used, the use of the standard genetic code table is assumed.

Recommendations:

- (a) If the ST.25 sequence listing or the application description clearly indicated that a CDS region is to be translated using an alternative genetic code table, then the "transl_table" qualifier must be used with the appropriate genetic code table number as the qualifier value. Failure to use the "transl_table" qualifier would likely constitute added subject matter, as the default "Standard Code" table would be assumed. Failure to include, in the ST.26 sequence listing, the alternative genetic code table information from the ST.25 sequence listing or from the application description would likely constitute deleted subject matter.
- (b) If the ST.25 sequence listing or the application description did not indicate that a CDS region is to be translated using an alternative genetic code table, then the "transl_table" qualifier should not be used, or should be used only with the qualifier value "1," i.e., the Standard Code table. Use of the "transl_table" qualifier with any qualifier value other than "1" would likely constitute added and deleted subject matter.

Scenario 19

ST.25 does not provide a standardized way to indicate the location of a feature, in particular, one contained in a site or region that extends beyond a specified residue or span of residues, e.g., a CDS region of a nucleotide sequence that extends beyond one or both ends of a disclosed sequence. In contrast, the ST.26 feature location descriptor provides a standardized way to indicate the location of such a site or region by using the "<" or ">" symbols. For example, the "CDS" feature location must include the stop codon, even when the stop codon is not included in the disclosed sequence itself, by indicating the location as e.g., 1..>321.

Recommendations:

- (a) Where the ST.25 sequence listing did not explicitly indicate that the location of a feature extended beyond the sequence, but such a location is either supported by the disclosure or is clear from the sequence itself, e.g., the stop codon of a CDS feature that is not contained in the sequence, then the "<" or ">" symbols may be used in the ST.26 sequence listing w ithout addition of subject matter.
- (b) Where the ST.25 sequence listing did not explicitly indicate that the location of a feature extended beyond the sequence, and such a location is neither supported by the disclosure, nor is clear from the sequence itself, then compliance with ST.26, without introduction of added subject matter, may not be possible in this situation. In this case, the priority application and sequence listing are themselves arguably incomplete. In this situation, the location description of the feature in the ST.26 sequence listing will not be afforded priority to the earlier application. Care should be taken to draft the original (ST.25) sequence listing and application disclosure to include complete feature information.

Scenario 20

ST.25 Appendix I requires that where a nucleotide sequence contains both DNA and RNA fragments, the value in <212> shall be "DNA" and the combined DNA/RNA molecule shall be further described in the <220> to <223> feature section; how ever, the exact nature of the further description is not clear and this requirement is not routinely followed. ST.26, paragraph 55, requires that each

DNA and RNA segment (ST.26 uses "segment" rather than "fragment" for internal consistency) of the combined DNA/RNA molecule must be further described with the feature key "misc_feature", which includes the location of the segment, and the qualifier "note", which indicates whether the segment is DNA or RNA.

Recommendations:

(a) If the ST.25 sequence listing described the DNA and RNA segments in one or more features using <221> misc_feature, appropriate locations in <222>, and indications in <223> as to which segments were DNA or RNA, then incorporating that information into ST.26 format, using a misc_feature for each DNA and RNA segment, should not raise any added subject matter consideration;

- (b) If the ST.25 sequence listing described the DNA and RNA segments in one or more features using a feature key in <221> other than misc_feature, appropriate locations in <222>, and indications in <223> identifying w hich segments are DNA or RNA, then incorporating that information into ST.26 format, using a misc_feature for each DNA and RNA segment and an additional "note" qualifier w ith the original <221> feature key as the value, should not raise any added or deleted subject matter consideration;
- (c) If the ST.25 sequence listing provides the identity (DNA or RNA) and location of each segment in a <223> field that is not associated with a <221> and <222> field, e.g., the explanation for an Artificial Sequence, then incorporating that information into ST.26 format using a misc_feature for each DNA and RNA segment, should not raise any added subject matter consideration;
- (d) If the ST.25 sequence listing described the molecule in a feature using a <221> misc_feature and a <223> noting that the molecule is a combined DNA/RNA molecule, but did not provide location information for each segment, and
 - (i) If the description provided the locations of each DNA and RNA segment, then incorporating that information into ST.26 format using a misc_feature for each DNA and RNA segment, should not raise any added subject matter consideration:
 - (ii) If the description does not contain the location information of each DNA and RNA segment, then compliance with ST.26, without introduction of added subject matter, may not be possible in this situation. In this case, the priority application and sequence listing are themselves arguably incomplete. In this situation, any location descriptions of the features in the ST.26 sequence listing will not be afforded priority to the earlier application. Care should be taken to draft the original (ST.25) sequence listing and application disclosure to include complete feature information.
- (e) If the ST.25 sequence listing described the molecule in a feature using a feature key in <221> other than misc_feature and a <223> noting that the molecule is a combined DNA/RNA molecule, but did not provide location information for each segment, and
 - (i) If the description provided the locations of each DNA and RNA segment, then incorporating that information into ST.26 format using a misc_feature for each DNA and RNA segment and an additional "note" qualifier with the original <221> feature key as the value, should not raise any added or deleted subject matter consideration;
 - (ii) If the description does not contain the location information of each DNA and RNA segment, then compliance with ST.26, without introduction of added subject matter, may not be possible in this situation. In this case, the priority application and sequence listing are themselves arguably incomplete. In this situation, any location descriptions of the features in the ST.26 sequence listing will not be afforded priority to the earlier application. Care should be taken to draft the original (ST.25) sequence listing and application disclosure to include complete feature information.
- (f) If the ST.25 sequence listing noted that the molecule is a combined DNA/RNA molecule in a <223> field, e.g., the explanation for an Artificial Sequence, but did not provide any feature key or location information of each segment, and
 - (i) If the description provided the locations of each DNA and RNA segment, then incorporating that information into ST.26 format using a misc_feature for each DNA and RNA segment, should not raise any added subject matter consideration;
 - (ii) If the description does not contain the location information of each DNA and RNA segment, then compliance with ST.26, without introduction of added subject matter, may not be possible in this situation. In this case, the priority application and sequence listing are themselves arguably incomplete. In this situation, any location descriptions of the features in the ST.26 sequence listing will not be afforded priority to the earlier application. Care should be taken to draft the original (ST.25) sequence listing and application disclosure to include complete feature information.

[End of Annex VII and of Standard]

[Annex II (Annex III of WIPO ST.26) follows]