WIPO REGIONAL FORUM University-Industry Collaboration to Promote Technology Transfer organized by The World Intellectual Property Organization (WIPO) in cooperation with The National Office of Intellectual Property of Vietnam (NOIP) and with the assistance of The Japan Patent Office (JPO)

Theme IV "Cross-Border Collaboration between Universities, Public Research Institutes and Industry"

Topic 8: Opportunities and Challenges for Open Innovation

Hanoi, November 2nd-4th, 2011

Yoshitoshi Tanaka

The Graduate School of Innovation Management

Tokyo Institute of Technology

Tokyo, Japan

<u>Cross-Border Collaboration</u> between Universities, Public Research Institutes and Industry ???

Wao! So Difficult! That's Impossible! Are you Serious?

Survey on Cross-Border Collaboration between University, Public Institutions and Industry From Research by Tokyo Institute of Technology, Yoshitoshi Tanaka 2007

Difficulty for cross border collaboration

Legal Issues

Law & Regulations on Agreement Technology Transfer Guarantee to reach to the technical achievement Obligation to settle patent dispute Prohibit exporting the transferred technology Registration of Licensing Agreement Technology Licensing after termination of licensing agreement Law & Regulations on enterprise business Enterprise Law, Investment Law, Tax Law, Trading Law, Customs Law, Building Construction Law, Unti-monopoly Law, PL Law, Intellectual Property Laws, etc.

Technological and/or Economical Gap

High-Tech & Commodity Tech Market demands-Product Quality and Function Product Dissemination Level Parts Suppliers and Assemblers Environmental Awareness Labor and its Salary Exchange rate of currency, Stock Price Industry's structure

Communication Issues

Cultural Difference Language barrier Sense of Value Different history, idea, industry, life style

Political Issues

Political structure/system/power Democracy or Communism Administrations by Government Center Government & Local Government Government & Enterprises Public Enterprises & Private Enterprises Political Stability Networking International Relations

Social Issues

Population, Birth rate Life Style Product Price and Cost Issues People's idea on the sense of value Fashion & Trend Education

Sharing Objectives

Purpose & Aim of Cross border Collaboration Purpose & Type of Technology Transfer Establish good Partnership Difficult to make Collaboration between university and industry even if in One country, because of Existence of different culture, mission, etc

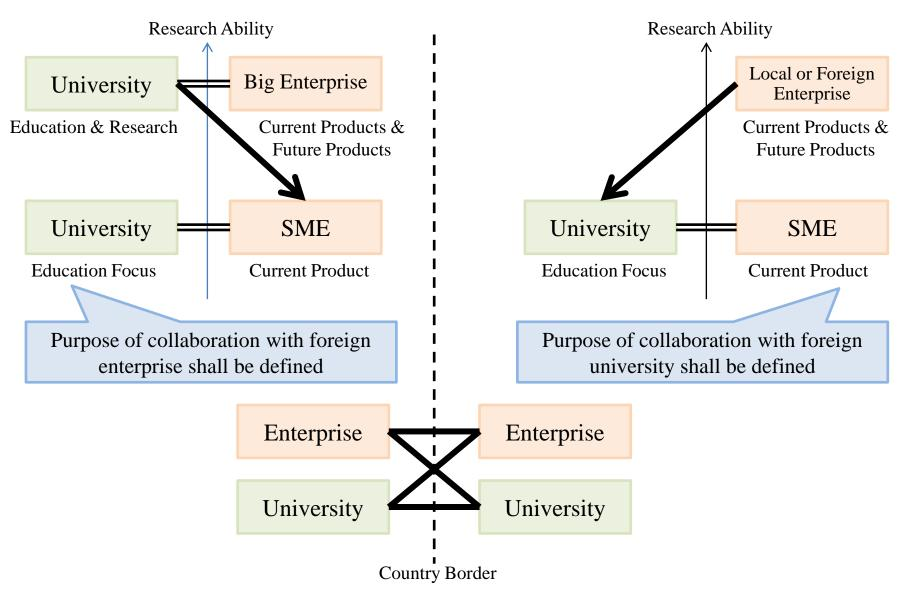
	University	Industry
Mission	Education & Research	Commercialization
Culture	Bottom Up	Top Down
Sense of Value	Systematization of Knowledge	Creating Profit & Growth
Time span	No limitation	Depend on Market
Subject for research	Basic Research	Industrial Research



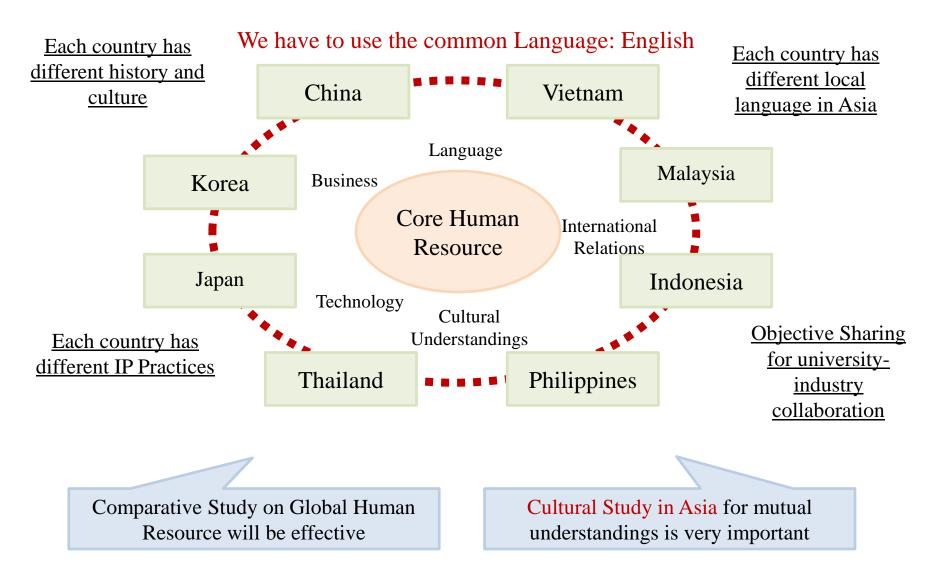
Difficulty of Cross-Border Collaboration

- Competence Balance between University and Industry
- Promotion of International Communication
- Business Launching Decision based on Collaborative Research between university-industry
- Secrecy Management
- Patent Protection in both countries
- International Management Capability
- Cross-Border Collaboration between universities

Competence Balance between University and Industry



Promotion of International Communication



Partnership shall be established based on cultural factors in each country

Power Distance:

The member to whom power is weak anticipates and accepts the state that power is unequally distributed. Cooperation might go well for the university-industry

cooperation even with a strong one side power.

Individualism:

In the individualism society, the relation of the individual is not so strong.

In the collectivism society, the relation of the individual is strong, and the individual is protected as long as it swears faithfulness to the group. In the university-industry cooperation, it is likely to be able to make an effort by aiming at the development of the country toward the same objectives.

	Power Distance	Individualism	Masculinity	Uncertainty Avoidance	Long term orientation							
Malaysia	104	26	50	36	-							
Philippines	94	32	64	44	19							
China	80	20	66	30	118							
Indonesia	78	14	46	48	-							
India	77	48	56	40	61	`						
Singapore	74	20	48	8	48							
Vietnam	70	20	40	30	80							
Thailand	64	20	34	64	56							
S. Korea	60	18	39	85	75							
Japan	54	46	95	92	80							
US	40	91	62	46	29							
Australia	36	90	61	51	31							
Sweden	31	71	5	29	33							
Denmark	18	74	16	23	46							
France	68	71	43	86	39							
Germany	35	67	66	65	31							
Italy	50	76	70	75	34							

Masculinity:

In the masculine society, the man and woman's distinction is clear, the man is self-assertive, and it aims at a material success. The woman is gentler than the man and pays attention to the quality of living.

In the feminism society, male and female roles come in succession on the social life. The man and the woman pay attention to the quality of living in modesty. A modest, sincere university-industry cooperation might be able to be promoted.

Uncertainty Avoidance:

The uncertainty avoidance is that the member feels the threat with an uncertain situation. This feelings appear to the desire assumed to want to provide a codified rule and a custom rule, in order to improve the predictability. In the university-industry cooperation, the advance preparation to improve the predictability might be necessary.

Long Term Orientation:

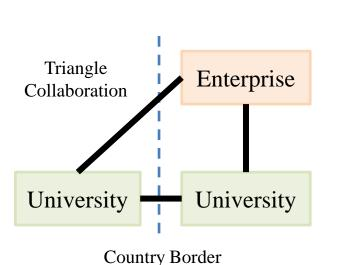
In the country characterized in a long-term intention, people tend to keep durability, endurance, the sense of observance related to the rank, saving, sense of shame, future reward, etc. It is likely to be able to establish a longterm university-industry cooperation.

There is no rules and regulations, university-industry collaboration shall be planned and structured by you in each country, targeting growth as important tools.

Business Launching Decision based on Collaborative Research between universities

Academic Cooperation Agreements of Tokyo Institute of Technology

Country	Name of University (example)	No of university
China	Tsinghua University, Beijing Institute of Technology, etc	12
India	Indian Institute of Technology, VIT University	2
Indonesia	University of Indonesia, Bandung Institute of Technology, etc	3
Korea	KAIST, KIST, Seoul National University, etc	10
Mongolia	National University of Mongolia, Mongolian University of S&T	2
Philippines	University of the Phlippines, De La Salle University	2
Singapore	National University of Singapore, Nanyang Technological University	2
Taiwan	National Tsinghua University, National Taiwan University	5
Thailand	Chulalongkorn University, KMUTT, KMITL, etc	8
Vietnam	Hanoi University of Science and Technology, etc	2



Let's start from collaborative research between universities!

Country Border

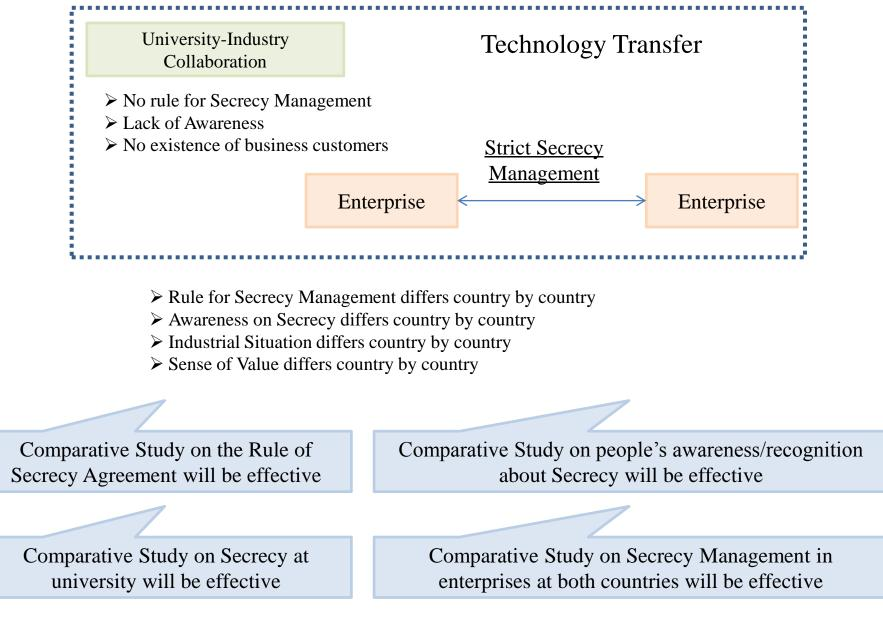
University

University

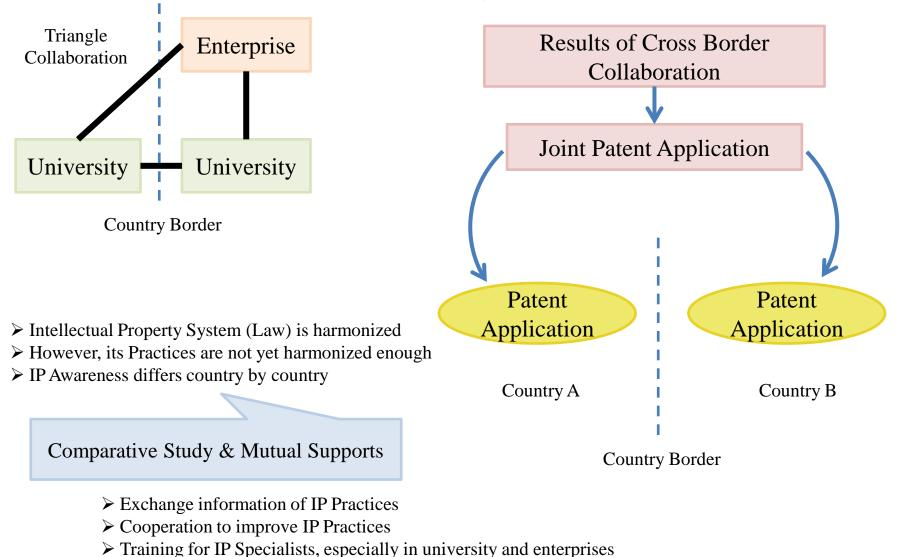
Involvement of Enterprise/Management's Decision

- Technical Evaluation
- Commercial Evaluation
- Staffing Qualified people
- > Marketing
- Human Networking
- Business Incubater
- Management



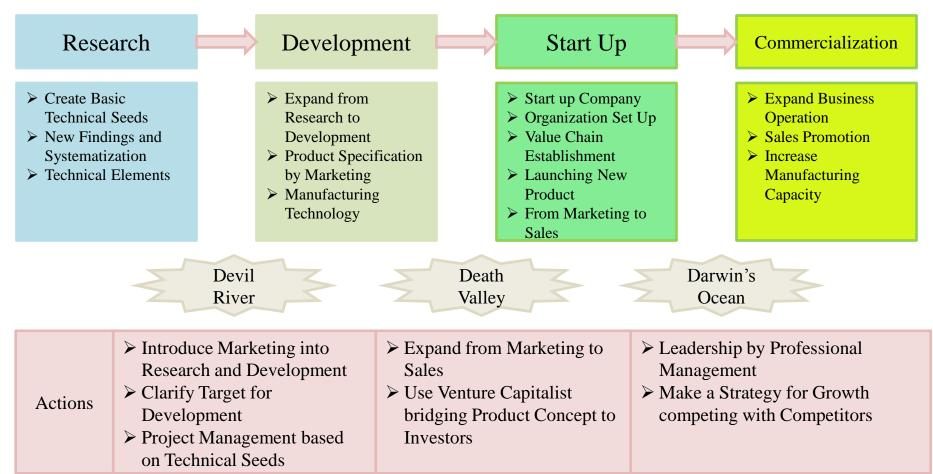


Patent Protection beyond countries

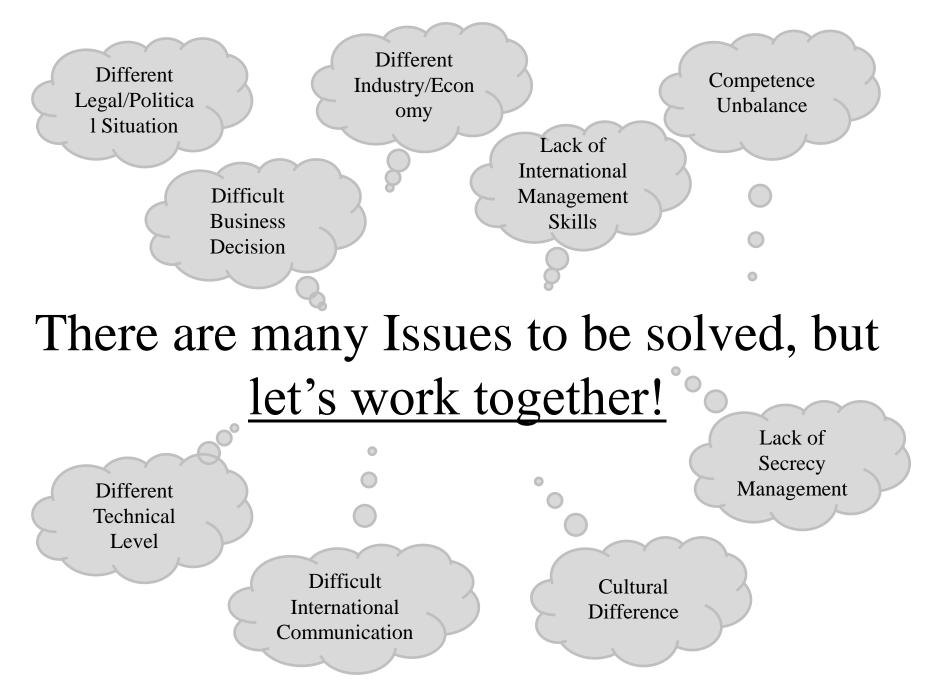


- > Utilization of PPH system
- Promotion of IP Awareness

International Management Capability



International Management Team from all collaborative countries has to work together to realize Cross Border Collaboration

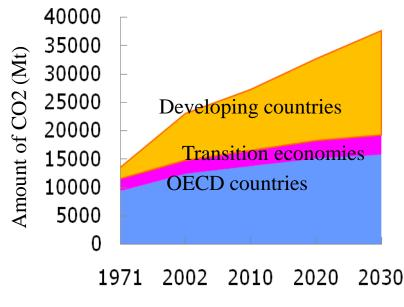


Research Example of Technology Transfer of Clean Technology

Can the conscious of technical characteristics overcome with harvesting local capability? -International technology transfer of clean technologies focusing on technical characteristics-

Background (1) Climate change and North-South technology transfer

- Climate change has been a global issue.
- Especially, the big increase in energy consumption in developing countries will be a big concern.



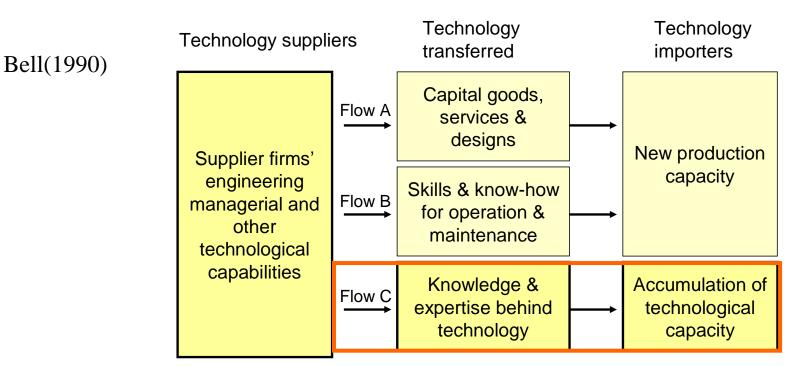
⁽IEA World Energy Outlook 2004)

"In order to enhance the development and transfer of technology, we decide to establish a technology mechanism to accelerate technology development and transfer.

2009.12 Copenhagen Accord (COP15)

Background (2) What is technology transfer?

"Technology" that transferred are consists of both hard(physical) and soft(knowledge and process) components.



3 flows identified within the process of transferring technology

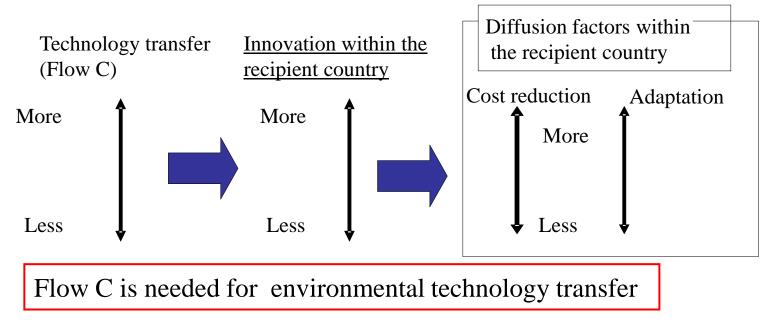
Flow C contributes to the receiver's improvement of technological capacity, which leads to their own innovation.

Background (3)

Technology transfer from the importers' perspective

- The aim of the transfer can be either production for exporting to the other countries and/or diffusion of the technology within the local market
- Diffusion of technology in the local market is critical for the reduction of green house gases. Hence technology transfer must aim to diffuse the technology within the local market.

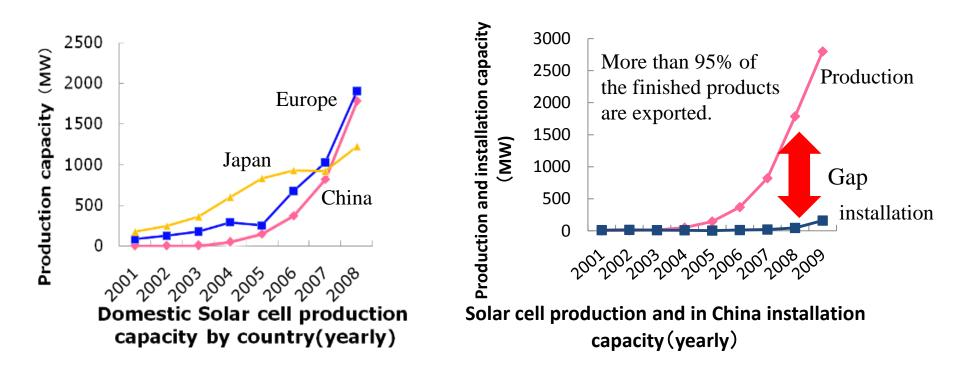
Flow of environmental technology transfer on the receivers' end (Findings from the existing literature) Ueno(2009), SPU and TERI (2009), Oakwell (2010)



Technology transfer case I. -Domestic production & diffusion

CASE 1. Solar Photovoltaic Technology transfer

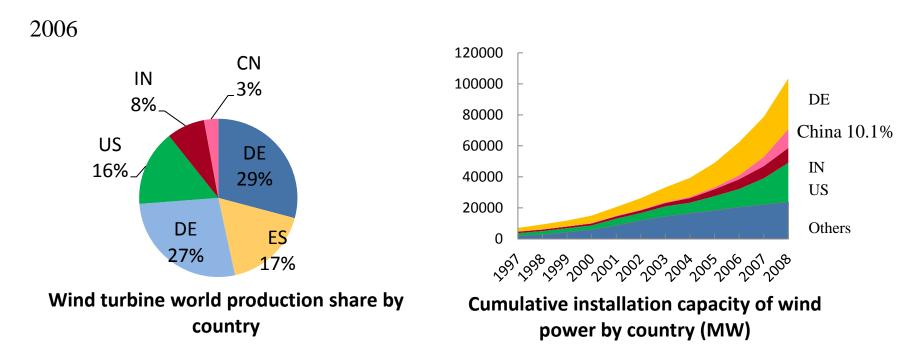
China's domestic production capacity increased, but not the domestic installation capacity. Thus technology transfer does not contribute to China's greenhouse gas mitigation.



Technology transfer case II. -Domestic production & diffusion

CASE 2. Wind power technology transfer

Not only production capacity, but domestic installation capacity also increased.



Chinese companies gained license of each component from different developed countries' companies, and this caused Chinese growth of technical capability.

Background Overview

Problem : Increasing green house gas emission in the developing countries Solution: Transfer cutting-edge technologies to developing countries to effectively reduce green house gas emission

Enabling domestic production in developing nations is not enough: Diffusion of technology in their local market is critical

Environment conducive to developing nation's own R&D and cost reduction is needed for domestic installation.

=Knowledge behind the technology also needs to be transferred (Technology transfer involving Flow C) Support this kind of technology transfer

Involvement of Flow C in its transfer differs depend on the technology.

Research Purpose

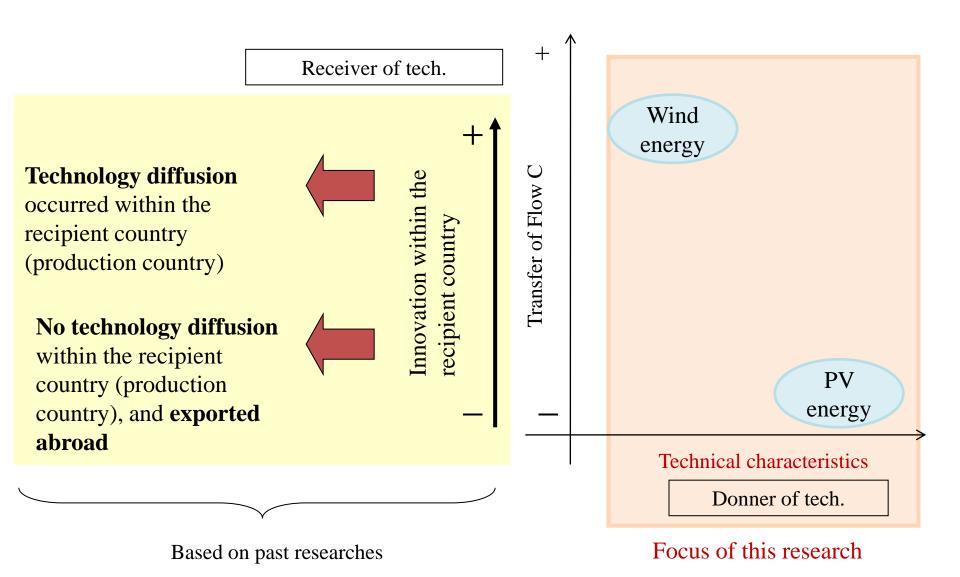
Identify what kind of technology transfer should be supported to effectively reduce green house gas emission in the developing countries, by quantitative analysis of different technologies.

(1) Transfer that effectively reduce green house gas emission \Rightarrow <u>Transfer involving Flow C</u> (Entails transfer of knowledge behind the technology)

(2) Comparison of Solar Energy and Wind Energy Generation technologies

③Quantitative analysis: Patent categorization and data analysis

Research design



Research scope

This research will compare the technical characteristics of Photovoltaic energy (PV energy) and wind power technologies from patent application data

Hypothesis:

- 1. Compared to wind power technology, PV companies involves in R&D engaged in several component technologies.
- 2. Compared to wind power technology, each component technology of PV technology is influenced by several technological fields.
- 3. Compared to wind power technology, each component technology of PV technology is researched by technological cooperation, involving multiple actors.

Assessment Steps

I. Identify Patent-based Wind power and PV technologies



WIPO "Patent-based Technology Analysis Report-Alternative Energy"

Japan patent office "Patent application trends in 8 key fields"

II. Break down PV and wind power technologies into component technologies by choosing patent classification



Selected 'crystallized Si solar panel' & 'horizontal axis propeller type wind turbine'

III. Construction of patent data



Database used for Patent search: JP-net Research period: 2005-2009, Search criteria: I. Primary FI II. Keywords in patent application

IV. Data analysis for each hypothesis

FI classifications used for this study (Crystallized Si solar panel)

	31/04H
	Electrodes and substrates for single and polycrystal photoelectric power devices
	31/04L
	Joint construction for single and polycrystal photoelectric power devices(such as Schottky and MIS)
	31/04C
	Integrated single and polycrystal photoelectric power devices(module classified here)
H01L31/04	31/04Y
adapted as	Laminated single and polycrystal phtoelectric power devices (tandem types classified here)
conversion	31/04X
devices	Manufacturing methods for single and polycrystaline films(Si, Ge)
	31/04F
	Antiglare films, obverse surface protection films, and reverse surface reflective films
	31/04G
	Lenses, reflectors, and filters
	31/04K
	Solar battery power circuits and testing devices

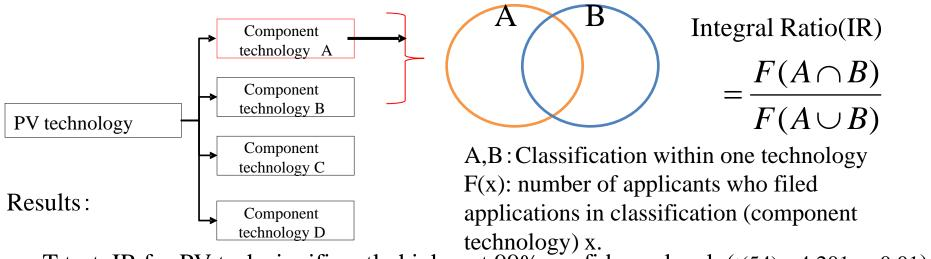
FI classifications used for this study (Horizontal axis propeller type wind turbines)

	1/02 Wind motors with rotation axis substantially in wind direction: having a plurality of rotors
	1/04B having stationary wind-guiding means: air channel member in the horizontal direction 1/06A Rotors:Propeller type windmill
F03D Wind motors	7/04E Regulation, i.e. controlling automatically: variable pitch control 7/04K Regulation, i.e. controlling automatically: Azimuth control
	9/00 B Adaptations of wind mortors for special use; Combination of wind motors with apparatus driven thereby: Conversion of the wind force energy into another energy without the power
	11/00A Details, component parts, or accessories not provided for in, or of interest apart from, the preceding groups: related to the vane
	11/02 Transmission of power, e.g. using hollo exhausting blades

Hypothesis 1:

Compared to wind power technology, PV companies involves in R&D engaged in several component technologies.

Hypothesis 1: Component technology relationships and Examination of applicant duplication



• T-test: IR for PV tech significantly higher at 99% confidence level. (t(54)=-4.201 p<0.01)

For PV technology, one company is engaged in R&D of multiple component technologies. (IR is small)

Each company has the environment to adjust those components considering the mutual impact of another and achieve optimum performance

Implies the integrality among component technologies, and difficult to transfer flow C.

Hypothesis 1: Component technology relationships and Examination of applicant duplication

	31/04H	31/04L	31/04C	31/04Y	31/04X	31/04F	31/04G	31/04K
31/04H	—	0.135	0.156	0.055	0.096	0.168	0.088	0.143
31/04L		_	0.154	0.128	0.167	0.086	0.172	0.131
31/04C			_	0.082	0.150	0.134	0.110	0.161
31/04Y				—	0.068	0.040	0.054	0.062
31/04X					_	0.102	0.107	0.113
31/04F						_	0.081	0.131
31/04G							_	0.074
31/04K								_

IR for PV technology (2005-2009)

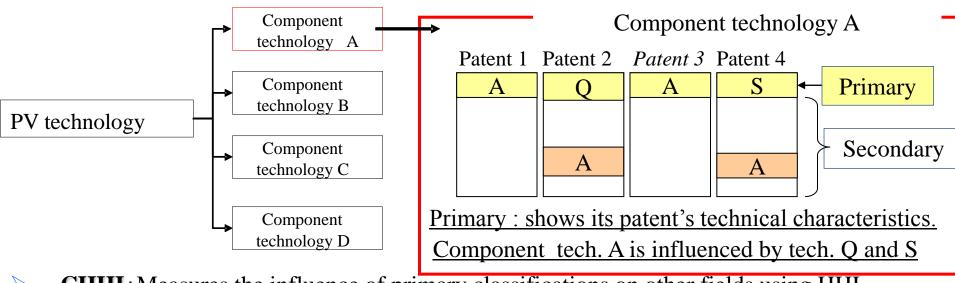
IR for Wind Power Technology (2005-2009)

	1/02	1/04B	1/06A	7/04E	7/04K	9/00 B	11/00A	11/02
1/02	-	0	0	0.038	0.045	0	0.028	0
1/04B		_	0	0.032	0.077	0	0.053	0
1/06A]		_ (0.182	0.053	0.087	0.044	0.028
7/04E]			_	0.217	0.067	0.113	0.098
7/04K					-	0.077	0.103	0.079
9/00 B						_	0.082	0.047
11/00A							_	0.108
11/02								_

IR values match the actual relationships of component technologies.

Hypothesis 2: Compared to wind power technology, each component technology of PV technology is influenced by several technological fields.

Hypothesis 2: Degree of influence from technological fields

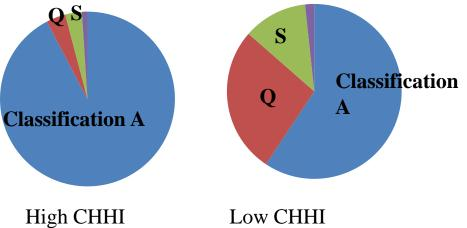


CHHI: Measures the influence of primary classifications on other fields using HHI

Example : CHHI of component technology A (n) where amount of primary A==x, Q=y, and S=z = Σ (Amount of each primary classification's filed application)2 =((x/n)^2 + (y/n)^2 + (z/n)^2 + \cdots)

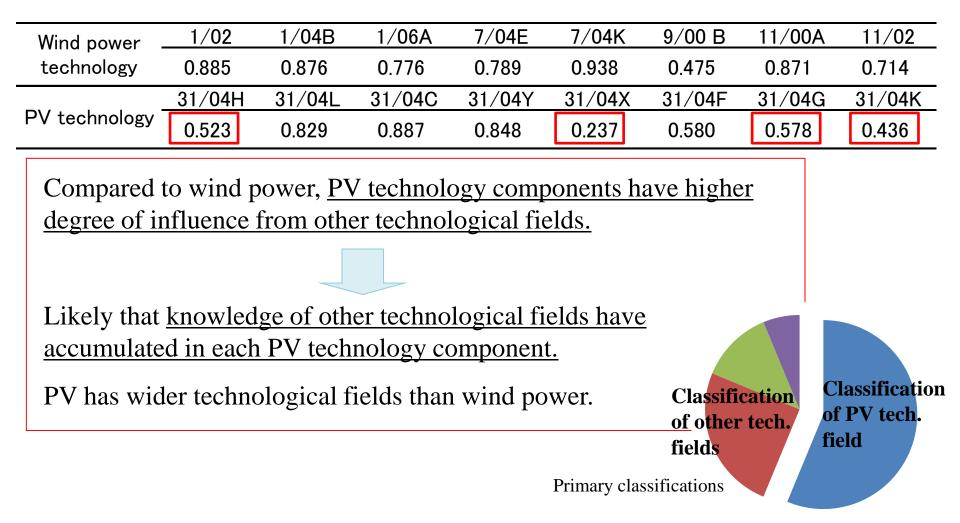
HHI:

HHI measures the oligopoly of product market. Calculated by total sum of the square value of each company's share in the market.



Hypothesis 2: Degree of influence from technological fields

T test results t(14)=-1.843 p<0.1 PV power values were significantly lower.



Hypothesis 3:

Compared to wind power technology, each component technology of PV technology is researched by technological cooperation, involving multiple actors.

Hypothesis 3: Degree of joint research

Ratio of co-applicant applications for each component technology

Wind power technology	1/02	1/04B	1/06A	7/04E	7/04K	9/00 B	11/00A	11/02
	0%	3.0%	0%	3.1%	0%	4.3%	5.1%	4.1%
PV technology	31/04H	31/04L	31/04C	31/04Y	31/04X	31/04F	31/04G	31/04K
	9.2%	4.4%	6.3%	8.8%	10.3%	4.8%	3.8%	4.4%

➤Technologies related to <u>PV cell production has high ratio of joint research</u>. Possibly related to the influence by hypothesis 2.

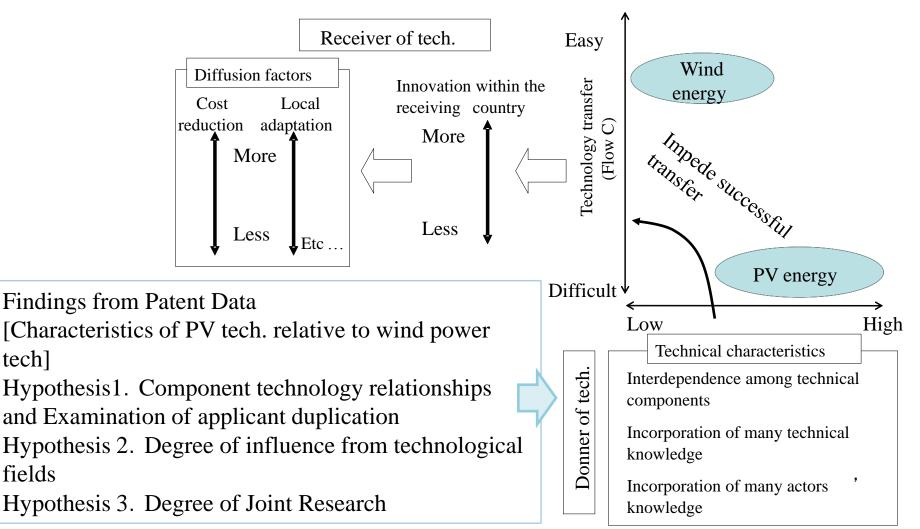
>PV has more co-applicant applications than wind power

Research of each component technology of PV technology is done by multiple actors

→Institutions likely to share internal resources to invent new technologies in joint research

=These characteristics are likely to be impeding factors for successful transfer

Summary



Support technologies that have less degrees of the three characteristics that impede successful transfer. This encourages innovation from the receivers' end and push diffusion of technology in the local market. In all, successful transfer that combat climate change.

Research Summary

[Conclusion]

- Hypothesis 1, 2, 3 were accepted. Identified three technological characteristics that impede technology transfer.
- Even within one product, technical characteristics are different in each component.
- By analyzing Patent data, showed that inter-technological /inter-component-technology comparisons were possible.

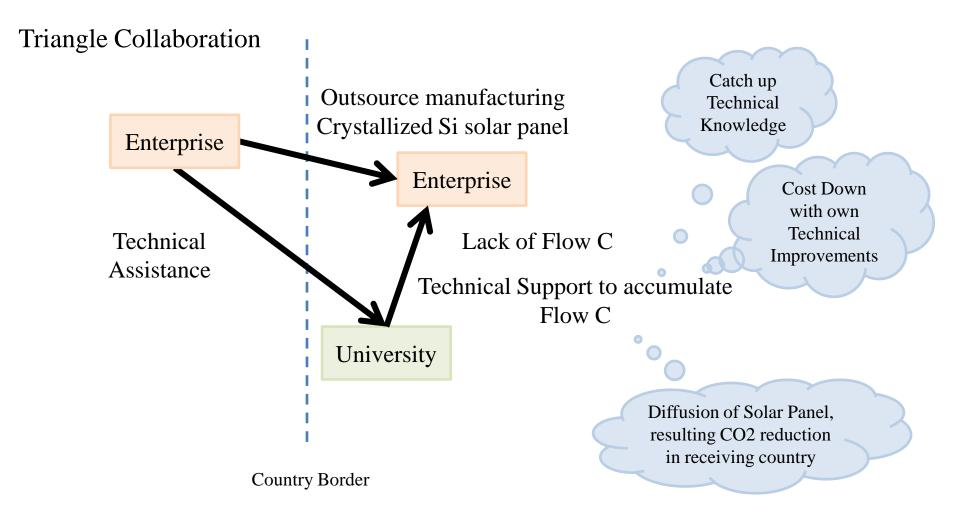
[Suggestion]

• Engage in cost-effective transfers by using the three transfer-obstacle characteristics as guides to determining what technology to transfer in order to mitigate climate change.

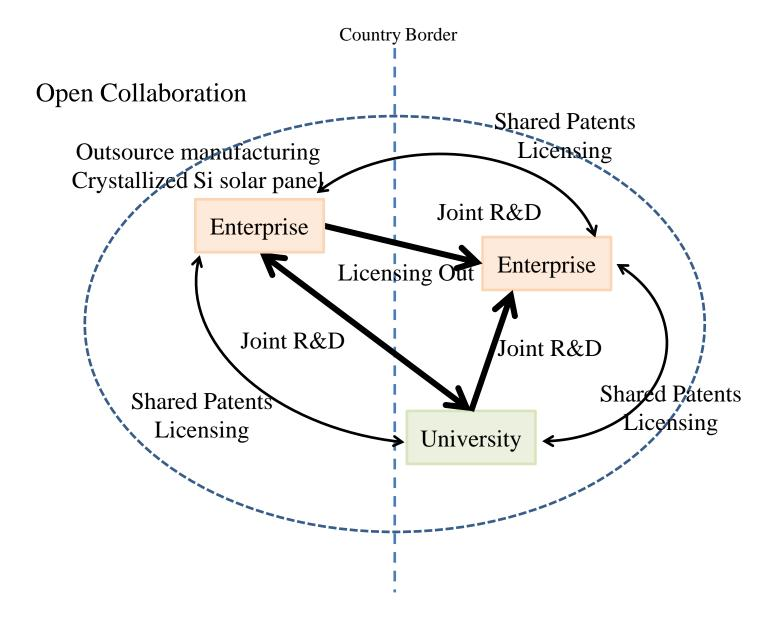
[Future Research]

- Investigate patents of developing countries to verify that innovation of wind power technology is more active than that of PV power.
- Assessment of other kinds of technologies
- Perspective of product life cycle
- Patent data analysis of other nations

One of the roles of Cross Border Collaboration between University and Industry



Challenge Cross Border Open Innovation



Topic 8; Summary

- 1. Started from "Wao! So Difficult! That's Impossible! Are you Serious?"
- 2. Understand the Difficulty for cross border collaboration.
- 3. Start from University-University Collaboration, involving Enterprise afterwards to establish Triangle Collaboration.
- 4. Define the Joint Research Theme. Specify the Research Theme/Technical Field
- 5. Analyze the Technical Characteristics through Patent Information.
- 6. Find out the way for cross border Collaboration by Patent Information Analysis.
- 7. Analyze the Technical Capability of both countries.
- 8. Grasp the Market Needs in the developing country side.
- 9. Select the proper partner in both countries.
- 10. Confirm the Shared Objectives together.
- 11. Grow the International Management Skills. Business Plan and Commercialization
- 12. Promote Patent Awareness.
- 13. Challenge an International Open Innovation.
- 14. Share and understand the Different Cultures.

Let's Overcome the Difficulty of Cross Border Collaboration ! Work together!

Thank you for listening.

Yoshitoshi Tanaka

The Graduate School of Innovation Management

Tokyo Institute of Technology

Tokyo, Japan