

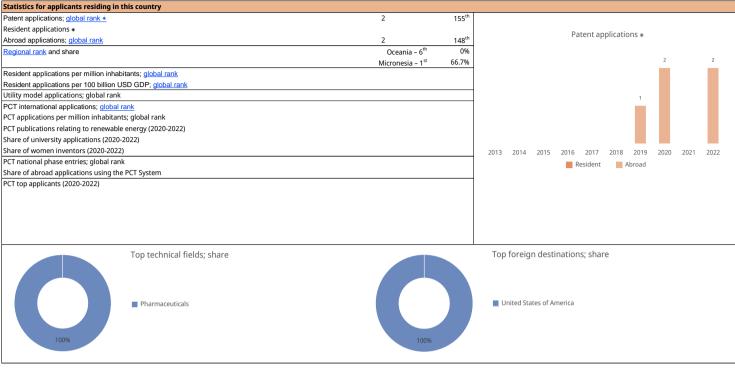
## Palau

Rankings are delineated on a scale of 0 to 100, designating first place as 100, last place as 0, and 50 indicating the midpoint.



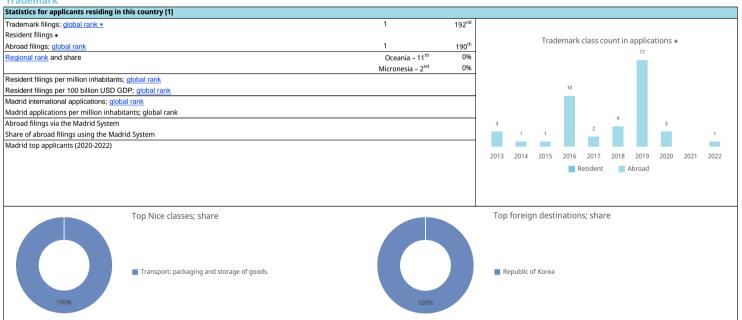
# ► WIPO IP Statistics Data Center






Statistics for the IP office			
Total applications; global rank *	Country of origin of non-resident applications; share		
Resident; share			
Non-resident; share			
Patent Grants			
Patents in force; global rank			
National IP office - applications per examiner			
National IP office - grant delay in months			

## Trademark





#### Industrial design

Statistics for applicants residing in this country [2]				
Designs in applications; global rank *				
Resident filings *				Design count in applications *
Abroad filings; global rank	0	<b>↓</b> 100%	146 <sup>th</sup>	
Regional rank and share				13
Resident filings per million inhabitants; global rank				
Resident filings per 100 billion USD GDP; global rank				
Hague international filings; global rank				
Abroad filings via the Hague System				
Share of abroad filings using the Hague System				
Hague top applicants (2020-2022)				
				2042 2044 2045 2045 2047 2040 2040 2020 2024 2022
				2013 2014 2015 2016 2017 2018 2019 2020 2021 2022
				Resident Abroad
Top Locarno classes; share				Top foreign destinations; share
'				
Statistics for the ID office [2]				

Statistics for the IP office [2]			
Total filings; global rank *	Country of origin of non-resident filings; share		
Resident; share			
Non-resident; share			
Number of Designs in Industrial Design Registrations			
Industrial designs in force; global rank			
National IP office - applications per examiner			
National IP office - registration delay in days			

#### **Geographical indications**

Geographical indications in force by product category	Geographical indications in force by legal means		

## Plant variety

That turicity				
Plant variety applications filed by applicants residing in this country	Plant variety in force			
Resident	National			
Abroad				
Regional				

#### Note

- (1) For trademarks, filings refer to the number of classes specified in applications.
- (2) For industrial designs, filings refer to number of designs contained in applications.
- (3) Statistics are produced regardless of whether the home office of the applicants supplied statistics or not. An asterisk symbol indicates that the home IP office did not supply statistics.
- (4) Statistics relating to "technical fields" are extracted from the Patstat database and are based on the publication date.
- (5) The indicator "resident applications per million population" is available for countries with a polulation greater than one million. The "indicator per GDP" is available for countries whose total GDP exceeds 10 billion US Dollar.
- (6) Shares of the top foreign destinations are based on absolute count of applications, that is, one application filed at a regional office is counted as one application niled at the European Union Intellectual Property Office or the Patent Office of the Cooperation Council for the Arab States of the Gulf is multiplied by the corresponding number of member states. One application filed at the European Patent Office or the African Regional Intellectual Property Organization is counted as one application abroad if the applicant does not reside in a respective member state, or as one resident application and one application abroad if the applicant resides in a respective member state.
- (8) Percentage with a plus or minus symbol indicates the percentage change from the previous year.
- (9) Both national and regional data are used to establish the list of countries relating to non-resident filings.

Source: WIPO statistics database; last updated: 12/2023